

### PHOTOGRAPHS OF THE TEST CONFIGURATION

For WLAN & Zigbee & BT (Dipole & Chip Antenna)

Conducted Emission Test (Adapter Mode)





Reference No.: 181115C24 Page No. 1 / 10



## Conducted Emission Test (PoE Mode)






Reference No.: 181115C24 Page No. 2 / 10



Radiated Emission Test (Above 1GHz)







Reference No.: 181115C24 Page No. 3 / 10



Radiated Emission Test (Below 1GHz) (Adapter Mode)







Reference No.: 181115C24 Page No. 4 / 10



Radiated Emission Test (Below 1GHz) (PoE Mode)





Reference No.: 181115C24 Page No. 5 / 10



For BT (PIFA Antenna)

## Conducted Emission Test (Adapter Mode)





Reference No.: 181115C24 Page No. 6 / 10



## Conducted Emission Test (PoE Mode)






Reference No.: 181115C24 Page No. 7 / 10



Radiated Emission Test (Above 1GHz)






Reference No.: 181115C24 Page No. 8 / 10



# Radiated Emission Test (Below 1GHz) (Adapter Mode)






Reference No.: 181115C24 Page No. 9 / 10



Radiated Emission Test (Below 1GHz) (PoE Mode)





Reference No.: 181115C24 Page No. 10 / 10