US Tech Test Report: FCC ID: IC: Test Report Number:

Issue date:
Customer:
Model:

FCC Part 15/IC RSS Certification 2ARTD-HMG1 24568-HMG1 18-0419 February 18, 2019 Wren Associates HMG1

Test Configuration Photographs




Figure 1. Radiated Emissions Test Configuration (Front)




Figure 2. Radiated Emissions Test Configuration (Below 30MHz)




Figure 3. Radiated Emissions Test Configuration (30-200 MHz)







Figure 5. Radiated Emissions Test Configuration (1 GHz to 6 GHz)

Model:






Figure 7. Power Line Conducted Emissions Test Configuration