


FCC ID:2ARPAJW-MRD-6001

Test Setup Photos


1. Conducted emission main's port front view



2. Conducted emission main's port side view









3. Radiated emission (9KHz-30MHz)

4. Radiated emission (30MHz-1GHz)







5. Radiated emission (above 1GHz)

6. RF measurement setup



(5G)