深圳创讯实业有限公司 样品承认书

客户名称: 东莞市天翼通讯电子有限公司

物料名称: 天线

40/00500080

物料规格: RFECA3216060A19C3C

品牌: WALSIN

版本: V001

确认日期: 2021-11-02

备案号:

客户承认: 高쪴领,4

深圳市创讯实业有限公司

核准:

Shenzhen Transcendence Industry Co Lto



Address: 24/F., No.1, Song Chi Road, Taipei, Taiwan

APPROVAL SHEET

MULTILAYER CERAMIC ANTENNA

RFECA Series – RoHS Compliance

Halogens Free Product

2.4 GHz ISM Band Working Frequency

P/N: RFECA3216060A19C3C

*Contents in this sheet are subject to change without prior notice.



FEATURES


- 1. Surface Mounted Devices with a small dimension of 3.2 X 1.6 X 0.6 mm³ meet future miniaturization trend.
- 2. LTCC process.
- 3. High stability in Temperature / Humidity Change.
- 4. Superb performance to place on the middle of PCB edge and excellent peak/ average gain observed by field test application.

No. of Lot of Lo

APPLICATIONS

- 1. ISM Band 2.4GHz applications.
- 2. Bluetooth ..

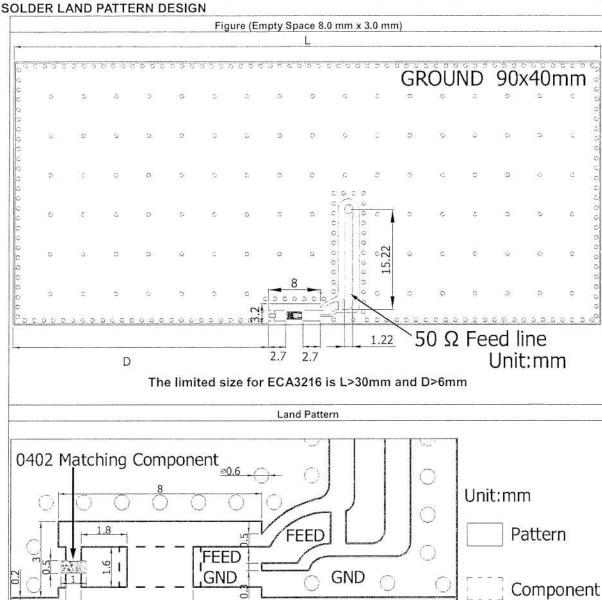
CONSTRUCTION



PIN	Connection
1	Feeding
2	Soldering terminal

DIMENSIONS

Figure	Symbol	Dimension (mm)	
$W = T = 1.6 \pm 0.2 \text{ mm} 0.6 \pm 0.1 \text{ mm}$	L	3.10 ± 0.20	
	W	1.60 ± 0.20	
. 3.1 ±0.2 mm A = 0.25±0.2 mm	т	0.60 ± 0.10	
	A	0.25 ± 0.20	



TYPE 1 ELECTRONIC CHARACTERISTICS

0.6

0

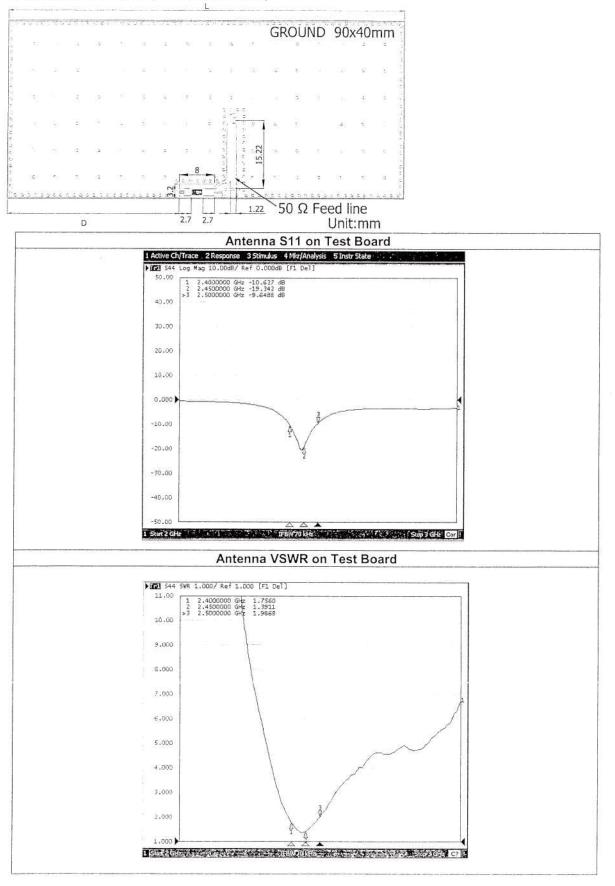
Item	Specification	
Working Frequency Range	2.4GHz~2.4835GHz (Note-1)	
Gain	2 dBi (Typical)	
VSWR	2.1 max.	
Polarization	Linear	
Azimuth Bandwidth	Omni-directional	
Impedance	50Ω	

*Note 1. Central Frequency should be defined after customers' application approval.

Approval sheet




Antenna on Test Board (Thickness 0.8mm)





RADIATION PATTERN

Radiation Pattern and Gain were dependent on measurement board design. The specification of RFECA3216060A19C3C antenna was measured based on the PCB size and installation position as shown in the below figure Test Board.





RELIABILITY TEST

Mechanical performance

Test item	Test condition / Test method	Specification
Solderability JIS C 0050-4.6 JESD22-B102D	*Solder bath temperature : 235 ± 5°C *Immersion time : 2 ± 0.5 sec *Solder : Sn3Ag0.5Cu for lead-free	At least 95% of a surface of each terminal electrode must be covered by fresh solder.
Leaching (Resistance to dissolution of metallization) IEC 60068-2-58	*Solder bath temperature : 260 ± 5°C *Leaching immersion time : 30 ± 0.5 sec *Solder : SN63A	Loss of metallization on the edges of each electrode shall not exceed 25%.
Resistance to soldering heat JIS C 0050-5.4	 *Preheating temperature : 120~150°C, 1 minute. *Solder temperature : 270±5°C *Immersion time : 10±1 sec *Solder : Sn3Ag0.5Cu for lead-free Measurement to be made after keeping at room temperature for 24±2 hrs 	No mechanical damage. Samples shall satisfy electrical specification after test. Loss of metallization on the edges of each electrode shall not exceed 25%.
Drop Test JIS C 0044	*Height : 75 cm *Test Surface : Rigid surface of concrete or steel. *Times : 6 surfaces for each units : 2 times for each side.	after test.
Adhesive Strength of Termination JIS C 0051- 7.4.3	*Pressurizing force : 5N(≦0603) ; 10N(>0603) *Test time : 10±1 sec	No remarkable damage or removal of the termination.
Bending test JIS C 0051- 7.4.1	The middle part of substrate shall be pressurized by means of the pressurizing rod at a rate of about 1 mm/s per second until the deflection becomes 1mm/s and then pressure shall be maintained for 5±1 sec. Measurement to be made after keeping at room temperature for 24±2 hours	No mechanical damage. Samples shall satisfy electrical specification after test.

Approval sheet



Temperature cycle JIS C 0025	 30±3 minutes at -40°C±3°C, 10~15 minutes at room temperature, 30±3 minutes at +85°C±3°C, 10~15 minutes at room temperature, Total 100 continuous cycles Measurement to be made after keeping at room temperature for 24±2 hrs 	No mechanical damage. Samples shall satisfy electrical specification after test.		
Vibration *Frequency : 10Hz~55Hz~10Hz(1min) JIS C 0040 *Total amplitude : 1.5mm *Test times : 6hrs.(Two hrs each in three mutually perpendicular directions)		No mechanical damage. Samples shall satisfy electrical specification after test.		
High temperature *Temperature : 85°C±2°C JIS C 0021 *Test duration : 1000+24/-0 hours Measurement to be made after keeping at room temperature for 24±2 hrs		No mechanical damage. Samples shall satisfy electrical specification after test.		
Humidity *Humidity : 90% to 95% R.H. (steady conditions) *Temperature : 40±2°C JIS C 0022 *Time : 1000+24/-0 hrs. Measurement to be made after keeping at room temperature for 2 hrs % 500hrs measuring the first data ther 1000brs data		No mechanical damage. Samples shall satisfy electrical specification after test.		
Low temperature JIS C 0020	*Temperature : -40°C±2°C *Test duration : 1000+24/-0 hours Measurement to be made after keeping at room temperature for 24±2 hrs	No mechanical damage. Samples shall satisfy electrical specification after test.		

SOLDERING CONDITION

Typical examples of soldering processes that provide reliable joints without any damage are given in Fig 2

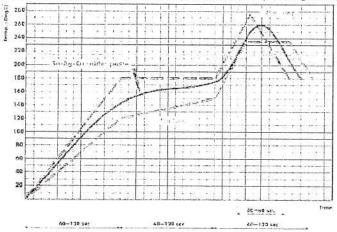
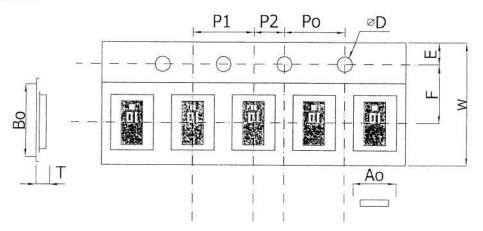


Fig 2. Infrared soldering profile

ORDERING CODE

RF	ECA	321606	0	A	19C3C
Walsin	Product code	Dimension code	Unit of dimension	Application	Specification
RF device	ANT : Antenna	Per 2 digits of	0 :0.1 mm	A : 2.4GHz ISM	Design Code
		Length, Width,	1 : 1.0 mm	Band	
		Thickness :			
		e.g. :			
		321606 =			
		Length 32,			
		Width 16,			
		Thickness 06			

Minimum Ordering Quantity: 2000 pcs per reel. **PACKAGING**

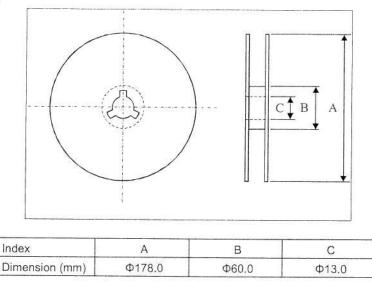


Plastic Tape specifications (unit :mm)

Index	Ao	Во	ΦD	T	W
Dimension (mm)	1.85 ± 0.10	3.45 ± 0.10	1.55 ± 0.05	0.75 ± 0.10	8.20 ± 0.30
Index	E	F	Po	P1	P2
Dimension (mm)	1.75 ± 0.10	3.50 ± 0.05	4.00 ± 0.10	4.00 ± 0.10	2.00 ± 0.10



Reel dimensions



Taping Quantity:2000 pieces per 7" reel

CAUTION OF HANDLING

Limitation of Applications

Please contact us before using our products for the applications listed below which require especially high reliability for the prevention of defects, which might directly cause damage to the third party's life, body or property.

- (1) Aircraft equipment
- (2) Aerospace equipment
- (3) Undersea equipment
- (4) Medical equipment
- (5) Disaster prevention / crime prevention equipment
- (6) Traffic signal equipment
- (7) Transportation equipment (vehicles, trains, ships, etc.)
- (8) Applications of similar complexity and /or reliability requirements to the applications listed in the above.

Storage condition

- (1) Products should be used in 6 months from the day of WALSIN outgoing inspection, which can be confirmed.
- (2) Storage environment condition.
 - Products should be storage in the warehouse on the following conditions.
 - Temperature : -10 to +40℃
 - Humidity : 30 to 70% relative humidity
 - Don't keep products in corrosive gases such as sulfur. Chlorine gas or acid or it may cause oxidization of electrode, resulting in poor solderability.
 - Products should be storage on the palette for the prevention of the influence from humidity, dust and son on.
 - Products should be storage in the warehouse without heat shock, vibration, direct sunlight and so on.
 - Products should be storage under the airtight packaged condition.