

Appendix IV EUT Internal Photographs

Photo 8 Internal of EUT



Photo 9 Appearance of PCB



1 2 3 4 5 6 7 8 9 10 11 12 13 14 15 16 17 18 19 20 21 22 23 24 25 26 27 28 29 30 31 32 33 34 35 36 37 38 39 40 41




Report No.: TB-FCC163415 Page: 8 of 14

Photo 10 Appearance of PCB



Photo 11 Appearance of PCB





Report No.: TB-FCC163415 Page: 9 of 14

Photo 11 Appearance of PCB




Photo 12 Appearance of PCB






Photo 13 Appearance of PCB




Photo 14 Appearance of PCB





Report No.: TB-FCC163415 Page: 11 of 14

Photo 15 Appearance of PCB




Photo 16 Appearance of PCB





Report No.: TB-FCC163415 Page: 12 of 14

Photo 17 Appearance of PCB

