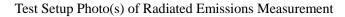
Test Setup Photos of the EUT






Fig. 1




Fig. 2

Test Setup Photo of Line Conducted Emissions Measurement



AC Conducted Emission of charge from power adapter mode



AC Conducted Emission of charge from PC mode