

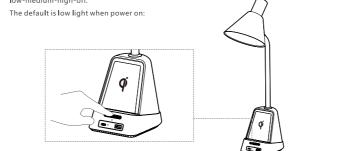


- · Please use the original power supply, do not use the cable extension or splitter,
- otherwise the product may work abnormal. Do not use an adapter which isn't match with output 24V.
- If the lights flickered or noisy, please timely check the power supply
- Do not connect the adapter metal point with other metals, or permanent damage to
- your product or other dangerous may resultor.
- The original adapter is for this product only, and do not support for other use.

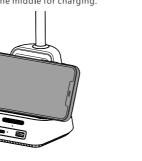
2.Lighting control

Table lamp brightness adjustment Light

brightness adjustment: Touch the switch to adjust the brightness of the night light, asequence: low-medium-high-off.




Wireless charging function Place the electronic products that support **ợ** wireless charging function in the middle for charging.



Notice: the light indicator is red when charging, and turn green when fully charged, if the red light is flashing, it means charging failure.

PD output:5V/9V/12V/15V/20V

Stand by: PPS/PD3.0/PD2.0/QC4+/QC4/QC3.0/QC2.0/AFC/FCP/SCP/PE2.0/PE1.1/SFCP protocol Stand by: QC4+/QC4/QC3.0/QC2.0/AFC/FCP/SCP/PE2.0/PE1.1/SFCP protocol



USB output:3.6V~20V



Changes or modifications not expressly approved by the party responsible for compliance could void the user's authority to operate the equipment.

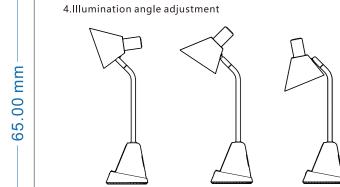
device, pursuant to Part 15 of the FCC Rules. These limits are designed to provide reasonable protection against harmful interference in a residential installation. This equipment generates uses and can radiate radio frequency energy and, if not installed and used in accordance with the instructions, may cause harmful interference to radio communications. However, there is no guarantee that interference will not occur in a particular installation. If this equipment does cause harmful interference to radio or television reception, which can be determined by turning the equipment off and on, the user is encouraged to try to correct the interference by one or more of the following measures: -- Reorient or relocate the receiving antenna.

-- Increase the separation between the equipment and receiver. -- Connect the equipment into an outlet on a circuit different from that to which the receiver is

This equipment has been tested and found to comply with the limits for a Class B digital

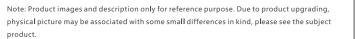
-- Consult the dealer or an experienced radio/TV technician for help

This device complies with part 15 of the FCC rules. Operation is subject to the following two conditions (1)this device may not cause harmful interference, and (2) this device must accept any interference received, including interference that may cause undesired operation. This equipment complies with FCC radiation exposure limits set forth for an uncontrolled environment. This equipment should be installed and operated with minimum distance 20cm between the radiator & your body.



DC Adaptor User Manual





Basic parameters

Product name:Wireless charging lamp Working temperature:-20-50℃ Rated voltage:24V/2A

Wireless power:5W

Rated power:48W

Color temperature range:4200±400K

Model number:W20

- Please wipe it by soft cotton fabric for surface cleaning, and do not use any corrosive solvents.
- The light source is irreplaceable. Please stop use when actually wear out
- If a failover occurs, please do not disassemble by yourself to avoid any damage on the product. You can contact the manufacture for maintenance.

Harmful matter content

Materia						
	铅 (Pb)	汞 (Hg)	镉 (Cd)	六价格 (Cr(VI))	多溴联苯 (PBB)	多溴二苯醚 (PBDE)
Metal	X	0	0	0	0	0
Plastic	0	0	0	0	0	0
Wire	0	0	0	0	0	0
PCBA board	0	0	0	0	0	0

hazardous substance

- The form is based on standard of SJ/T 11364: : The hazardous substance is under the limit of the standard
- of GB/T 26572 in all homogeneous material of the component. : The hazardous substance is in excess of the standard of GB/T 26572 in at least one homogeneous material of the compo

Product Warranty regulation

3. Wireless charging function

The warranty services of this product is strictly in accordance with Consumer Protection Law and The product quality law of China. If there is a performance fault listed in the "product performance fault table"

- after checking by after-sale service center, the service content is as follows:
- Within 7 days after receiving the product, it is free to enjoy the refund and exchange service.
- Within 8-15 days after receiving the product, it is free to enjoy replacement or maintenance service.
- Within 12 months after receiving the product, it is free to enjoy maintenance service.

Non-warranty regulation

- accident, altered or tear up labels/anti-fake label;
- Damage caused by force majeure;
- The human caused performance failure but listed in the product performance

- Unauthorized maintenance, misuse, collision, neglect, abuse, fluid intake,
- Exceed the warranty validity date;
- Troubles are not on the range of "product performance fault table"
 - fault table",including use of dimmer/non-rated voltage/non-specified environment.

Product performance fault table

model	Performance failure			
	1. the light doesn't work			
	2. lamp flickering			
W20	3. Unable to turn on the light			
VV 20	4. Slow wireless charging			
	5. shell is damaged due to			
	structural or material factors			

1. You're advised to keep the packing boxes for at least 30 days after receiving, since the packing boxes are used to ensure the safety of transportation; 2. This product is only sold in China mainland (excluding Hong Kong, Macao and Taiwan), so the warranty is for China mainland only(excluding Hong Kong, Macao and Taiwan.

Warranty card

customer name _____(Mr/Ms) Tel ____ Address serial -----Purchasing store ---Store address -----Invoice number -----

١	7	

joint function of the lamp.

Tip: Please do not over-adjust the movable joint part of the product to avoid damage to the