

# **Appendix IV EUT Internal Photographs**

Photo 11 Internal of EUT




Photo 12 Internal of EUT






## Photo 13 Internal of EUT



#### Photo 14 Appearance of PCB






#### 1cm2 OMOL C V

Photo 15 Appearance of PCB

Photo 16 Appearance of PCB





## Photo 17 Appearance of Battery




Photo 18 Internal of EUT






#### Photo 19 Appearance of PCB & Battery



Photo 20 Appearance of PCB & Battery





### Photo 21 Appearance of PCB





Photo 22 Appearance of PCB





9 0 5 5 4 3 7 1cm2 - JXR 403048 3.7V 600mAh 2.22Wh + 202309 C OWOL 9 2 E G V

Photo 23 Appearance of Battery