PROBE CALIBRATION CERTIFICATES

Calibration Laboratory of Schmid & Partner Engineering AG Zeughausstrasse 43, 8004 Zurich, Switzerland





S Schweizerischer Kalibrierdienst
C Service suisse d'étalonnage
Servizio svizzero di taratura
Swiss Calibration Service

Accreditation No.: SCS 0108

Accredited by the Swiss Accreditation Service (SAS)

The Swiss Accreditation Service is one of the signatories to the EA

Multilateral Agreement for the recognition of calibration certificates

Client

BACL-SZ (Auden)

Certificate No: ES3-3019_Aug18

CALIBRATION CERTIFICATE

Object ES3DV2 - SN:3019

Cathrotion procedure(s) QA CAL-01.v9, QA CAL-12.v9, QA CAL-23.v5, QA CAL-25.v6

Calibration procedure for dosimetric E-field probes

Calibration date: August 20, 2018

This calibration certificate documents the traceability to national standards, which realize the physical units of measurements (SI). The measurements and the uncertainties with confidence probability are given on the following pages and are part of the certificate.

All calibrations have been conducted in the closed laboratory facility: environment temperature (22 ± 3)°C and humidity < 70%.

Calibration Equipment used (M&TE critical for calibration)

Primary Standards	ID .	Cal Date (Certificate No.)	Scheduled Calibration
Power meter NRP	SN: 104778	04-Apr-18 (No. 217-02672/02673)	Apr-19
Power sensor NRP-Z91	SN: 103244	04-Apr-18 (No. 217-02672)	Apr-19
Power sensor NRP-Z91	SN: 103245	04-Apr-18 (No. 217-02673)	Apr-19
Reference 20 dB Attenuator	SN: S5277 (20x)	04-Apr-18 (No. 217-02682)	Apr-19
Reference Probe ES3DV2	SN: 3013	30-Dec-17 (No. ES3-3013_Dec17)	Dec-18
DAE4	SN: 660	21-Dec-17 (No. DAE4-660_Dec17)	Dec-18
Secondary Standards	ID .	Check Date (in house)	Scheduled Check
Power meter E44198	SN: GB41293874	06-Apr-16 (in house check Jun-18)	In house check; Jun-20
Power sensor E4412A	SN: MY41498087	05-Apr-16 (in house shock Jun-18)	In house check: Jun-20
Power sensor E4412A	SN: 000110210	06-Apr-16 (in house check Jun-18)	In house check: Jun-20
RF generator HP 8848C	SN: US3642U01700	04-Aug-99 (in house check Jun-18)	In house check: Jun-20
Network Analyzer E8358A	SN: US41080477	31-Mar-14 (in house check Oct-17)	In house check: Oct-18

Calibrated by:

Name
Function
Laboratory Technician

Approved by:

Katja Pokovic
Technical Manager

Issued: August 21, 2018

This calibration certificate shall not be reproduced except in full without written approval of the laboratory.

Certificate No: ES3-3019_Aug18

Page 1 of 39

Calibration Laboratory of Schmid & Partner Engineering AG Zeughausstrasse 43, 8004 Zurich, Switzerland





Schweizerischer Kalibrierdienst S Service suisse d'étalonnage C Servizio svizzero di taratura Swiss Calibration Service

Accreditation No.: SCS 0108

Accredited by the Swiss Accreditation Service (SAS)

The Swiss Accreditation Service is one of the signatories to the EA Multilateral Agreement for the recognition of calibration certificates

Glossary:

tissue simulating liquid NORMx,y,z sensitivity in free space sensitivity in TSL / NORMx,y,z. ConvF diode compression point DCP

crest factor (1/duty_cycle) of the RF signal CF modulation dependent linearization parameters A. B. C. D

o rotation around probe axis Polarization o

3 rotation around an axis that is in the plane normal to probe axis (at measurement center), Polanzation 9

i.e., 8 = 0 is normal to probe axis

information used in DASY system to align probe sensor X to the robot coordinate system Connector Angle

Calibration is Performed According to the Following Standards:

IEEE Std 1528-2013, "IEEE Recommended Practice for Determining the Peak Spatial-Averaged Specific Absorption Rate (SAR) in the Human Head from Wireless Communications Devices: Measurement

Techniques", June 2013
IEC 62209-1, ", "Measurement procedure for the assessment of Specific Absorption Rate (SAR) from hand-held and body-mounted devices used next to the ear (frequency range of 300 MHz to 6 GHz)". July 2016
IEC 62209-2, "Procedure to determine the Specific Absorption Rate (SAR) for March 2010.

used in close proximity to the human body (frequency range of 30 MHz to 6 GHz)", March 2010 KDB 865664, "SAR Measurement Requirements for 100 MHz to 6 GHz"

Methods Applied and Interpretation of Parameters:

NORMx,y,z: Assessed for E-field polarization 8 = 0 (f < 900 MHz in TEM-cell; f > 1800 MHz: R22 waveguide). NORMx,y,z are only intermediate values, i.e., the uncertainties of NORMx,y,z does not affect the E2-field uncertainty inside TSL (see below ConvF).

NORM(f)x,y,z = NORMx,y,z * frequency_response (see Frequency Response Chart). This linearization is implemented in DASY4 software versions later than 4.2. The uncertainty of the frequency response is included in the stated uncertainty of ConvF.

DCPx,y,z: DCP are numerical linearization parameters assessed based on the data of power sweep with CW signal (no uncertainty required). DCP does not depend on frequency nor media.

PAR: PAR is the Peak to Average Ratio that is not calibrated but determined based on the signal characteristics

Ax,y,z; Bx,y,z; Cx,y,z; Dx,y,z; VRx,y,z; A, B, C, D are numerical linearization parameters assessed based on the data of power sweep for specific modulation signal. The parameters do not depend on frequency nor media. VR is the maximum calibration range expressed in RMS voltage across the diode.

ConvF and Boundary Effect Parameters: Assessed in flat phantom using E-field (or Temperature Transfer Standard for f < 800 MHz) and inside waveguide using analytical field distributions based on power measurements for f > 800 MHz. The same setups are used for assessment of the parameters applied for boundary compensation (alpha, depth) of which typical uncertainty values are given. These parameters are used in DASY4 software to improve probe accuracy close to the boundary. The sensitivity in TSL corresponds to NORMx,y,z * ConvF whereby the uncertainty corresponds to that given for ConvF. A frequency dependent ConvF is used in DASY version 4.4 and higher which allows extending the validity from ± 50 MHz to ± 100 MHz.

Spherical isotropy (3D deviation from isotropy): in a field of low gradients realized using a flat phantom exposed by a patch antenna.

Sensor Offset: The sensor offset corresponds to the offset of virtual measurement center from the probe tip (on probe axis). No tolerance required.

Connector Angle: The angle is assessed using the information gained by determining the NORMx (no uncertainty required).

Probe ES3DV2

SN:3019

Manufactured: Calibrated: December 5, 2002 August 20, 2018

Calibrated for DASY/EASY Systems (Note: non-compatible with DASY2 system!)

Certificate No: ES3-3019_Aug18

Page 3 of 39

August 20, 2018 ES3DV2-SN:3019

DASY/EASY - Parameters of Probe: ES3DV2 - SN:3019

Rasic Calibration Parameters

Dasic Cambration I are	Sensor X	Sensor Y	Sensor Z	Unc (k=2)
Norm (µV/(V/m) ²) ^A	1.01	1.13	0.93	± 10.1 %
DCP (mV) ^B	104.8	103.8	106.3	

Modulation Calibration Parameters

UID	Communication System Name		A dB	B dB√μV	С	dB	WR mV	Unc (k=2)
0	CW	X	0.0	0.0	1.0	0.00	189.8	±3.0 %
-	7.1	Y	0.0	0.0	1.0		205.7	
		2	0.0	0.0	1.0		205.8	

Note: For details on UID parameters see Appendix.

Sensor Model Parameters

	C1 fF	C2 fF	a V∸¹	T1 ms.V-2	T2 ms.V ⁻¹	T3 ms	T4 V-2	T5	T6
X	27.76	200.6	35.82	18,61	0.506	5,10	0.000	0.276	1.005
Y	28,17	203.3	35.77	18.85	0.706	5.10	0.000	0.137	1.010
Z	26.29	187.2	34.88	16.18	0.325	5.10	1.142	0.072	1,007

The reported uncertainty of measurement is stated as the standard uncertainty of measurement multiplied by the coverage factor k=2, which for a normal distribution corresponds to a coverage probability of approximately 95%.

⁶ The uncertainties of Norm X,Y,Z do not affect the E²-field uncertainty inside TSL (see Pages 5 and 6).
⁹ Numerical ineanization parameter: uncertainty not required.
¹ Uncertainty is determined using the max, deviation from linear response applying rectangular distribution and is expressed for the square of the field value.

August 20, 2018 ES3DV2-SN:3019

DASY/EASY - Parameters of Probe: ES3DV2 - SN:3019

Calibration Parameter Determined in Head Tissue Simulating Media

	f (MHz) ^c	Relative Permittivity ^f	Conductivity (S/m) ^f	ConvF X	ConvF Y	ConvF Z	Alpha ⁰	Depth o (mm)	Unc (k=2)
	150	52.3	0.76	7.67	7.67	7.67	0.05	1.50	± 13.3 %
ı	450	43.5	0.87	7.18	7.18	7.18	0.15	1.60	± 13.3 %

^c Frequency validity above 300 MHz of ± 100 MHz only applies for DASY v4.4 and higher (see Page 2), else it is restricted to ± 50 MHz. The uncertainty is the RSS of the CorwF uncertainty at calibration frequency and the uncertainty for the indicated frequency band. Frequency validity below 300 MHz is ± 10, 25, 40, 50 and 70 MHz for CorwF assessments at 30, 64, 128, 150 and 220 MHz respectively. Above 5 GHz frequency validity can be extended to ± 110 MHz.

*At frequencies below 3 GHz, the validity of tissue parameters (ε and σ) can be released to ± 10% if liquid compensation formula is applied to measured SAR values. At frequencies above 3 GHz, the validity of tissue parameters (ε and σ) is restricted to ± 5%. The uncertainty is the RSS of the CorwF uncertainty for indicated target tissue parameters.

*AlphaDepth are detormined during calibration. SPEAC warrants that the remaining deviation due to the boundary effect after compensation is always lass than ± 1% for frequencies below 3 GHz and below ± 2% for frequencies between 3-6 GHz at any distance larger than half the probe tip diameter from the boundary.

August 20, 2018 ES3DV2- SN:3019

DASY/EASY - Parameters of Probe: ES3DV2 - SN:3019

Calibration Parameter Determined in Body Tissue Simulating Media

f (MHz) ^C	Relative Permittivity ^F	Conductivity (S/m) ^F	ConvF X	ConvF Y	ConvF Z	Alpha ^G	Depth ^d (mm)	Unc (k=2)
150	61.9	0.80	7.30	7.30	7.30	0.07	1,50	± 13.3 %
450	56.7	0.94	7.10	7.10	7.10	0.10	1.50	± 13.3 %

Frequency validity above 300 MHz of ± 100 MHz only applies for DASY v4.4 and higher (see Page 2), else it is restricted to ± 50 MHz. The uncertainty is the RSS of the ConvF uncertainty at calibration frequency and the uncertainty for the indicated frequency band. Frequency validity below 300 MHz is ± 10, 25, 40, 50 and 70 MHz for ConvF assessments at 30, 64, 128, 150 and 220 MHz respectively. Above 5 GHz frequency validity can be extended to ± 110 MHz.

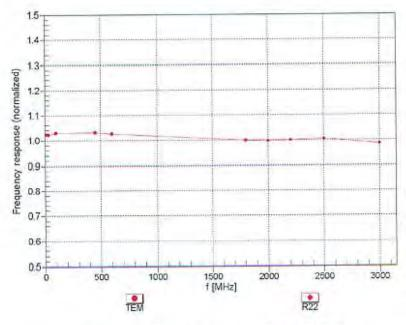
*All frequencies below 3 GHz, the validity of tissue parameters (c and o) can be relaxed to ± 10% if figuid compensation formula is applied to measured SAR values. At frequencies above 3 GHz, the validity of tissue parameters (c and o) is restricted to ± 5%. The uncertainty is the RSS of the ConvF uncertainty for indicated target lissue parameters.

*Alpha/Depth are determined during calibration. SPEAG warrants that the remaining deviation due to the boundary effect after compensation is always less than ± 1% for frequencies below 3 GHz and below ± 2% for frequencies between 3-6 GHz at any distance larger than half the probe tip diameter from the boundary.

Page 6 of 39

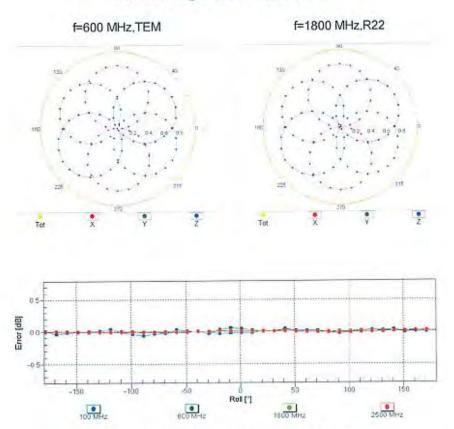
Certificate No: ES3-3019_Aug18

Frequency Response of E-Field (TEM-Cell:ifi110 EXX, Waveguide: R22)



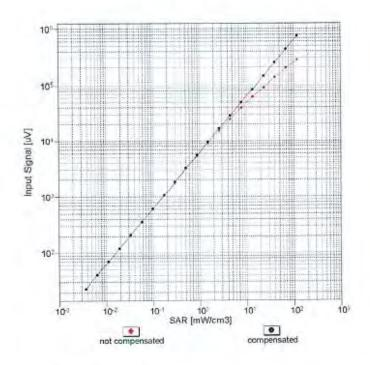
Uncertainty of Frequency Response of E-field: ± 6.3% (k=2)

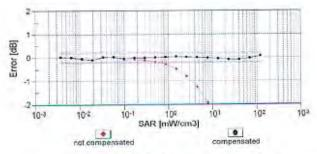
Receiving Pattern (ϕ), $\vartheta = 0^{\circ}$



Uncertainty of Axial Isotropy Assessment: ± 0.5% (k=2)

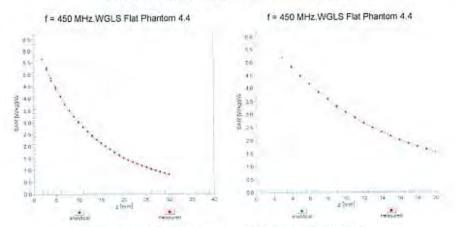
Dynamic Range f(SAR_{head}) (TEM cell , f_{eval}= 1900 MHz)



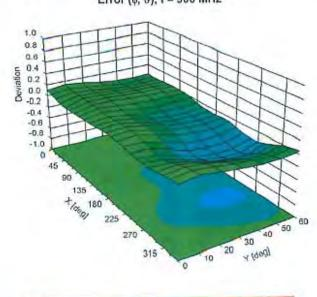


Uncertainty of Linearity Assessment: ± 0.6% (k=2)

Conversion Factor Assessment



Deviation from Isotropy in Liquid Error (φ, θ), f = 900 MHz



-1.0 -0.8 -0.6 -0.4 -0.2 0.0 0.2 0.4 0.8 0.8 1.0 Uncertainty of Spherical Isotropy Assessment: ± 2.6% (k=2)

DASY/EASY - Parameters of Probe: ES3DV2 - SN:3019

Other Probe Parameters

Sensor Arrangement	Triangular
Connector Angle (*)	-18.7
Mechanical Surface Detection Mode	enabled
Optical Surface Detection Mode	disabled
Probe Overall Length	337 mm
Probe Body Diameter	10 mm
Tip Length	10 mm
Tip Diameter	4 mm
Probe Tip to Sensor X Calibration Point	2 mm
Probe Tip to Sensor Y Calibration Point	2 mm
Probe Tip to Sensor Z Calibration Point	2 mm
Recommended Measurement Distance from Surface	3 mm

ES3DV2- SN:3019

Annondisci	Affect of the file of	Callbandlan	Parameters

UID	ix: Modulation Calibration Para Communication System Name		A dB	B dB√μV	C	D dB	VR mV	Max Unc [©] (k=2)
0	CW	X	0.00	0.00	1.00	0.00	189.8	± 3.0 %
		Y	0.00	0.00	1.00	0.00	205.7	E 0.00 00
-7		Z	0.00	0.00	1.00		205.8	
10010- GAA	SAR Validation (Square, 100ms, 10ms)	X	3.29	69.40	11.94	10.00	25.0	± 9.6 %
		Y	6.86	78.15	16.03		25.0	
	The state of the s	Z	3.55	70.52	12.29		25.0	
10011- CAB	UMTS-FDD (WCDMA)	×	0.88	67.55	14.41	0.00	150.0	±9.6 %
		Y	1.00	69.15	15.56		150.0	
		Z	0.82	66.15	13.59		150.D	
10012- CAB	IEEE 802.11b WIFI 2.4 GHz (DSSS, 1 Mbps)	×	1.15	64.93	15.50	0.41	150.0	±9.6 %
	The York Control of the Yo	Y	1.20	65.35	15.90		150.0	
		2	1.13	64.32	14.98		150.0	
10013- CAB	IEEE 802.11g WiFi 2.4 GHz (DSSS- OFDM, 6 Mbps)	X	4.63	67.61	17.39	1.46	150.0	±9.6 %
		Y	4.69	67.72	17.52		150.0	
		Z	4.58	67.52	17.24		150.0	
10021- DAC	GSM-FDD (TDMA, GMSK)	X	100.00	114.64	27.74	9.39	50,0	± 9.6 %
		Y	100.00	117.82	29.54		50.0	
7		Z	100.00	114.90	27.69	1000	50.0	
10023- DAC	GPRS-FDD (TDMA, GMSK, TN 0)	×	100.00	113.96	27.45	9.57	50.0	± 9.6 %
		Y	100.00	117.23	29.30		50.0	
-		2	100.00	114,00	27,30		50.0	
10024- DAC	GPRS-FDD (TDMA, GMSK, TN 0-1)	X	100.00	112,40	25.80	6,56	60.0	± 9.6 %
		Y	100.00	116.08	27.75		60.0	
		Z	100.00	113.76	26.24		60.0	
10025- DAC	EDGE-FDD (TDMA, 8PSK, TN 0)	X	9.98	97.93	39.31	12.57	50.0	± 9.6 %
		Y	32.24	137.81	54.11		50,0	
		Z	7,11	87.72	35.09		50.0	
10026- DAC	EDGE-FDD (TDMA, 8PSK, TN 0-1)	X	14.40	104.70	37.60	9.56	60.0	± 9.6 %
		Y	21.43	115.81	41.75		60.0	
		Z	10.88	98.23	35.49		60.0	-
10027- DAC	GPRS-FDD (TDMA, GMSK, TN 0-1-2)	X	100.00	112.28	25.05	4.80	80.0	±9.6 %
		Y	100.00	116.70	27.28		80.0	
10100		Z	100.00	114.64	25.92		80.0	
10028- DAC	GPRS-FDD (TDMA, GMSK, TN 0-1-2-3)	×	100.00	112.94	24.67	3.55	100.0	±9.6 %
		Y	100,00	118.58	27.39		100.0	
40000	PROGRESS WEST AND	Z	100.00	116.41	26.01	-	100.0	-
10029- DAC	EDGE-FDD (TDMA, 8PSK, TN 0-1-2)	X	8.11	90.12	31.09	7.80	80.0	± 9.6 %
		Y	9.67	94.63	33.13		80.0	
		2	6.66	85.92	29,56	-	80.0	
10030- CAA	IEEE 802.15.1 Bluetooth (GFSK, DH1)	X	100.00	109.77	24,16	5.30	70.0	±9.6%
		Y	100.00	113.94	26.30		70.0	
(ala)		Z	100.00	111.16	24.61	1000	70.0	-
10031- CAA	IEEE 802.15.1 Bluetooth (GFSK, DH3)	X	100.00	105.00	19.97	1.88	100.0	± 9.6 %
		Y	100.00	115.59	24.65		100.0	
		Z	100.00	108.86	21,47		100.0	

10032- CAA	IEEE 802:15.1 Bluetooth (GFSK, DH5)	X	100.00	100.25	17.19	1.17	100.0	±9.6%
urus		Y	100.00	119.00	25.00		100.0	
		Z	100.00	106.97	19.82		100.0	
10033- CAA	IEEE 802.15.1 Bluetooth (PI/4-DQPSK, DH1)	X	100.00	117.31	28.80	5.30	70.0	± 9.6 %
		Y	100.00	119.34	29.96		70.0	
		Z	100.00	117.71	28.83		70.0	
10034- CAA	IEEE 802.15.1 Bluetooth (PI/4-DQPSK, DH3)	×	3.39	74.56	14.02	1.88	100.0	± 9.6 %
2101	41.107	Y	7.50	83.72	17.60		100.0	
		Z	2.76	72.78	13.27		100.0	
10035- CAA	IEEE 802.15.1 Bluetooth (PI/4-DQPSK, DH5)	X	1.52	67,61	10.81	1.17	100.0	±9.6 %
		Y	2.55	73.11	13.53		100.0	
		Z	1.33	66.63	10.29		100.0	
10036- CAA	IEEE 802,15.1 Bluetooth (8-DPSK, DH1)	X	100.00	117.74	29.00	5.30	70.0	± 9.6 %
GI-01		Y	100.00	119.74	30.14		70.0	
		Z	100.00	118.21	29.05		70.0	
10037-	IEEE 802.15,1 Bluetooth (8-DPSK, DH3)	X	2.81	72.76	13.37	1.88	100.0	±9.6.%
CAA	IEEE 802.15,1 Bibelboth (6-DP-SN, D)13)	Y	5.49	80.47	16.60	1,00	100.0	40,000
		Z	2.33	71.15	12.66		100.0	
10000	WEEE BOOK AS & Division In DODRY DUS	X	1.57	68.12	11.15	1.17	100.0	± 9.6 %
10038- CAA	IEEE 802.15.1 Bluetooth (8-DPSK, DH5)		1000	Series 1	1.4514	Tiple	100.0	10.0 %
		Y	2.68	73.90	13.96			
		Z	1.36	56.99	10.57	0.00	100.0	1600
10039- CAB	CDMA2000 (1xRTT, RC1)	X	0.51	60.81	6.58	0.00	150.0	±9.6 %
		Y	0.63	62.47	B.01		150.0	
	The second secon	Z	0.48	60.49	6.29		150.0	-
10042- CAB	IS-54 / IS-136 FDD (TDMA/FDM, PI/4- DQPSK, Halfrate)	X	100.00	109.34	24.59	7.78	50.0	± 9.6 %
		Y	100.00	113.01	26.55		50.0	
		Z	100.00	110.01	24.73		50.0	
10044- CAA	IS-91/EIA/TIA-553 FDD (FDMA, FM)	X	0.06	123.26	6.55	0.00	150.0	±9.6 %
		Y	0.00	117.23	6.07		150.0	
		7	0.02	120.00	0.96		150.0	1
10048- CAA	DECT (TDD, TDMA/FDM, GFSK, Full Slot, 24)	X	100.00	113.79	28,54	13.80	25.0	± 9.6 %
50 0 1	State of	Y	100.00	117.44	30.66		25.0	
_		Z	100.00	112.50	27.83		25.0	
10049- CAA	DECT (TDD, TDMA/FDM, GFSK, Double Slot, 12)	×	100.00	113.10	27.30	10.79	40.0	± 9.6 %
		Y	100.00	116.50	29.24		40.0	
		Z	100,00	112.54	26.89		40.0	-
10056- CAA	UMTS-TDD (TD-SCDMA, 1.28 Mcps)	×	100.00	118.95	30.75	9.03	50.0	± 9.6 %
30.00		Y	100.00	120.98	31.98		50.0	
		Z	100.00	119.02	30.62	-	50.0	
10058- DAC	EDGE-FDD (TDMA, 8PSK, TN 0-1-2-3)	X	5.91	83.19	27.57	6.55	100.0	± 9.6 %
Driv.		Y	6.56	85.60	28.82	-	100.0	
		Z	5.08	80.09	26.35		100.0	
10059- CAB	IEEE 802.11b WiFi 2.4 GHz (DSSS, 2 Mbps)	X	1.25	66.85	16.51	0.61	110.0	± 9.6 %
CAB	muµs)	Y	1.32	67.32	16.93		110.0	
	-	Z	1.20	65.88	15.84		110.0	
10000	WEET ORD THE MICE OF THE INCOME.	X		134.06	33.85	1.30	110.0	± 9.6 %
10060- CAB	IEEE 802.11b WIFI 2.4 GHz (DSSS, 5.5 Mbps)	7.7	100.00	100000	2000	1.30	1	2 9,0 7
		٧	100.00	136.81	35.28		110.0	
		1 2	100.00	135,20	34.31		110.0	

10061- CAB	IEEE 802,11b WiFi 2,4 GHz (DSSS, 11 Mbps)	X	15.36	108.05	30.50	2.04	110.0	± 9.6 %
		Y	15.08	108.15	30.91		110.0	
I Win him	-	Z	6.66	94.63	26.70	-	110.0	
10062- CAC	IEEE 802.11a/h WIFi 5 GHz (OFDM, 6 Mbps)	X	4.35	67.26	16.60	0.49	100.0	±9.6 %
		Y	4.41	67.37	16.72		100.0	
-		Z	4.30	67.18	16.44		100.0	
10063- CAC	IEEE 802.11a/h WiFi 5 GHz (OFDM, 9 Mbps)	×	4.3B	67.45	16.75	0.72	100.0	± 9.6 %
		Y	4.44	67.56	16.88		100.0	
		Z	4.34	67.37	16.60		100.0	
10064- CAC	IEEE 802.11a/n WiFi 5 GHz (OFDM, 12 Mbps)	Х	4.60	67.64	16.95	0.86	100.0	± 9.6 %
		Y	4.66	67.75	17.07		100.0	
		Z	4.55	67.56	16.80		100.0	
10065- GAC	IEEE 802.11a/h WiFi 5 GHz (OFDM, 18 Mbps)	X	4.51	67.57	17.11	1.21	100,0	± 9.6 %
		Y	4.57	67.68	17.23		100.0	
		Z	4.46	67.48	16.95		100.0	
10066- CAC	IEEE 802.11a/h WiFi 5 GHz (OFDM, 24 Mbps)	X	4.54	67.62	17.29	1.46	100.0	±9.6 %
		Y	4.60	67.74	17.42		100.0	
		Z	4.48	67.51	17.12		100.0	
10067- CAC	IEEE 802.11a/h WiFi 5 GHz (OFDM, 36 Mbps)	X	4,84	68.00	17.84	2.04	100.0	±9.6 %
		Y	4.91	68.15	17.99		100.0	
		Z	4.77	67.85	17,66		100.0	
10068- CAC	IEEE 802.11a/h WiFi 5 GHz (OFDM, 48 Mbps)	X	4.93	68.11	18.14	2.55	100.0	± 9.6 %
		Y	5.00	68.27	18.29		100.0	
		2	4.86	68.00	17.98		100.0	
10069- CAC	IEEE 802.11a/h WiFi 5 GHz (OFDM, 54 Mbps)	X	4.97	68.10	18.30	2.67	100.0	± 9.6 %
		Y	5.05	68.27	18.47		100.0	
		Z	4.90	67.95	18.12		100.0	
10071+ CAB	IEEE 802 11g WiFi 2.4 GHz (DSSS/OFDM, 9 Mbps)	X	4.76	67,80	17,78	1.99	100.0	±9.6 %
		Y	4.82	67.92	17.91		100.0	
		Z	4.71	67.71	17.63		100.0	
10072- CAB	IEEE 802.11g WiFi 2.4 GHz (DSSS/OFDM, 12 Mbps)	×	4.74	68.13	18.04	2.30	100.0	± 9.6 %
		Y	4.81	68.27	18.18		100.0	
		Z	4.67	67.99	17.87		100.0	1000
10073- CAB	IEEE 802.11g WiFi 2.4 GHz (DSSS/OFDM, 18 Mbps)	X	4.86	68.55	18.52	2.83	100.0	± 9.6 %
		Y	4.94	68.72	18.68		100.0	
		Z	4.79	68.40	18.35		100.0	
10074- CAB	IEEE 802.11g WiFi 2.4 GHz (DSSS/OFDM, 24 Mbps)	×	4,92	68,71	18,79	3.30	100.0	±9.6 %
		Y	5.01	68,89	18,96		100.0	
		2 X	4.85	68.56	18.63		100.0	
10075- CAB	IEEE 802.11g WiFi 2.4 GHz (DSSS/OFDM, 36 Mbps)	100	4.99	68.87	19.13	3.82	90.0	±9.6 %
		Y	5.08	69.07	19.31		90.0	
		Z	4.91	68.70	18.96		90.0	
10076- CAB	(DSSS/OFDM, 48 Mbps)	X	5.04	68.76	19.33	4.15	90.0	± 9.6 %
		Y	5.14	69.00	19.53		90.0	
		Z	4.97	68.59	19,16		90.0	
10077- CAB	IEEE 802.11g WiFi 2.4 GHz (DSSS/OFDM, 54 Mbps)	×	5.09	68.91	19.48	4.30	90.0	± 9.6 %
CAB	ATTENDED TO THE PARTY.	Y	5.19	69.15	19.69		90.0	

10081- CAB	CDMA2000 (1xRTT, RC3)	×	0.33	60.00	5.42	0.00	150.0	± 9.6 %
-		Y	0.37	60.39	6.25		150.0	
		Z	0.32	60.00	5.39		150.0	
10082- CAB	IS-54 / IS-136 FDD (TDMA/FDM, PI/4- DQPSK, Fullrate)	×	0.87	60.00	4.66	4.77	80.0	±9.6 %
G/NO	Dan one i billione	Y	0.92	60.00	5.02		80.0	
		Z	0.79	60.00	4.55		80.0	
10090- DAC	GPRS-FDD (TDMA, GMSK, TN 0-4)	X	100.00	112.50	25.87	6.56	60.0	± 9.6 %
100		Y.	100.00	116.14	27.80		60.0	
		2	100.00	113.84	26.29		60.0	
10097- CAB	UMTS-FDD (HSDPA)	X	1.68	68.74	14.96	0.00	150.0	± 9.6 %
-		Y	1.80	69.62	15.63		150.0	
		Z	1.59	67.84	14.37		150,0	
10098- CAB	UMTS-FDD (HSUPA, Subtest 2)	×	1.64	68.69	14.95	0.00	150.0	± 9.6 %
		Y	1.77	69.59	15,63		150.0	
		Z	1.56	67.78	14.35		150.0	
10099-	EDGE-FDD (TDMA, 8PSK, TN 0-4)	X	14.55	104.92	37.67	9.56	60.0	± 9.6 %
DAC	345.000/4.400.000.000.000	Y	21.65	116.02	41.81		60.0	
	1 7 7 TO 1 1 1 1 1 1 1 1 1 1 1 1 1 1 1 1 1 1	2	10.99	98.46	35.57		60.0	
10100- CAE	LTE-FDD (SC-FDMA, 100% RB, 20 MHz, QPSK)	X	2.75	69.89	16.53	0.00	150.0	±9.6%
		Y	2.86	70.39	16.89		150.0	
		Z	2.65	69.26	16.15		150.0	
10101- CAE	LTE-FDD (SC-FDMA, 100% RB, 20 MHz, 16-QAM)	×	2.92	67.35	15.74	0.00	150.0	± 9.6 %
		Y	2.99	67.63	15.98		150.0	
		Z	2.87	67.07	15.50		150.0	
10102+ CAE	LTE-FDD (SC-FDMA, 100% RB, 20 MHz, 64-QAM)	Х	3.03	67.40	15.86	0.00	150,0	± 9.6 %
		Y	3.09	67.64	16.07		150.0	
		Z	2.98	67.15	15.62		150.0	1000
10103- CAF	LTE-TDD (SC-FDMA, 100% RB, 20 MHz, QPSK)	×	7.90	81.11	22.78	3.98	65.0	± 9.6 %
		Y	7.81	80.69	22.73		65.0	
		Z	7.06	79.54	22.21	-	65.0	
10104- CAF	LTE-TDD (SC-FDMA, 100% RB, 20 MHz, 16-QAM)	X	6.89	76.73	21.71	3.98	65.0	±9.6 %
	1	Y	7.12	77.18	22.01		65.0	
		2	6.50	75.95	21.35		65.0	
10105- CAF	LTE-TDD (SC-FDMA, 100% RB, 20 MHz, 64-QAM)	X	6.51	75.50	21.48	3.98	65.0	± 9.6 %
		Y	6.52	75.32	21.50		65.0	
		Z	6.50	75.81	21.59	F. 4-	65.0	
10108- CAF	LTE-FDD (SC-FDMA, 100% RB, 10 MHz. QPSK)	X	2.35	69.45	16,36	0.00	150.0	± 9.6 %
	1 2 3 1 3 4 1 1 1 1	Y	2.45	69.99	16.76		150.0	
		Z	2.25	68.74	15.91		150.0	
10109- CAF	LTE-FDD (SC-FDMA, 100% RB, 10 MHz, 16-QAM)	X	2.55	67,44	15.50	0.00	150.0	± 9.6 %
		Y	2.63	67.76	15.78		150.0	
		Z	2.50	67.09	15.19		150.0	-
10110- CAF	LTE-FDD (SC-FDMA, 100% RB, 5 MHz, QPSK)	X	1.83	68.67	15.52	0.00	150.0	±9.6 %
		Y	1.94	69.40	16.07		150.0	
		Z	1.74	67.81	14,96		150.0	
10111- CAF	LTE-FDD (SC-FDMA, 100% RB, 5 MHz. 16-QAM)	X	2.27	68.67	15,34	0.00	150.0	± 9.6.%
		Y	2.35	69.06	15.70		150.0	
		12	2.18	68.08	14.88		150.0	

10112- CAF	LTE-FDD (SC-FDMA, 100% RB, 10 MHz, 64-QAM)	×	2.68	67.57	15.60	0.00	150.0	± 9.6 %
		Y	2.75	67.85	15.85		150.0	
		Z	2.62	67.25	15.31		150.0	
10113- CAF	LTE-FDD (SC-FDMA, 100% RB, 5 MHz. 64-QAM)	×	2.40	68.84	15,47	0.00	150.0	± 9.6 %
		Y	2.48	69.17	15.79		150.0	
		2	2.31	68.27	15.02		150.0	
10114- CAC	IEEE 802.11n (HT Greenfield, 13.5 Mbps, BPSK)	×	4.78	67.32	16,48	0.00	150.0	±9.6 %
		Y	4.84	67.44	16.60		150.0	
		Z	4.74	67.21	16.33		150.0	
10115- CAC	IEEE 802.11n (HT Greenfield, 81 Mbps, 16-QAM)	×	5.03	67.47	16,54	0.00	150.0	± 9,6 %
		Y	5.08	67.57	16.65		150.0	
-	I was well as a second	Z	4.98	67,38	16.40		150.0	
10116- CAC	IEEE 802.11n (HT Greenfield, 135 Mbps, 64-QAM)	×	4.86	67,52	16.51	0.00	150,0	± 9.6 %
		Y	4.91	67.64	16.62		150.0	
		Z	4.81	67,41	16.35		150.0	
10117- CAC	IEEE 802.11n (HT Mixed, 13.5 Mbps, BPSK)	X	4.76	67.19	16.44	0.00	150.0	± 9.6 %
		Y	4.81	67.30	16.55		150.0	
		Z	4.72	67.12	16.30		150.0	
10118- CAC	IEEE 802.11n (HT Mixed, 81 Mbps, 16- QAM)	×	5,08	67.58	16.61	0.00	150.0	± 9.6 %
		Y	5.14	67.72	16.74		150.0	
-	The same to the same of the sa	2	5.01	67.43	16.43		150.0	
10119- CAC	IEEE 802.11n (HT Mixed, 135 Mbps, 64- QAM)	X	4.86	67.54	16.52	0.00	150.0	±9.6 %
		Y	4.92	67.66	16.64		150.0	
		2	4.82	67.43	16.37		150.0	
10140- CAE	LTE-FDD (SC-FDMA, 100% RB, 15 MHz. 16-QAM)	X	3.03	67.44	15.76	0.00	150.0	± 9.6 %
		Y	3.10	67.70	15.99		150.0	
		Z	2.98	67.18	15.52		150.0	
10141- CAE	LTE-FDD (SC-FDMA, 100% RB, 15 MHz, 64-QAM)	X	3.16	67.67	15.99	0.00	150.0	± 9.6 %
		Y	3.23	67.88	16.18		150.0	
		Z	3.11	67.44	15.76		150.0	
10142- CAE	LTE-FDD (SC-FDMA, 100% RB, 3 MHz, QPSK)	X	1.50	67.65	13.86	0.00	150.0	±9.6 %
		Y	1.64	68.71	14.65		150.0	
		Z	1.40	66.66	13.21		150.0	
10143- CAE	LTE-FDD (SC-FDMA, 100% RB, 3 MHz, 16-QAM)	X	1.79	66,97	12.89	0.00	150.0	±9.6 %
		Y	1.94	67.90	13.60		150.0	
		Z	1.68	66.15	12.29		150.0	
10144- CAE	LTE-FDD (SC-FDMA, 100% RB, 3 MHz, 64-QAM)	X	1.50	64.00	10.77	0.00	150.0	= 9.6 %
		Y	1.60	64.68	11.38		150.0	
		Z	1.43	63,53	10.33		150.0	
10145- CAF	LTE-FDD (SC-FDMA, 100% RB, 1.4 MHz, QPSK)	×	0.50	60.00	5.08	0.00	150.0	± 9.6 %
		Y	0.53	60.00	5.45		150.0	
		Z	0.49	60.00	4.93		150.0	
10146- CAF	LTE-FDD (SC-FDMA, 160% RB, 1.4 MHz. 16-QAM)	×	0.66	60.00	4,66	0.00	150.0	±9.6 %
		Y	0.67	60.00	5.08		150.0	
	and the second s	Z	0.67	60.00	4.44		150.0	
10147- CAF	LTE-FDD (SC-FDMA, 100% RB, 1.4 MHz, 64-QAM)	X	0.67	60.00	4.71	0.00	150.0	± 9.6 %
		Y	0.60	58.92	4.43		150.0	

10149- CAE	LTE-FDD (SC-FDMA, 50% RB, 20 MHz, 16-QAM)	X	2.56	67.52	15.55	0.00	150.0	±9.6 %
Sac trac		Y	2.64	67.83	15.83		150.0	
		Z	2.51	67.16	15.25		150.0	
10150- CAE	LTE-FDD (SC-FDMA, 50% RB, 20 MHz, 64-QAM)	X	2.69	67,64	15,65	0.00	150.0	± 9.6 %
		Y	2.76	67.91	15.90		150.0	
		2	2.63	67.32	15.36		150.0	
10151- CAF	LTE-TDD (SC-FDMA, 50% RB, 20 MHz, QPSK)	Х	9.73	86.59	24.67	3.98	65.0	± 9.6 %
		Y	9.80	86.53	24.79		65.0	
	Control of the contro	Z	8.83	85.34	24.25		65.0	
10152- CAF	LTE-TDD (SC-FDMA, 50% RB, 20 MHz, 16-QAM)	×	6.54	77.11	21.21	3.98	65.0	± 9.6 %
		Y	6.78	77.59	21.55		65.0	
	and the familiar way of the first	Z	6.11	76.24	20.80		65.0	-
10153- CAF	LTE-TDD (SC-FDMA, 50% RB, 20 MHz, 64-QAM)	×	7.17	78.82	22.30	3.98	65.0	± 9.6 %
		Y	7.34	79.00	22.49		65.0	
		Z	6.72	77.97	21.92		65.0	
10154- CAF	LTE-FDD (SC-FDMA, 50% RB, 10 MHz, QPSK)	X	1.87	69.05	15.75	0.00	150.0	± 9,6 %
		Y	1.98	69.74	16.28		150.0	
		Z	1.77	68.14	15.17		150.0	
10155- CAF	LTE-FDD (SC-FDMA, 50% RB, 10 MHz, 16-QAM)	X	2.28	68.74	15.39	0.00	150.0	± 9.6 %
		Y	2.36	69.12	15.74		150.0	
		Z	2.19	68.15	14.93	-	150.0	
10156- CAF	LTE-FDD (SC-FDMA, 50% RB, 5 MHz, OPSK)	X	1.22	66.13	12.34	0.00	150.0	± 9,6 %
GAF	90.30.12	Y	1.36	67,41	13.29		150.0	
		Z	1.14	65.20	11.69		150.0	
10157- CAF	LTE-FDD (SC-FDMA, 50% RB, 5 MHz. 16-QAM)	X	1,22	63.09	9.61	0.00	150.0	± 9.6 %
40.0	75 40 110	Y	1.33	63.90	10.34		150.0	
		Z	1.15	62.61	9.16		150.0	
10158- CAF	LTE-FDD (SC-FDMA, 50% RB, 10 MHz, 64-QAM)	X	2.41	68,95	15.54	0.00	150.0	±9.6 %
501.10	0.7 (0.7)	Y	2,49	69,27	15.85		150.0	
		Z	2.32	68.37	15.09		150.0	
10159- CAF	LTE-FDD (SC-FDMA, 50% RB, 5 MHz, 64-QAM)	X	1.25	63.14	9.66	0.00	150.0	± 9.6 %
CO 9	0.000	Y	1.36	63.97	10.39		150.0	
		Z	1.18	62.64	9.19		150.0	
10160- CAE	LTE-FDD (SC-FDMA, 50% RB, 15 MHz, QPSK)	×	2.40	68.97	16.11	0.00	150.0	±9.6 %
		Y	2.50	69.46	16.49		150.0	
		Z	2.30	68.28	15.65		150.0	1
10161- CAE	LTE-FDD (SC-FDMA, 50% RB, 15 MHz, 16-QAM)	X	2.56	67.57	15.39	0.00	150.0	± 9.6 %
		Y	2.63	67.87	15.67	1	150.0	
	A STATE OF THE STA	Z	2.50	67,21	15.07		150.0	
10162- CAE	LTE-FDD (SC-FDMA, 50% RB, 15 MHz, 64-QAM)	X	2.66	67.86	15,56	0.00	150.0	± 9.6 %
		Υ.	2.74	68.13	15.82		150.0	
	THE RESERVE TO THE PARTY OF THE	Z	2.60	67.51	15.24		150.0	
10166- CAF	LTE-FDD (SC-FDMA, 50% RB, 1.4 MHz, QPSK)	X	2.73	67.85	18.46	3.01	150.0	± 9,6 %
		Y	2.78	68.27	19.13		150.0	
		Z	2.81	68,48	18.76		150.0	
10167- CAF	LTE-FDD (SC-FDMA, 50% RB, 1.4 MHz, 16-QAM)	X	3.00	69,93	18.59	3.01	150.0	± 9.6 %
	The Sair mitty	-		70.40	40.40	1	150.0	
527.11		Y	2.96	70.40	19.40		130.0	

10168- CAF	LTE-FDD (SC-FDMA, 50% RB, 1.4 MHz, 64-QAM)	×	3.36	72.56	20.25	3.01	150.0	±9.6 %
		Y	3.26	72.65	20.86		150.0	
-	A CONTRACTOR OF THE PARTY OF TH	2	3.76	74.98	21,27		150.0	
10169- CAE	LTE-FDD (SC-FDMA, 1 RB, 20 MHz, QPSK)	×	2.24	65.89	17.49	3.01	150.0	± 9.6 %
		Y	2.17	65.69	17.95		150.0	
-		Z	2.39	67.30	18.17		150.0	
10170- CAE	LTE-FDD (SC-FDMA, 1 RB, 20 MHz, 16-QAM)	×	2.58	69.82	19.29	3.01	150.0	± 9.6 %
		Y	2.31	68.87	19.55		150.0	
		Z	3.10	73.74	20.99		150.0	
10171- AAE	LTE-FDD (SC-FDMA, 1 RB, 20 MHz, 84-QAM)	×	2.20	66.63	16.66	3.01	150.0	± 9.6 %
		Y	2.04	66,46	17.32		150.0	
7.6 THE		Z	2.49	69.12	17.74		150.0	
10172- CAF	LTE-TDD (SC-FDMA, 1 RB, 20 MHz, QPSK)	×	6.57	90.42	29.01	6.02	65,0	± 9.6 %
		Y	6.70	92.44	30.69		65.0	
	A CONTRACTOR OF THE PARTY OF TH	Z	5.30	87.29	28.20		65.0	
10173- CAF	LTE-TDD (SC-FDMA, 1 RB, 20 MHz, 16-QAM)	X	16.42	104.67	31.45	6.02	65.0	± 9.6 %
		Y	22.05	113.86	35.25		65.0	
		Z	42.83	124.16	36.91		65.0	
10174- CAF	LTE-TDD (SC-FDMA, 1 RB, 20 MHz, 64-QAM)	×	10,59	95.52	28.04	6.02	65.0	± 9.6 %
		Y	12.26	101.14	30.88		65.0	
		Z	27.69	114.18	33.55		65.0	100
10175- CAF	LTE-FDD (SC-FDMA, 1 R8, 10 MHz, QPSK)	X	2.22	65.67	17.27	3.01	150.0	± 9.6 %
		Y	2.15	65.53	17.77		150.0	
		Z	2.36	67.03	17.92		150.0	
10176- CAF	LTE-FDD (SC-FDMA, 1 RB, 10 MHz, 16-QAM)	X	2.58	69.84	19.30	3.01	150.0	± 9.6 %
		Y	2.31	68.89	19.56		150.0	
-	The state of the s	Z	3.11	73.77	21.00		150.0	
10177- CAH	LTE-FDD (SC-FDMA, 1 RB, 5 MHz, QPSK)	х	2.23	65.75	17,33	3.01	150.0	± 9.6 %
		Y	2.16	65.60	17.82		150.0	
	The second secon	Z	2.37	67.12	17.98		150.0	
10178- CAF	LTE-FDD (SC-FDMA, 1 RB, 5 MHz, 16- QAM)	×	2.57	69.75	19.24	3.01	150.0	±9.6 %
		Y	2.31	68.83	19.52		150.0	
		Z	3.09	73.64	20.92		150.0	
10179- CAF	LTE-FDD (SC-FDMA, 1 RB, 10 MHz, 64-QAM)	X	2.36	68.14	17.85	3.01	150.0	± 9.6 %
		Y	2.16	67.70	18,38		150.0	
	English - Links	Z	2.76	71.27	19.21		150.0	
10180- CAF	LTE-FDD (SC-FDMA, 1 RB, 5 MHz, 64- QAM)	X	2.20	66.62	16.64	3.01	150,0	±9.6 %
		Y	2.04	66.46	17.31		150.0	
		Z	2.49	69.10	17.72		150.0	
10181- CAE	LTE-FDD (SC-FDMA, 1 RB, 15 MHz. QPSK)	X	2.22	65.74	17.33	3.01	150.0	±9.6 %
		Y	2.16	65.59	17.81		150.0	
		Z	2.37	67.11	17.98		150.0	
10182- CAE	LTE-FDD (SC-FDMA, 1 RB, 15 MHz, 16-QAM)	×	2.57	69.73	19.23	3.01	150.0	±9.6%
		Y	2.30	68.81	19.50		150.0	
	and the second s	Z	3.09	73.61	20.91		150.0	
10183- AAD	LTE-FDD (SC-FDMA, 1 RB, 15 MHz, 64-QAM)	X	2.20	66.60	16.63	3,01	150.0	±9.6 %
		Y	2.04	66.44	17.30		150.0	
		Z	2.48	69.08	17.71		150.0	

10184- CAE	LTE-FDD (SC-FDMA, 1 RB, 3 MHz, OPSK)	X	2.23	65.77	17.34	3.01	150.0	± 9.6 %
and can	ar org	Y	2.16	65.62	17.83		150.0	
		Z	2.38	67.14	18.00		150.0	1100
10185- CAE	LTE-FDD (SC-FDMA, 1 RB, 3 MHz, 16-	X	2.58	69.79	19.27	3,01	150.0	± 9.6 %
CO CL	GP WITH	Y	2.31	68.86	19.54		150.0	
		Z	3.10	73.69	20.95		150.0	
10186- AAE	LTE-FDD (SC-FDMA, 1 RB, 3 MHz, 64- QAM)	X	2.20	66.64	16.66	3.01	150.0	± 9.6 %
4.46		Y	2.04	66.48	17.33	- 1	150.0	
		Z	2.50	69.14	17.74		150.0	
10187- CAF	LTE-FDD (SC-FDMA, 1 RB, 1.4 MHz, QPSK)	X	2.24	65.85	17.43	3.01	150.0	± 9.6 %
	2000	Y	2.17	65.68	17.91		150.0	
		Z	2.39	67.25	18.10		150.0	
10188- CAF	LTE-FDD (SC-FDMA, 1 RB, 1.4 MHz, 16-QAM)	X	2.63	70.23	19.57	3.01	150.0	± 9.6 %
9111	19 10 10 1	Y	2.35	69.19	19.79		150.0	0.00
		Z	3.20	74.34	21.34		150.0	-
10189- AAF	LTE-FDD (SC-FDMA, 1 RB, 1.4 MHz. 64-QAM)	X	2.24	66.93	16.89	3.01	150.0	± 9.6 %
		Y	2.07	66.73	17.54		150.0	
		Z	2.55	69.53	18.02		150.0	
10193- CAC	IEEE 802.11n (HT Greenfield, 6.5 Mbps, BPSK)	×	4.17	67.12	16.09	0.00	150.0	± 9.6 %
Grid	DI UTO	Y	4.22	67.24	16.23		150.0	
		2	4.13	67.06	15.95	-	150.0	1000
10194- CAC	IEEE 802.11n (HT Greenfield, 39 Mbps, 16-QAM)	Х	4.28	67.28	16.23	0.00	150.0	± 9,6 %
	70 00 010)	Y	4.34	67.40	16.36		150.0	
		Z	4.24	67.20	16.08		150.0	
10195- CAC	IEEE 802:11n (HT Greenfield, 65 Mbps, 64-QAM)	×	4.31	67.25	16.23	0.00	150.0	± 9.6 %
Orio	9.1 de 1119	Y	4.37	67.38	16.36		150.0	
		Z	4.26	67.17	16.08		150.0	
10196- CAC	IEEE 802.11n (HT Mixed, 6.5 Mbps, BPSK)	X	4.14	67.06	16.05	0.00	150.0	± 9.6 %
0,10	0.00	Y	4.20	67.18	16.19	-	150.0	
		Z	4.10	67.00	15.90		150.0	
10197- CAC	IEEE 802.11n (HT Mixed, 39 Mbps, 16- QAM)	Х	4.29	67.27	16.23	0.00	150.0	± 9.6 %
Orio -	CD 1887	Y.	4.35	67.39	16,37		150.0	
		Z	4.25	67.20	16.08		150.0	
10198- CAC	IEEE 802.11n (HT Mixed, 65 Mbps, 84- QAM)	×	4.30	67.24	16.22	0.00	150.0	± 9,6 %
ar val		Y	4.35	67.37	16.36		150.0	
		Z	4.25	67.16	16.07	11	150.0	
10219- CAC	IEEE 802,11n (HT Mixed, 7.2 Mbps, BPSK)	X	4.10	67,13	16.04	0.00	150.0	± 9.6 %
20,000		Y	4.16	67.25	16.18		150.0	
		Z	4.06	67.07	15.89		150.0	
10220- CAC	IEEE 802.11n (HT Mixed, 43.3 Mbps, 16- QAM)	X	4.28	67.23	16.22	0.00	150.0	± 9.6 %
		Y	4.34	67.35	16.35		150.0	
		Z	4.24	67.16	16.07		150.0	1
10221- CAC	IEEE 802,11n (HT Mixed, 72,2 Mbps, 64- QAM)	X	4.32	67.21	16.22	0.00	150,0	± 9.6 %
	1	Y	4.38	67.33	16.35		150.0	
		Z	4.27	67.14	16.07	V	150.0	
10222- CAC	IEEE 802.11n (HT Mixed, 15 Mbps, BPSK)	X	4.74	67.21	16.43	0.00	150.0	±9.6 %
WAY	- Di Will	- Y	4.79	67.33	16.55		150.0	

10223- CAC	IEEE 802.11n (HT Mixed, 90 Mbps, 16- QAM)	X	4.94	67.26	16.45	0.00	150.0	± 9.6 %
		Y	5.00	67.37	16.57		150.0	
	and the second s	2	4.90	67.18	16.32		150.0	
10224- CAC	IEEE 802.11n (HT Mixed, 150 Mbps, 64- QAM)	X	4.78	67.35	16.43	0.00	150.0	±9.6 %
		Y	4.83	67.47	16.55		150.0	
-		Z	4.74	67.26	16.29		150.0	
10225- CAB	UMTS-FDD (HSPA+)	×	2.38	66.08	14.04	0.00	150.0	± 9.6 %
		Y	2.46	66.40	14,38		150.0	
		Z	2.33	65.77	13.68		150.0	
10226- CAA	LTE-TDD (SC-FDMA, 1 RB, 1.4 MHz, 16-QAM)	×	18.80	107.39	32.33	6.02	65.0	± 9.6 %
		Y	25.18	116.67	36.12		65.0	-
		2	56.86	129.79	38.42		65.0	
10227- CAA	LTE-TOD (SC-FDMA, 1 RB, 1.4 MHz, 64-QAM)	X	17.62	104,50	30.74	6.02	65.0	± 9.6 %
		Y	24.98	114,46	34.69		65.0	
7.77.		Z	53.65	126,02	36,59	1-	65.0	
10228- CAA	LTE-TDD (SC-FDMA, 1 RB, 1.4 MHz, QPSK)	×	B.84	96.76	31.22	6.02	65.0	± 9.6 %
		Y	10.52	102.26	33.97		65.0	
		2	8.68	97.67	31.80		65.0	
10229- CAC	LTE-TDD (SC-FDMA, 1 RB, 3 MHz, 16- QAM)	×	16.55	104.80	31.49	6.02	65.0	± 9.6 %
		Y	22.16	113.92	35.27		65.0	
		Z	43.51	124.44	36.98		65.0	
10230- CAC	LTE-TDD (SC-FDMA, 1 RB, 3 MHz, 64- QAM)	X	15.38	101.96	29.94	6.02	65.0	±9.6 %
		Y	21.58	111.59	33.84		65.0	
		Z	40.32	120.70	35.19		65.0	
10231- CAC	LTE-TDD (SC-FDMA, 1 RB, 3 MHz, QPSK)	×	8.23	95.17	30,61	6.02	65.0	±9.6 %
		Y	9.84	100.68	33,39		65.0	
	And the state of t	Z	8.03	95.88	31,12		65.0	
10232- CAE	LTE-TDD (SC-FDMA, 1 RB, 5 MHz, 16- QAM)	×	16.51	104.77	31.48	6.02	65.0	±9.6 %
		Y	22.12	113.91	35.27		65.0	
		Z	43.30	124.37	36.97		65.0	
10233- CAE	LTE-TDD (SC-FDMA, 1 RB, 5 MHz, 64- QAM)	×	15.29	101.88	29.92	6.02	65.0	±9.6 %
		Y	21.43	111.49	33.81		65.0	
		Z	39.84	120.51	35.15		65.0	
10234- CAE	LTE-TDD (SC-FDMA, 1 RB, 5 MHz, QPSK)	×	7.86	94.06	30,11	6.02	65.0	± 9.6 %
		Y	9.46	99.67	32.94		65.0	
		Z	7.64	94.69	30.59	1 1	65.0	
10235- CAE	LTE-TDD (SC-FDMA, 1 RB, 10 MHz, 16-QAM)	X	16.57	104,86	31.51	6.02	65.0	± 9.6 %
		Y	22.25	114.05	35.31		65.0	
		Z	43.57	124.50	37.01		65.0	
10236- CAE	LTE-TDD (SC-FDMA, 1 RB, 10 MHz, 64-QAM)	Х	15.56	102.14	29.98	6.02	65.0	± 9.6 %
		Y	22.01	111.92	33.92		65.0	
		Z	41.07	120.98	35.26		65.0	
10237- CAE	LTE-TDD (SC-FDMA, 1 RB, 10 MHz, QPSK)	X	8.24	95.23	30.63	6.02	65.0	± 9.6 %
		Y	9.87	100.80	33.43		65.0	
		Z	8.02	95.91	31.14		65.0	
0238-	LTE-TDD (SC-FDMA, 1 RB, 15 MHz,	X	16.49	104.76	31.48	6.02	65.0	± 9.6 %
	16-QAM)							
CAE	16-QAM)	Y	22.11	113.92	35.28		65.0	

10239- GAE	LTE-TDD (SC-FDMA, 1 RB, 15 MHz, 64-QAM)	X	15.23	101.82	29.90	6.02	65.0	±9.6 %
		Y	21.33	111.42	33.80		65.0	
		Z	39.55	120.41	35.13		65.0	-
10240- CAE	LTE-TDD (SC-FDMA, 1 RB, 15 MHz, QPSK)	X	8.24	95.24	30.63	6.02	65.0	± 9.6.%
UPTE	ar only	Y	9.87	100.81	33.44		65.0	
		Z	8.02	95.92	31,14		65.0	
10241-	LTE-TDD (SC-FDMA, 50% RB, 1.4 MHz,	X	8.99	87.82	28.29	6.98	65.0	± 9.6 %
CAA.	16-QAM)	Υ	9.75	90.67	30.00		65.0	
		Z	9.34	89.67	29.13		65.0	
10010	LTE-TDD (SC-FDMA, 50% RB, 1,4 MHz,	X	7.89	85,15	27.21	6.98	65.0	± 9.6 %
10242- CAA	64-QAM)	-		241571		0.50	65.0	2 0.0 %
		Y	8.15	86.79	28.48			_
		Z	8.92	88.81	28.75	0.00	65.0	300W
10243- CAA	LTE-TDD (SC-FDMA, 50% RB, 1,4 MHz, QPSK)	X	6.23	80.61	26.36	6.98	65,0	± 9.6 %
		Y	6.55	82.23	27.61		65.0	
		Z	5.44	78.21	25.48		65.0	-
10244- CAC	LTE-TDD (SC-FDMA, 50% RB, 3 MHz, 15-QAM)	×	3,42	67.77	12.33	3.98	65.0	± 9.6 %
S. 10		Y	4.29	71.02	14.35		65.0	
		2	3.28	67.61	12.06		65.0	
10245- CAC	LTE-TDD (SC-FDMA, 50% RB, 3 MHz, 64-QAM)	X	3.32	67.21	12.00	3.98	65.0	±9.6 %
C/10	O-Carrier)	Y	4.07	70.09	13.87		65.0	
_		Z	3.17	66.99	11.70		65.0	
10246- CAC	LTE-TDD (SC-FDMA, 50% RB, 3 MHz, QPSK)	X	4.43	73.96	15.64	3.98	65.0	±9.6 %
CAG	UPSK)	V	5.08	75.78	16.72		65.0	
		Z	3.85	72.56	14.95		65.0	
10247- CAE	LTE-TDD (SC-FDMA, 50% RB, 5 MHz, 16-QAM)	X	4.59	72.28	15.77	3.98	65.0	± 9.6 %
CAE	10-GAM)	Y	4.91	73,13	16.39		65.0	
		Z	4.19	71.34	15.21		65.0	
10248- CAE	LTE-TDD (SC-FDMA, 50% RB, 5 MHz, 64-QAM)	X	4.34	71.14	15.26	3.98	65.0	± 9.6 %
CAE	04-7540M)	Y	4.65	72.00	15.89		65.0	
		2	3.96	70.19	14.69		65.0	_
10249-	LTE-TDD (SC-FDMA; 50% RB, 5 MHz. QPSK)	X	10.92	88,36	22.53	3.98	65.0	±9.6 %
CAE	UPSKI	Y	10.64	88.09	22.75		65.0	
_		Z	9.25	86.32	21.79		65.0	_
10250-	LTE-TDD (SC-FDMA, 50% RB, 10 MHz,	X	7.53	81.41	22.33	3.98	65.0	± 9.6 %
CAE	16-QAM)	Y	7.46	80.99	22.30		65.0	
			6.98	80.48	21.90		65.0	
10251-	LTE-TDD (SC-FDMA, 50% RB, 10 MHz,	X	6.98	76,79	20.02	3.98	65.0	± 9.6 %
CAE	64-QAM)	V	6.42	77.16	20.35		65.0	
		1	301 7 80		-		65.0	
1007	Law and the services of the services	Z	5,76	75.88	19.56	3.98	65.0	± 9.6 %
10252- CAE	LTE-TDD (SC-FDMA, 50% RB, 10 MHz, QPSK)	×	13.32	93.66	******	3.96	77.00	± 9.0 %
		Y	12.73	92.76	26.36		65.0	
		Z	11.46	91.61	25.80	0.00	65.0	1000
10253- CAE	LTE-TDD (SC-FDMA, 50% RB, 15 MHz, 16-QAM)	X	6.41	76.60	20.78	3.98	65.0	± 9.6 %
		Y	6.65	77.06	21,12		65.0	
	TELEPINA CONTRACTOR	2	6.00	75.76	20.37		65.0	
10254- CAE	LTE-TDD (SC-FDMA, 50% RB, 15 MHz, 64-QAM)	X	6.93	77.96	21.66	3.98	65.0	±9.6 %
2110	44,40,001	¥	7.09	78.16	21.87		65.0	

10255- CAE	LTE-TDD (SC-FDMA, 50% RB, 15 MHz, QPSK)	X	9.17	85.70	24.40	3.98	65.0	±9.6 %
		Y Z	9.28	85.72	24.56		65.0	-
10256-	LTE-TDD (SC-FDMA, 100% RB, 1.4	X		84,42	23.94	-	65.0	-
CAA	MHz, 16-QAM)		2.33	63,37	8.84	3.98	65.0	±9.6 %
		Y	2.70	65.07	10.21		65.0	
10257-	135 300 100 5011	Z	2.17	63:01	B.43		65.0	
CAA	LTE-TDD (SC-FDMA, 100% RB, 1.4 MHz, 64-QAM)	X	2.30	63.01	8.53	3,98	65.0	±9.6 %
		Y	2.62	64.47	9.78		65.0	
Anne.	The sale of the sa	Z	2.14	62.65	8.12		65.0	
10258- CAA	LTE-TDD (SC-FDMA, 100% RB, 1.4 MHz, QPSK)	X	2.37	65.48	10.54	3.98	65.0	± 9.6 %
		Y	2.73	66.98	11.62		65.0	
		Z	2.13	64.74	10.00		65.0	
10259- CAC	LTE-TDD (SC-FDMA, 100% RB, 3 MHz, 16-QAM)	X	5.73	75.91	18.25	3.98	65.0	2 9.6 %
		Y	5.92	76.29	18.63		65.0	
		Z	5.25	74.96	17.74		65.0	
10260- CAC	LTE-TDD (SC-FDMA, 100% RB, 3 MHz, 64-QAM)	X	5.61	75.26	17.97	3,98	65.0	± 9.6 %
		Y	5.82	75.68	18.36		65.0	
	The state of the s	Z	5.16	74.34	17.46		65.0	
10261- CAC	LTE-TDD (SC-FDMA, 100% RB, 3 MHz. QPSK)	X	11.22	89.48	23.72	3.98	65.0	± 9.6 %
		Y	10.83	88.93	23.80		65.0	
		Z	9.64	87.55	23.03		65.0	
10262- CAE	LTE-TDD (SC-FDMA, 100% RB, 5 MHz, 16-QAM)	X	7,47	81.24	22.23	3.98	65.0	± 9.6 %
		Y	7.42	80.85	22.22		65.0	
		Z	6.92	80.30	21.81		65.0	
10263- CAE	LTE-TDD (SC-FDMA, 100% RB, 5 MHz, 64-QAM)	X	6.20	76.77	20.02	3.98	65.0	± 9.6 %
		Y	6.41	77.14	20.34		65.0	
		Z	5.75	75.86	19.56		65.0	
10264- CAE	LTE-TDD (SC-FDMA, 100% RB, 5 MHz, QPSK)	×	12.97	93.14	26.27	3.98	65.0	±9.6%
		Y	12.47	92.36	26.20		65.0	
		Z	11.18	91.12	25.61		65.0	
10265- CAE	LTE-TDD (SC-FDMA, 100% RB, 10 MHz, 16-QAM)	Х	6,54	77.12	21.22	3.98	65.0	±9.6 %
		Y	6.78	77.60	21.56		65.0	
	Land State of the state of the	Z	6.11	76.24	20.81		65:0	
10266- CAE	LTE-TDD (SC-FDMA, 100% RB, 10 MHz, 64-QAM)	X	7.17	78.80	22.29	3.98	65.0	± 9.6 %
		Y	7.33	78.99	22.4B		65.0	
		Z	6.72	77.95	21.91		65.0	
10267- GAE	LTE-TDD (SC-FDMA, 100% RB, 10 MHz, QPSK)	×	9.68	86.48	24,63	3.98	65.0	± 9.6 %
		Y	9.76	86.44	24.75		65.0	
		Z	8.79	85.24	24.21		65.0	
10268- CAE	LTE-TDD (SC-FDMA, 100% RB, 15 MHz, 16-QAM)	X	7.07	76.76	21.77	3.98	65.0	±9.6 %
		Y	7.29	77.15	22.04		65.0	
		Z	6.70	76.06	21.43		65.0	
10269- CAE	LTE-TDD (SC-FDMA, 100% RB, 15 MHz, 64-QAM)	×	7.03	76.29	21.59	3.98	65.0	± 9.6 %
		Y	7.24	76.69	21.87		65.0	
	No. of the last of	Z	6.68	75.64	21.27		65.0	
10270- CAE	LTE-TDD (SC-FDMA, 100% RB, 15 MHz, QPSK)	X	8.04	80.94	22.90	3.98	65.0	± 9.6 %
		Y	8.18	81.04	23.04		65.0	

10274- CAB	UMTS-FDD (HSUPA, Subtest 5, 3GPP Rei8.10)	X	2.26	66.83	14.19	0.00	150.0	±9.6 %
OT TO	1100100	Y	2.35	67.29	14.60		150.0	
		Z	2.19	66,41	13.80		150,0	
10275- CAB	UMTS-FDD (HSUPA, Subtest 5, 3GPP Rel8.4)	×	1.38	68.12	14.71	0.00	150.0	± 9.6 %
		Y	1.51	69.22	15.51		150.0	
		Z	1.30	67.09	14.07		150.0	
10277- CAA	PHS (QPSK)	Х	2.05	61.14	6.20	9.03	50.0	± 9.6 %
		Y	2.35	62.20	7.24		50.0	
		Z	1.85	60.65	5.69	-	50.0	
10278- CAA	PHS (QPSK, BW 884MHz, Rolloff 0.5)	X	3.29	66.09	10.86	9.03	50.0	±9.6 %
		Y	3,79	67.79	12.18		50.0	
		Z	3.05	65.55	10.36		50.0	
10279- CAA	PHS (QPSK, BW 884MHz, Rollaff 0.38)	X	3.33	66.19	10.97	9.03	50.0	± 9.6 %
		Υ	3.82	67.86	12.26		50.0	
		Z	3.09	65.64	10.46		50.0	
10290- AAB	CDMA2000, RC1, SO55, Full Rate	×	0.45	60.00	5.81	0.00	150.0	± 9.6 %
		Y	0.54	61.10	6.94		150.0	
		Z	0.44	60.00	5.71	-	150.0	
10291- AAB	CDMA2000, RC3, SO55, Full Rate	×	0.32	60.00	5.40	0.00	150,0	±9.6%
		Y	0.36	60.31	6.19		150.0	
		Z	0.32	60.00	5.37		150.0	
10292- AAB	CDMA2000, RC3, SO32, Full Rate	X	0.31	60.00	5.66	0,00	150.0	±9.6 %
		Y	0.42	62.09	7.53		150.0	
		Z	0.31	60.00	5.64		150.0	
10293- AAB	CDMA2000, RC3, SO3, Full Rate	X	0.40	61.64	7.04	0.00	150.0	± 9.6 %
		Y	0.72	66.90	10.33		150.0	
	The second second	Z	0.39	61.43	6.90		150.0	
10295- AAB	CDMA2000, RC1, SO3, 1/8th Rate 25 fr.	X	100.00	115.65	29.78	9.03	50.0	±9.6 %
		Y	100.00	117.45	30.86		50.0	
	the second second second	Z	100.00	115.39	29.51		50.0	
10297- AAD	LTE-FDD (SC-FDMA, 50% RB, 20 MHz, QPSK)	X	2.36	69,57	16,44	0.00	150.0	± 9.6 %
	-	Y	2.47	70.10	16.83		150.0	
	The state of the s	Z	2.27	68.85	15.99		150.0	
10298- AAD	LTE-FDD (SC-FDMA, 50% RB, 3 MHz, QPSK)	X	0.67	61.00	7.40	0.00	150.0	± 9.6 %
	J	Y	0.76	61.94	8.33		150.0	
	Land and the second of the	Z	0.64	60.66	7.04		150.0	
10299- AAD	LTE-FDD (SC-FDMA, 50% RB, 3 MHz, 16-QAM)	×	0.84	60.11	5.12	0.00	150.0	± 9.6 %
		Y.	0.94	61.36	7.42		150.0	
		Z	0.84	60.07	5.83		150.0	1000
10300- AAD	LTE-FDD (SC-FDMA, 50% RB, 3 MHz. 64-QAM)	×	0.73	59.08	4.84	0.00	150.0	± 9.6 %
		Y	0.79	59.77	5.75		150.0	
	The second secon	Z	0.72	58.92	4.50		150.0	
10301- AAA	IEEE 802.16e WiMAX (29:18, 5ms, 10MHz, QPSK, PUSC)	X	4.80	68.05	17.95	4.17	0.08	±9.6 %
		Y	5.02	68.71	18.39		80.0	
	The second secon	2	4.55	67.08	17.32		0.08	
10302- AAA	IEEE 802.16e WiMAX (29:18, 5ms, 10MHz, QPSK, PUSC, 3 CTRL symbols)	×	5.05	67.52	18.12	4.96	0.08	±9.6%
		Y	5.33	68.60	18.81		80.0	
		2	4.89	67.04	17.75		80.0	

10303- AAA	IEEE 802.16e WIMAX (31:15, 5ms. 10MHz. 64QAM, PUSC)	×	4.87	67.42	17.96	4.96	80.0	± 9.6 %
		Y	5.17	68.58	18.70		80.0	
		Z	4.71	66.92	17.5B		80.0	
10304- AAA	IEEE 802.18e WIMAX (29:18, 5ms, 10MHz, 64QAM, PUSC)	×	4.66	67.21	17.45	4.17	80.0	± 9.6 %
		Y	4.92	68.23	18.08		80.0	-
	A STATE OF THE STA	Z	4.51	66.75	17.09		80.0	
10305- AAA	IEEE 802.16e WiMAX (31:15, 10ms, 10MHz, 64QAM, PUSC, 15 symbols)	X	5,30	72.82	20.07	6.02	50.0	±9.6 %
		Y	6.32	76.30	21.85		50.0	
-		Z	4.76	70.90	19.01		50.0	
10306- AAA	IEEE 802.16e WiMAX (29:18, 10ms, 10MHz, 64QAM, PUSC, 18 symbols)	Х	5.08	70.37	19.67	6.02	50.0	± 9.6 %
		Y	5.60	72.42	20.88		50.0	
		Z	4.78	69.24	18.95		50,0	
10307- AAA	IEEE 802.16e WiMAX (29:18, 10ms, 10MHz, QPSK, PUSC, 18 symbols)	X	5.03	70.60	19.63	6.02	50,0	± 9.6 %
		Y	5.59	72.82	20.90		50.0	
14.		Z	4.70	69.37	18.87		50.0	
10308- AAA	IEEE 802.16e WIMAX (29:18, 10ms, 10MHz, 16QAM, PUSC)	×	5.07	71.06	19.88	6.02	50.0	± 9.6 %
		Y	5.69	73.45	21.23		50.0	
		2	4.72	69.74	19.09		50.0	
10309- AAA	IEEE 802.16e WIMAX (29:18, 10ms, 10MHz, 16QAM, AMC 2x3, 18 symbols)	X	5.08	70.41	19.77	6,02	50.0	± 9.6 %
		Y	5.60	72.49	20.99		50.0	
		Z	4.78	69.29	19.05		50.0	
10310- AAA	IEEE 802.16e WIMAX (29:18, 10ms, 10MHz, QPSK, AMC 2x3, 18 symbols)	X	5.08	70.63	19.76	6.02	50.0	±9.6 %
		Y	5.64	72.78	21.01		50.0	
	Lucre de la constant	Z	4.77	69.45	19.03		50.0	
10311- AAD	LTE-FDD (SC-FDMA, 100% RB, 15 MHz, QPSK)	X	2.71	68.65	16.12	0.00	150.0	± 9.6 %
		Y	2.82	69.11	16.45		150.0	
	N. Andrews	Z	2.61	68.03	15.74		150.0	
10313- AAA	IDEN 1:3	X	10,35	86,29	20.64	6.99	70.0	± 9.6 %
		Y	11.44	88.28	21.75		70.0	
		Z	11.02	88.24	21.45		70.0	
10314- AAA	IDEN 1:6	X	62.09	120.10	33.12	10.00	30.0	± 9.6 %
		Y	24.40	106.12	30.15		30.0	
		Z	80.12	126.18	34.93		30.0	
10315- AAB	IEEE 802,11b WiFi 2.4 GHz (DSSS, 1 Mbps, 96pc duty cycle)	X	1.03	64.62	15.28	0.17	150.0	±9.6 %
		Y	1.09	65.04	15.69		150.0	
		Z	1.02	64.04	14.75		150.0	
10316- AAB	IEEE 802.11g WiFi 2.4 GHz (ERP- OFDM, 6 Mbps, 96pc duty cycle)	X	4.22	67.15	16.29	0.17	150.0	± 9.6 %
		Y	4.28	67.28	16.43		150.0	
	A STATE OF THE STA	2	4.18	67.07	16.13		150.0	
10317- AAC	IEEE 802.11a WIFI 5 GHz (OFDM, 6 Mbps, 96pc duty cycle)	×	4.22	67.15	16.29	0.17	150.0	±9.6 %
		Y	4.28	67.28	16.43		150.0	
		Z	4.18	67.07	16.13		150.0	
10400- AAD	IEEE 802.11ac WiFi (20MHz, 64-QAM, 99pc duty cycle)	X	4.21	67,17	16.16	0.00	150.0	±9.6 %
		Y	4.27	67.33	16.31		150.0	
	I Sail and the sai	Z	4.16	67.06	15.98		150.0	
10401- AAD	IEEE 802.11ac WiFi (40MHz, 64-QAM, 99pc duty cycle)	Х	4.99	67.22	16.39	0.00	150.0	±9.6 %
VAD		Y	5.03	67.29	16.49		150.0	
		-3	5.03	107 146 0				

1D402- AAD	IEEE 802.11ac WiFi (80MHz, 64-QAM, 99pc duty cycle)	Х	5.31	67.53	16.47	0.00	150.0	± 9.6 %
MND	Sale truty cycle)	Y	5,36	67.64	16.59		150.0	
	and the second second	Z	5.27	67.47	16.35		150.0	
10403- AAB	CDMA2000 (1xEV-DO, Rev. 0)	X	0.45	60.00	5.81	0.00	115.0	± 9.6 %
		Y	0.54	61.10	6.94		115.0	
		Z	0.44	60.00	5.71		115.0	
10404- AAB	CDMA2000 (1xEV-DO, Rev. A)	×	0.45	60.00	5.81	0.00	115.0	± 9.6 %
		Y	0.54	61.10	6.94		115.0	
		Z	0.44	60.00	5.71		115.0	
10406- AAB	CDMA2000, RC3, SO32, SCH0, Full Rate	Х	100.00	115.64	25.77	0.00	100.0	±9.6 %
		Y	100.00	128.79	31.14		100.0	
		Z	100.00	106.07	21.60		100.0	
10410- AAE	LTE-TDD (SC-FDMA, 1 RB, 10 MHz, QPSK, UL Subframe=2,3,4,7,8,9, Subframe Conf=4)	X	100.00	125.78	31.11	3.23	80.0	± 9.6 %
		Y	100.00	134.61	35.21		80.0	
		Z	100.00	126.61	31.37		80.0	
10415- AAA	IEEE 802.11b WiFi 2.4 GHz (DSSS, 1 Mbps, 99pc duty cycle)	×	0.93	63.35	14,45	0.00	150.0	±9.6%
		Y	0.98	63.79	14.89		150.0	
		Z	0.93	62.96	14.01		150.0	
10416- AAA	IEEE 802.11g WiFi 2.4 GHz (ERP- OFDM, 6 Mbps, 99pc duty cycle)	X.	4.15	67.03	16.15	0.00	150.0	± 9.6 %
		Y	4.21	67.15	16.28		150.0	
		Z	4.11	66.96	15.99		150.0	
10417- AAB	IEEE 802.11a/h WiFi 5 GHz (OFDM, 6 Mbps, 99pc duty cycle)	X	4.15	67.03	16.15	0.00	150.0	±9.6 %
		Y	4.21	67.15	16.28		150.0	
		Z	4.11	66.96	15.99		150.0	
10418- AAA	IEEE 802.11g WIFi 2.4 GHz (DSSS- OFDM, 6 Mbps, 99pc duty cycle, Long preambule)	X	4.14	67.26	16.23	0.00	150.0	±9.6%
	1	Y	4.20	67.39	16.37		150.0	
		Z	4.10	67.18	16.07		150.0	
10419- AAA	IEEE 802.11g WiFi 2.4 GHz (DSSS- OFDM, 6 Mbps, 99pc duty cycle, Short preambule)	X	4.16	67,18	16.21	0.00	150.0	±9.6 %
		Y	4,22	67.31	16,34		150.0	
		2	4.12	67.11	16.05		150.0	
10422- AAB	IEEE 802.11n (HT Greenfield, 7.2 Mbps, BPSK)	X	4.26	67.14	16.22	0.00	150.0	± 9.6 %
2		Y	4.32	67.27	16,35		150.0	
		Z	4.22	67.07	16.07		150.0	
10423- AAB	IEEE 802.11n (HT Greenfield, 43.3 Mbps, 16-QAM)	X	4.36	67,37	16,29	0.00	150,0	± 9.6 %
		Y	4,42	67.49	16.43		150.0	
	The state of the s	Z	4.31	67.29	16.14		150.0	
10424- AAB	IEEE 802.11n (HT Greenfield, 72.2 Mbps, 64-QAM)	×	4.29	67.30	16.26	0.00	150.0	± 9.6 %
		Y	4.35	67.43	16.40		150.0	
-		Z	4.25	67.21	16.11	-	150.0	
10425- AAB	IEEE 802.11n (HT Greenfield, 15 Mbps, BPSK)	Х	4.96	67.44	16.53	0.00	150.0	± 9.6 %
		Y	5.01	67.55	16.65		150.0	
	A CONTRACTOR OF THE PARTY OF TH	Z	4,91	67.33	16,37	-	150.0	
10426- AAB	IEEE 802.11n (HT Greenfield, 90 Mbps, 16-QAM)	×	5.01	67,66	16.64	0.00	150.0	± 9.6 %
		Y	5.07	67.78	16.75		150.0	
		Z	4.96	67.54	16.48		150.0	

10427- AAB	IEEE 802.11n (HT Greenfield, 150 Mbps, 64-QAM)	×	4.95	67.36	16.48	0.00	150,0	± 9.6 %
		Y	5.01	67.47	16.60		150.0	
	The same of the sa	Z	4.91	67.28	16.35		150.0	
10430- AAC	LTE-FDD (OFDMA, 5 MHz, E-TM 3.1)	X	4.06	73.07	17.88	0,00	150.0	± 9.6 %
		Y	3.94	72.28	17.62		150.0	
-		Z	3.97	72.74	17.53		150:0	
10431- AAC	LTE-FDD (OFDMA, 10 MHz, E-TM 3.1)	×	3,70	67.58	15.79	0.00	150.0	± 9.6 %
		Y	3.77	67.74	15.97		150.0	
10100		Z	3.64	67.41	15.56		150.0	
10432- AAC	LTE-FDD (OFDMA, 15 MHz, E-TM 3,1)	X	4.05	67,44	16,13	0.00	150.0	± 9.6 %
		Y	4.11	67.58	16.28		150.0	
		Z	4.00	67.33	15.96		150.0	
10433- AAC	LTE-FDD (OFDMA, 20 MHz, E-TM 3.1)	Х	4.31	67.34	16.29	0.00	150.0	± 9.6 %
		Y	4.37	67.47	16.42		150.0	
40.404	W 5514 555 F	Z	4.27	67.26	16.14		150.0	
10434- AAA	W-CDMA (BS Test Model 1, 64 DPCH)	X	3.89	72.67	16.88	0.00	150.0	± 9.6 %
		Y	3.81	72.16	16.78		150.0	
10105	I we will is a self-	Z	3.70	71.97	16.35		150.0	1000
10435- AAE	LTE-TDD (SC-FDMA, 1 RB, 20 MHz, QPSK, UL Subframe=2,3,4,7,8,9)	X	100.00	125.45	30,96	3.23	0,08	±9.6%
		Y	100.00	134.26	35.05		80.0	
10110		Z	100.00	126.27	31.22		80.0	
10447- AAC	LTE-FDD (OFDMA, 5 MHz, E-TM 3.1, Clipping 44%)	X	2.79	66.54	13.72	0.00	150.0	± 9.6 %
		Y	2.89	66.90	14.06		150.0	
		Z	2.70	66.17	13.34	-	150.0	
10448- AAC	LTE-FDD (OFDMA, 10 MHz, E-TM 3.1, Clippin 44%)	X	3,58	67.39	15.68	0.00	150.0	± 9.6 %
		Y	3.65	67.57	15.87		150.0	1
		Z	3.53	67.23	15.46		150.0	
10449- AAC	LTE-FDD (OFDMA, 15 MHz, E-TM 3.1. Cliping 44%)	×	3.91	67.27	16.04	0.00	150.0	± 9.6 %
		Y	3.97	67.41	16.19		150.0	
	And the second second	Z	3.86	67.16	15.86		150.0	
10450- AAC	LTE-FDD (OFDMA, 20 MHz, E-TM 3.1, Clipping 44%)	×	4.14	67,12	16.15	0.00	150.0	±9.6 %
		Y	4.20	67.25	16.28		150.0	
		Z	4.10	67.04	15,99		150.0	
10451- AAA	W-CDMA (BS Test Model 1, 64 DPCH, Clipping 44%)	X	2.45	65.46	12.35	0.00	150.0	±9.6 %
		Y	2.56	65.93	12.76		150.0	
		Z	2.35	65.03	11.91		150.0	
10456- AAB	IEEE 802.11ac WiFi (160MHz, 64-QAM, 99pc duty cycle)	X	6.45	69.52	17.52	0.00	150.0	± 9.6 %
		Y	6.40	69.35	17.50		150.0	
		Z	6.49	69.67	17.50		150.0	
10457- AAA	UMTS-FDD (DC-HSDPA)	X	3.58	65.94	15.92	0.00	150.0	±,9.6 %
		Y	3.63	66.05	16.05		150.0	
		Z	3.57	65.91	15.77		150.0	
10458- AAA	CDMA2000 (1xEV-DO, Rev. B, 2 carriers)	×	2.65	67.20	13.29	0.00	150.0	± 9.6 %
		Y	2.77	67.71	13.74		150.0	
		Z	2.45	66.19	12.51	Lucy I	150.0	
10459- AAA	CDMA2000 (1xEV-DO, Rev. B, 3 carriers)	X	4.33	68.48	16.53	0.00	150.0	±9.6 %
		Y	4.22	67.81	16.25		150.0	

10460- AAA	UMTS-FDD (WCDMA, AMR)	Х	0.82	69.31	15.66	0.00	150.0	±9.6%
		Y	0.95	71.24	16.99		150.0	
		Z	0.74	67.22	14.49		150.0	
10461- AAA	LTE-TDD (SC-FDMA, 1 RB, 1.4 MHz, QPSK, UL Subframe=2,3,4,7,8,9)	X	100.00	131.81	33.89	3.29	60.0	± 9.6 %
		Y	100.00	142.15	38.65		80.0	
		Z	100.00	134.92	35,12		80.0	
10462-	LTE-TDD (SC-FDMA, 1 RB, 1.4 MHz, 16-QAM, UL Subframe=2,3,4,7,8,9)	X	0.90	62.21	8.81	3.23	80.0	± 9.6 %
		Y	100.00	110.30	23.82		0.08	
		Z	0.87	62.36	8.52		80.0	
10463- AAA	LTE-TDD (SC-FDMA, 1 RB, 1.4 MHz. 64-QAM, UL Subframe=2,3,4,7,8,9)	×	0.71	60.00	7.04	3.23	80.0	±9.6 %
		Y	1.91	69.61	11,91		80.0	
	AND A TRANSPORT OF THE PARTY OF	Z	0.66	60.00	6.66	177	80.0	
10464- AAB	LTE-TDD (SC-FDMA, 1 RB, 3 MHz, QPSK, UL Subframe=2.3,4,7,8,9)	×	100.00	127.95	31,95	3.23	80.0	± 9.6 %
9 000		Y	100.00	139.33	37.13		80.0	
		Z	100.00	131.02	33,15		80.0	
10465-	LTE-TDD (SC-FDMA, 1 RB, 3 MHz, 16-	X	0.82	61.38	8.35	3.23	80.0	± 9.6 %
AAB	QAM. UL Subframe=2,3,4,7,8,9)		1000	37.00	4,44	2.000	6415	
	and the second s	Y	100.00	109.29	23.38		0.08	
,		Z	0.77	61.39	8.02		80.0	
10466- AAB	LTE-TDD (SC-FDMA, 1 RB, 3 MHz, 64- QAM, UL Subframe=2,3,4,7,8,9)	X	0.71	60.00	7.00	3.23	80.0	± 9.6 %
		Y	1.22	65.67	10.37		60.0	
		Z	0.67	60.00	6.62		80.0	
10467- L AAD C	LTE-TDD (SC-FDMA, 1 RB, 5 MHz, QPSK, UL Subframe=2,3,4,7,8,9)	X	100.00	128.47	32.18	3.23	80.0	± 9.6 %
	de and an administra status lates	Y	100.00	139.85	37.36		80.0	
		Z	100.00	131.59	33.40		80.0	
10468- AAD	LTE-TDD (SC-FDMA, 1 RB, 5 MHz, 16- QAM, UL Subframe=2,3,4,7,8,9)	X	0.85	61.72	8.54	3,23	80.0	± 9,6 %
1010	South or continue state to total	Y	100.00	109.79	23.59		80.0	
		Z	0.81	61.80	8:24		80.0	
10469- AAD	LTE-TDD (SC-FDMA, 1 RB, 5 MHz, 64- QAM, UL Subframe=2.3.4,7,8.9)	×	0.71	60.00	7.00	3.23	80.0	± 9.6 %
1 0 100	See and the commontor and the ferry	Y	1.26	65.97	10.50		80.0	
		Z	0.66	60.00	6.63		80.0	
10470- AAD	LTE-TDD (SC-FDMA, 1 RB, 10 MHz, QPSK, UL Subframe=2.3.4.7,8,9)	X	100,00	128.50	32.19	3.23	80.0	± 9.6 %
10.10	Great or constitute and the property	Y	100.00	139,93	37.39		80.0	
		Z	100:00	131.64	33,41		80.0	
10471- AAD	LTE-TDD (SC-FDMA, 1 RB, 10 MHz, 16- QAM, UL Subframe=2,3,4,7,8,9)	X	0.84	61.66	8.50	3.23	80.0	± 9.6 %
- A Test		Y	100.00	109.69	23.54	7	80.0	
		Z	0.80	61.73	8.19		0.08	
10472- AAD	LTE-TDD (SC-FDMA, 1 RB, 10 MHz. 64- QAM, UL Subframe=2.3.4,7,8,9)	×	0.71	60.00	6.99	3.23	0.08	±9.6 %
	400000	Y	1,24	65.80	10.41		80.0	
		Z	0.66	60.00	6.61		80.0	
10473-	LTE-TDD (SC-FDMA, 1 RB, 15 MHz,	X	100.00	128.47	32.17	3.23	80.0	±9.6 %
AAD	QPSK_UL_Subframe=2,3,4,7,8,9)	Y	100.00	139.91	37.37		80.0	
		2	100.00	131.60	33,40		80.0	
10474- AAD	LTE-TDD (SC-FDMA, 1 RB, 15 MHz, 16- QAM, UL Subframe=2,3,4,7,8,9)	X	0.84	61.63	8.49	3.23	80.0	± 9.6 %
	The same and the same and same	Y	100.00	109.69	23.54		80.0	
		2	0.80	61.70	B.18		80.0	
10475- AAD	LTE-TDD (SC-FDMA, 1 RB, 15 MHz. 64- QAM, UL Subframe=2,3,4,7,8,9)	X	0.71	60.00	6.99	3.23	80.0	±9.69
1000	Grid, Dr. Gubildhid*2,0,4.7,0,0]	Y	1.23	65.75	10,39		80.0	
_		Z	0.66	60.00	6.61		80.0	
		1 2	0.66	60.00	6.51		80.0	

10477- AAE	LTE-TDD (SC-FDMA, 1 RB, 20 MHz, 16- QAM, UL Subframe=2.3,4,7,8.9)	X	0.82	61.39	8.34	3.23	80.0	± 9.6 %
		Y	100.00	109.29	23.36		80.0	
		Z	0.77	61.40	8.01		0.08	
10478- AAE	LTE-TDD (SC-FDMA, 1 RB, 20 MHz, 64- QAM, UL Subframe=2,3,4,7,8,9)	X	0.71	60.00	6.98	3.23	80.0	± 9.6 %
		Y	1.20	65:55	10.30		0.08	
		Z	0.66	60.00	6.60		80.0	
10479- AAA	LTE-TDD (SC-FDMA, 50% RB, 1.4 MHz, QPSK, UL Subframe=2,3,4,7,8,9)	X	100.00	125.63	32,26	3.23	80.0	± 9.6 %
		Y	100,00	131.75	35.27		80.0	
		Z	100.00	127.84	33.13	Charles	80.0	
10480- AAA	LTE-TDD (SC-FDMA, 50% RB, 1.4 MHz, 16-QAM, UL Subframe=2,3.4,7,8,9)	X	19.63	91.54	20.27	3.23	80.0	± 9.6 %
		Y	100.00	115.20	27.34		80.0	
		2	100.00	108.55	24.07		80.0	
10481- AAA	LTE-TDD (SC-FDMA, 50% RB, 1.4 MHz, 64-QAM, UL Subframe=2,3,4,7,8,9)	X	3.49	72.42	13.95	3.23	80.0	± 9.6 %
		Y	100.00	111.30	25.48		80.0	
		2	5.91	77,84	15.53		80.0	
10482- AAB	LTE-TDD (SC-FDMA, 50% RB, 3 MHz, QPSK, UL Subframe=2,3,4,7,8,9)	×	1.67	65,33	11.27	2.23	80.0	± 9.6 %
		Y	2.30	68.66	13.07		80.0	
		Z	1.38	63.63	10.34		0.08	
10483- AAB	LTE-TDD (SC-FDMA, 50% RB, 3 MHz, 16-QAM, UL Subframe=2,3,4,7,8,9)	Х	1.25	60.06	7.80	2.23	80.0	±9.6 %
		Y	1.97	64.67	10.70		80.0	
		Z	1.19	60,00	7.59		80.0	-
10484- AAB	LTE-TDD (SC-FDMA, 50% RB, 3 MHz. 64-QAM, UL Subframe=2.3,4,7,8,9)	X	1.27	60.00	7.74	2.23	0.08	± 9.6 %
		Υ.	1.80	63.53	10.14		80.0	
	The second secon	Z	1.22	60.00	7.56		80.0	
10485- AAD	LTE-TDD (SC-FDMA, 50% RB, 5 MHz, QPSK, UL Subframe=2,3,4,7,8,9)	X	5.81	81.43	19.42	2.23	80.0	± 9.6 %
		Υ	6.11	82.25	20.03		80.0	
		Z	4.06	77.04	17,81		80.0	
10486- AAD	LTE-TDD (SC-FDMA, 50% RB, 5 MHz, 16-QAM, UL Subframe=2,3,4,7,8,9)	×	2.34	66.39	12.56	2.23	80.0	±9.6 %
		Y	2.71	68.04	13.57		B0.0	
		Z	2.02	64.93	11.73		80.0	
10487- AAD	LTE-TDD (SC-FDMA, 50% RB, 5 MHz, 64-QAM, UL Subframe=2,3,4,7,8,9)	×	2.25	65.64	12.18	2.23	80.0	±9.6 %
		Y	2.60	67,18	13,15		80.0	
		2	1.96	64.31	11.39		80.0	
10488- AAD	LTE-TDD (SC-FDMA, 50% RB, 10 MHz, QPSK, UL Subframe=2,3,4,7,8,9)	X	5.09	80.09	21.16	2.23	80.0	±9.6 %
		Y	5.16	80.10	21.33		80.0	
		Z	4.19	77.34	20.09		80.0	
10489- AAD	LTE-TDD (SC-FDMA, 50% RB, 10 MHz, 16-QAM, UL Subframe=2,3,4,7,8,9)	×	4.01	73.05	18.07	2.23	80.0	±9.6%
		Y	4.07	73.07	18.23		0.08	
		Z	3.64	71.61	17.45		0.08	
10490- AAD	LTE-TDD (SC-FDMA, 50% RB, 10 MHz, 64-QAM, UL Subframe=2,3,4,7,8,9)	×	3.98	72,48	17,82	2.23	80.0	±9.6 %
		Y	4.06	72.53	17.99		0.08	
		Z	3.63	71.32	17.22		80.0	
10491- AAD	LTE-TDD (SC-FDMA, 50% RB, 15 MHz, QPSK, UL Subframe=2,3,4,7,8,9)	×	4.41	75.53	19.94	2.23	80.0	±9.6 %
		Y	4.53	75.73	20.14		80.0	
		2	3.93	73.90	19.24		80.0	
10492- AAD	LTE-TDD (SC-FDMA, 50% RB, 15 MHz. 16-QAM, UL Subframe=2,3,4,7,8,9)	X	4.05	71.20	18.08	2.23	0.08	±9.6 %
		Y	4.14	71.29	18.22		80.0	

ES3DV2-	SN:3019
_	

10493- AAD	LTE-TDD (SC-FDMA, 50% RB, 15 MHz, 64-QAM, UL Subframe=2,3,4,7,8,9)	X	4.07	70.90	17.94	2.23	80.0	±9.6%
		Y	4.15	71.00	18.07		0.08	
		Z	3.82	70.11	17.49		80.0	
10494- AAE	LTE-TDD (SC-FDMA, 50% RB, 20 MHz, QPSK, UL Subframe=2,3,4,7,8,9)	×	4.91	77,32	20.61	2.23	80.0	± 9,6 %
		- Y	5.04	77.50	20.80		80.0	
		2	4.30	75.42	19.85		80.0	
10495- AAE	LTE-TDD (SC-FDMA, 50% RB, 20 MHz, 16-QAM, UL Subframe=2,3,4,7,8,9)	X	4.09	71.47	18.41	2.23	80.0	±9.6 %
		Y	4.17	71.55	18.53		80.0	
		Z	3.83	70.60	17.95		80.0	
10496- AAE	LTE-TDD (SC-FDMA, 50% RB, 20 MHz, 64-QAM, UL Subframe=2,3,4,7,8,9)	Х	4.13	71.08	18.26	2.23	80.0	± 9.6 %
		Y	4.21	71.17	18.38		80.0	
		Z	3.88	70.29	17.84		80.0	
10497- AAA	LTE-TDD (SC-FDMA, 100% RB, 1,4 MHz, QPSK, UL Subframe=2,3,4,7,8,9)	X	0.96	60.00	6.99	2.23	80,0	± 9.6 %
		Y	0.98	60.00	7.40		80.0	
		Z	0.92	60.00	6.79	C	80.0	-
10498- AAA	LTE-TDD (SC-FDMA, 100% RB, 1.4 MHz, 16-QAM, UL Subframe=2,3,4,7.8,9)	Х	1,14	60.00	5.73	2.23	80.0	19.6 %
		Y	1.15	60.00	6.09		B0.0	
		2	1.11	60.00	5.47		80.0	
10499- AAA	LTE-TDD (SC-FDMA, 100% RB, 1.4 MHz, 64-QAM, UL Subframe=2.3.4,7.8.9)	X	1.17	60.00	5.57	2.23	0.08	± 9.6 %
	Caracina and Antique	Y	1.18	60.00	5.92	-	80.0	
		Z	1.15	60.00	5.29		80.0	
10500- AAB	LTE-TDD (SC-FDMA, 100% RB, 3 MHz, QPSK, UL Subframe=2,3,4,7,8,9)	X	5.67	81,49	20.32	2.23	B0.0	±9.6 %
		Y	5.74	81.66	20,65		80.0	
		2	4.28	77.81	18.94		80.0	
10501- AAB	LTE-TDD (SC-FDMA, 100% RB, 3 MHz, 16-QAM, UL Subframe=2,3,4.7.8.9)	X	3.25	70,19	15.15	2.23	80.0	± 9.6 %
		Y	3.52	71,13	15.78		0.08	
	Andrew Control of the	Z	2.82	68.60	14.33		80.0	
10502- AAB	LTE-TDD (SC-FDMA, 100% RB, 3 MHz, 64-QAM, UL Subframe=2,3,4,7,8,9)	X	3.16	69.49	14.76	2.23	0.08	± 9.6 %
		Y	3.44	70.48	15.41		80.0	
		Z	2.76	67.99	13.96		0.08	
10503- AAD	LTE-TDD (SC-FDMA, 100% RB, 5 MHz, QPSK, UL Subframe=2,3,4,7,8,9)	X	4.96	79.69	20.99	2.23	80.0	±9.6 %
		Y	5.06	79.77	21.19		80.0	
		Z	4.10	76.98	19.93		80.0	
10504- AAD	LTE-TDD (SC-FDMA, 100% RB, 5 MHz, 16-QAM, UL Subframe=2,3,4,7,8,9)	X	3.96	72.85	17.97	2.23	0.08	±9.6 %
		Y	4.04	72.91	18.14		0.08	
		Z	3.60	71.62	17,35		80.0	
10505- AAD	LTE-TDD (SC-FDMA, 100% RB, 5 MHz, 64-QAM, UL Subframe=2.3,4,7,8,9)	X	3.94	72.31	17.73	2.23	80.0	± 9.6 %
		Y	4.03	72.40	17.91		80.0	
		Z	3.60	71.15	17.13	2.25	80.0	
10506- AAD	LTE-TDD (SC-FDMA, 100% RB, 10 MHz, QPSK, UL Subframe=2,3,4,7,8,9)	X	4,85	77.09	20.51	2.23	80.0	±9.6 %
		Y	4.98	77.30	20.71		0.08	
		Z	4.25	75.22	19.75		80.0	
10507- AAD	LTE-TDD (SC-FDMA, 100% RB, 10 MHz, 16-QAM, UL Subframe=2.3,4,7,8,9)	X	4.07	71.38	18.36	2.23	80.0	± 9.6 %
		Y	4.16	71.48	18.49		80.0	

1050B- AAD	LTE-TDD (SC-FDMA, 100% RB, 10 MHz, 64-QAM, UL Subframe=2,3,4,7,8,9)	X	4.11	70.98	18.20	2.23	0.08	± 9.6 %
		Y	4.19	71.08	18.33		80.0	
		Z	3.86	70.19	17.78		0.08	
10509- AAD	LTE-TDD (SC-FDMA, 100% RB, 15 MHz, QPSK, UL Subframe=2,3,4,7,8,9)	Х	4.80	74.18	19.50	2.23	0,08	±9.6 %
		Y	4.92	74:37	19.67		80.0	
		Z	4.40	73.00	18.99		80.0	
10510- AAD	LTE-TDD (SC-FDMA, 100% RB, 15 MHz, 16-QAM, UL Subframe=2,3,4,7,8,9)	×	4.38	70,21	18.17	2.23	80.0	± 9.6 %
		Y	4.48	70.36	18.31		80.0	
	A STATE OF THE PARTY OF THE PAR	12	4.17	69.55	17.82		80.0	
10511- AAD	LTE-TDD (SC-FDMA, 100% RB, 15 MHz, 64-QAM, UL Subframe=2,3,4,7,8,9)	X	4,44	69.97	18.09	2.23	80.0	±9.6 %
		Y	4.54	70.12	18.23		80.0	
		Z	4.23	69.36	17.75		80.0	
10512-	LTE-TDD (SC-FDMA, 100% RB, 20	X	5.12	75.85	20.03	2.23	80.0	± 9.6 %
AAE	MHz, QPSK, UL Subframe=2,3,4,7,8,9)	Y	5.25	76.05	20.20	CITA	80.0	-2.4
		Z	4.61	74,40	19.43		80.0	-
10513- AAE	LTE-TDD (SC-FDMA, 100% RB, 20 MHz, 16-QAM, UL Subframe=2,3,4,7,8,9)	X	4.29	70.38	18.28	2.23	80.0	±9.6 %
		Y	4.39	70.55	18,43		80.0	
		Z	4.07	69.67	17.91		80.0	
10514- AAE	LTE-TDD (SC-FDMA, 100% RB, 20 MHz, 64-QAM, UL Subframe=2.3,4,7.8,9)	Х	4,31	69,92	18.12	2.23	0.08	±9.6 %
		Y	4.40	70.08	18.26		80.0	
		Z	4.10	69.28	17.77		0.08	
10515- AAA	IEEE 802.11b WiFi 2.4 GHz (DSSS, 2 Mbps, 99pc duty cycle)	X	0.89	63,54	14.50	0.00	150.0	± 9.6 %
		Y	0.94	64.02	14,97		150.0	
		2	0.89	63,10	14.03		150.0	
10516- AAA	IEEE 802.11b WiFi 2.4 GHz (DSSS, 5.5 Mbps, 99pc duty cycle)	X	0.63	73,54	17.73	0,00	150.0	± 9.6 %
		Y.	0.85	77,87	20.24		150.0	
		Z	0.50	68.63	15.41		150.0	
10517- AAA	IEEE 802.11b WiFi 2.4 GHz (DSSS, 11 Mbps, 99pc duty cycle)	Х	0.73	65.48	15.07	0.00	150.0	±9.6 %
		Y	0.80	66.38	15.85		150.0	
		Z	0.72	64.47	14,31		150.0	
10518+ AAB	IEEE 802.11a/h WiFi 5 GHz (OFDM, 9 Mbps, 99pc duty cycle)	X	4.14	67.16	16.15	0.00	150.0	±9.6 %
		Y	4.20	67.29	16,29		150.0	
10010	WER DOO AL A MINE	Z	4.10	67.09	16.00	200	150.0	
10519- AAB	IEEE 802.11a/h WiFi 5 GHz (OFDM, 12 Mbps, 99pc duty cycle)	×	4.26	67.30	16.23	0.00	150.0	±9,6 %
		Y	4.32	67.42	16.36		150.0	
10600	IEEE 000 that there is not to be the	Z	4.22	67.22	16.07	20.00	150.0	
10520- AAB	IEEE 802.11a/h WiFi 5 GHz (OFDM, 18 Mbps, 99pc duty cycle)	×	4.12	67.21	16.14	0.00	150.0	€ 9.6 %
		Y	4.18	67.34	16.28		150.0	
10521- AAB	IEEE 802.11a/h WiFl 5 GHz (OFDM, 24 Mbps, 99pc duty cycle)	X	4.08 4.05	67.13 67.13	15.98 16.10	0.00	150.0 150.0	± 9.6 %
-MD	maps, sape duty cycle)	Y	4.11	67.26	16.24		150.0	
		Z	4.01	67.03	15.93		150.0	
10522- AAB	IEEE 802.11a/h WiFi 5 GHz (OFDM, 36 Mbps, 99pc duty cycle)	X	4.08	67.17	16.14	0.00	150.0	± 9.6 %
THE STATE OF THE S	maps, sopularly cyan)	Y	4.14	67.31	16.28		150.0	
		2	4.03	67.05	15.96		150.0	
		-	41122	OT US	10.00		750,0	

10523- AAB	IEEE 802.11a/h WiFi 5 GHz (OFDM, 48 Mbps, 99pc duty cycle)	X	4.05	67.38	16.19	0,00	150.0	±9.6 %
V 144	maps, cops doly ofolo)	Y	4.12	67.52	16.33		150.0	
		Z	4.01	67.29	16.03		150.0	
10524- AAB	IEEE 802.11a/h WiFi 5 GHz (OFDM, 54 Mbps, 99pc duty cycle)	X	4.05	67.25	16.21	0,00	150.0	± 9.6 %
		Y	4.11	67.39	16.35		150.0	
		2	4.00	67.15	16.04		150.0	
10525- AAB	IEEE 802.11ac WiFi (20MHz, MCS0, 99pc duty cycle)	Х	4.12	66.42	15.87	0.00	150.0	± 9.6 %
		Y	4.18	66.55	16.00		150.0	
	Tarrest Commence of the Commen	Z	4.08	66.34	15.71		150.0	
10526- AAB	IEEE 802:11ac WiFi (20MHz, MCS1, 99pc duty cycle)	X	4.20	66.62	15.96	0.00	150.0	± 9.6 %
		Y	4.27	66.76	16.09		150.0	
	The state of the s	Z	4.15	66.52	15.79		150,0	-
10527- AAB	IEEE 802.11ac WiFi (20MHz, MCS2, 99pc duty cycle)	×	4.15	66.61	15,90	0.00	150.0	±9.6%
		Y	4.21	66.75	16.04		150.0	
		Z	4.10	66.51	15.74		150.0	
10528- AAB	IEEE 802.11ac WiFi (20MHz, MC\$3, 99pc duty cycle)	X	4.16	66.61	15.93	0.00	150.0	± 9.6 %
		Y	4.22	66.75	16.07		150.0	
		Z	4.11	66.51	15.76		150.0	-
10529- AAB	IEEE 802,11ac WIFI (20MHz, MCS4, 99pc duty cycle)	X	4.16	66.61	15.93	0.00	150.0	±9.6 %
		Y	4.22	66.75	16.07		150.0	
		Z	4.11	66.51	15.76	10000	150.0	
10531+ AAB	IEEE 802.11ac WiFi (20MHz, MCS6, 99pc duty cycle)	X	4.11	66.58	15.88	0.00	150.0	± 9.6 %
		Y	4.17	66.72	16.02		150.0	
		Z	4.06	66.47	15.71		150.0	
10532- AAB	IEEE 802.11ac WiFi (20MHz, MCS7, 99pc duty cycle)	X	4.01	66.45	15.81	0.00	150.0	± 9.6 %
11110	Superant Stand	Y	4.07	66.59	15,95		150.0	
		2	3.96	66.35	15.65		150.0	
10533- AAB	IEEE 802,11ac WiFi (20MHz, MCSB, 99pc duty cycle)	X	4.16	66.72	15.94	0,00	150.0	± 9.6 %
10.00	ocporatify afecty	Y	4.22	66,86	16.08		150.0	
		2	4.11	66.61	15.77		150.0	
10534- AAB	IEEE 802 11ac WiFi (40MHz, MCS0, 99pc duty cycle)	X	4.75	66.52	16.05	0.00	150.0	± 9.6 %
1 10 100	ocho ani) ojenoj	V	4.81	66,64	16.16		150.0	
		Z	4.71	66,44	15.91		150.0	
10535- AAB	IEEE 802,11ac WiFi (40MHz, MCS1, 99pc duty cycle)	X	4.78	66.63	16.11	0.00	150.0	± 9.6 %
		Y	4.84	66.75	16.22		150.0	
		Z	4.74	66.54	15.96		150.0	
10536- AAB	IEEE 802.11ac WIFI (40MHz, MCS2, 99pc duty cycle)	X	4.68	66.60	16.07	0.00	150.0	± 9.6 %
		Y	4.73	66.73	16.19		150.0	
-		Z	4.63	66.52	15.93		150.0	
10537- AAB	IEEE 802.11ac WiFi (40MHz, MCS3, 99pc duty cycle)	X	4.77	66.73	16.14	0.00	150.0	± 9.6 %
		Y	4.83	66.85	16.25		150.0	
		Z	4.72	66.63	15.99		150.0	
1053B- AAB	IEEE 802.11ac WiFi (40MHz, MCS4, 99pc duty cycle)	×	4.79	66.55	16.08	0.00	150.0	± 9.6 %
		Y	4.85	66.67	16.20		150.0	
		12	4.75	66.46	15,94		150.0	
10540- AAB	IEEE 802.11ac WiFi (40MHz, MCS6, 99pc duty cycle)	X	4.73	66.52	16.09	0.00	150.0	±9.6 %
land in the	3-12-20-20-21	Y	4.79	66.64	16,21		150.0	
		Z	4.69	66.43	15.95		150.0	

10541- AAB	IEEE 802.11ac WiFi (40MHz, MCS7, 99pc duty cycle)	×	4.73	66.49	16.05	0.00	150.0	± 9.6 %
		Y	4.79	66.60	16.16		150.0	
-		Z	4.69	66.41	15,91		150.0	
10542- AAB	IEEE 802.11ac WiFi (40MHz, MCS8, 99pc duty cycle)	X	4.87	66.56	16.10	0.00	150.0	± 9.6 %
	190001	Y	4.93	66.68	16.22	-	150.0	
	The second secon	Z	4.83	66.49	15.97		150.0	
10543- AAB	IEEE 802.11ac WIFI (40MHz, MCS9, 99pc duty cycle)	×	4.95	66,68	16.20	0.00	150.0	± 9.6 %
		Y	5.00	66.80	16.31		150.0	
		Z	4.89	66.58	16.05		150.0	
10544- AAB	IEEE 802.11ac WiFi (80MHz, MCS0, 99pc duty cycle)	×	5.13	66.53	16.04	0.00	150.0	± 9.6 %
	Value I are an area and a second	Y	5,19	66,64	16.15		150.0	
		Z	5,10	66,46	15.91		150.0	
10545- AAB	IEEE 802.11ac WiFi (80MHz, MCS1, 99pc duty cycle)	×	5.32	67.06	16.27	0.00	150.0	±9.6 %
		Y	5.37	67.18	16.39		150.0	
		-2	5.26	66.93	16.12		150.0	
10546- AAB	IEEE 802.11ac WiFi (80MHz, MCS2, 99pc duty cycle)	×	5,16	66.63	16.06	0.00	150.0	±9.6 %
		Y	5.21	66.74	16.17		150.0	
		Z	5.12	66.56	15.93		150.0	
10547- AAB	IEEE 802.11ac WiFi (80MHz, MCS3, 99pc duty cycle)	×	5.32	67.06	16.27	0.00	150.0	±9.6 %
		Y	5.37	67.16	16.38		150.0	
	The state of the s	Z	5.27	66.95	16.13		150.0	
10548- AAB	IEEE 802.11ac WiFi (80MHz, MCS4, 99pc duty cycle)	×	5.33	67.26	16.36	0.00	150.0	± 9.6 %
		Y	5.39	67,41	16.48		150.0	
	The state of the s	Z	5.26	67.08	16.18		150.0	
10550- AAB	JEEE 802.11ac WiFi (80MHz, MCS6, 99pc duty cycle)	X	5.31	67.19	16.36	0.00	150.0	±9.6%
		Y	5.36	67.30	16.47		150.0	
		Z	5.26	67.08	16.21		150.0	
10551- AAB	IEEE 802.11ac WiFi (80MHz, MCS7, 99pc duty cycle)	X	5,13	66.55	16,00	0.00	150.0	±9.6 %
		Y	5.18	66.66	16.11		150.0	
		Z	5.09	66.49	15.88		150.0	
10552- AAB	IEEE 802.11ac WiFi (80MHz, MCS8, 99pc duty cycle)	×	5.13	68.67	16.05	0.00	150.0	±9.6 %
	CA 28 V2	Y	5.19	66.78	15.16		150.0	
		Z	5.09	66.61	15.93		150.0	
10553- AAB	IEEE 802.11ac WiFi (80MHz, MCS9, 99pc duty cycle)	X	5.17	66.57	16,03	0.00	150.0	±9.6 %
		Y	5.23	66.69	16.14		150.0	-
		Z	5.14	66.52	15.91		150.0	
10554- AAC	IEEE 802.11ac WiFi (160MHz, MCS0, 99pc duty cycle)	×	5.59	66,85	16.12	0,00	150,0	± 9.6 %
		Y	5.64	66,96	16.23		150.0	
		Z	5.55	66.79	16.00		150.0	
10555- AAC	IEEE 802.11ac WIFi (160MHz, MCS1, 99pc duty cycle)	×	5.66	67.06	16.21	0.00	150,0	± 9,6 %
		Y	5,71	67.17	16.32		150.0	
-		Z	5.62	66.97	16.09		150.0	
10556- AAC	IEEE 802.11ac WiFi (160MHz, MCS2, 99pc duty cycle)	X	5.73	67.28	16.32	0.00	150.0	± 9.6 %
		Y	5.79	67.40	16.43		150.0	
	A Company of the Comp	Z	5.68	67.17	16.18		150.0	
10557- AAC	IEEE 802.11ac WiFi (160MHz, MCS3, 99pc duty cycle)	X	5.65	67.02	16.20	0.00	150.0	± 9.6 %
	200000000000000000000000000000000000000	Y	5.70	67.14	16.31		150.0	
		Z	5.61	66.94	16.08	_	150.0	

ES3DV2-SN:3019

10558- AAC	IEEE 802.11ac WiFi (160MHz, MCS4, 99pc duty cycle)	X	5.62	66.96	16.19	0.00	150.0	±9.6 %
240	superdity dyang	Y	5.67	67.08	16.30		150.0	
	The state of the s	Z	5.57	66.88	16.06	1	150.0	
10560- AAC	IEEE 802.11ac WiFi (160MHz, MGS6, 99pc duty cycle)	×	5.65	66.95	16.22	0.00	150.0	± 9.6 %
		Y	5.71	67.07	16.33		150.0	
		Z	5.61	66.87	16.10	-	150.0	-
10561- AAC	IEEE 802.11ac WiFi (160MHz, MCS7, 99pc duty cycle)	X	5.60	66.94	16.24	0.00	150.0	± 9.6 %
		Y	5.65	67.07	16.36		150.0	
		Z	5.55	66.86	16.11		150.0	
10562- AAC	IEEE 802.11ac WiFi (160MHz, MCS8, 99pc duty cycle)	X	5.63	67.07	16.31	0.00	150.0	± 9.6 %
		Y	5.69	67.19	16.42		150.0	
	The state of the s	Z	5.59	66.99	16.18		150.0	
10563- AAC	IEEE 802.11ac WiFi (160MHz, MCS9, 99pc duty cycle)	X	5.78	67.23	16.36	0.00	150.0	±9.6 %
		Y	5.83	67.32	16.46		150.0	
		Z	5,76	67.23	16.28		150.0	
10564- AAA	IEEE 802.11g WiFi 2.4 GHz (DSSS- OFDM, 9 Mbps, 99pc duty cycle)	Х	4.46	67.18	16.31	0,46	150.0	± 9.6 %
		Y	4.52	67.32	16.46		150.0	
		Z	4.42	67.11	16.17		150.0	
10565- AAA	IEEE 802.11g WiFi 2.4 GHz (DSSS- OFDM, 12 Mbps, 99pc duty cycle)	×	4.63	67.58	16.63	0.46	150.0	±9.6 %
		Y	4.69	67.69	16.75		150.0	
		Z	4.59	67.52	16.49		150,0	
10566+ AAA	IEEE 802.11g WiFi 2.4 GHz (DSSS- OFDM, 18 Mbps, 99pc duty cycle)	×	4.47	67.37	16.42	0.46	150.0	± 9.6 %
		Y	4.54	67.50	16.57		150.0	
		Z	4,43	67.29	16.28		150.0	
10567- AAA	IEEE 802.11g WIFI 2.4 GHz (DSSS- OFDM, 24 Mbps, 99pc duty cycle)	X	4.52	67.79	16.83	0.46	150.0	± 9.6 %
		Y	4.57	67.86	16.92		150.0	
		Z	4.48	67,72	16.69		150.0	
10568- AAA	IEEE 802.11g WiFi 2.4 GHz (DSSS- OFDM, 36 Mbps, 99pc duty cycle)	X	4.34	66,96	16.07	0.46	150.0	± 9.6 %
		Y.	4.41	67.16	16.26		150.0	
		Z	4.29	66.85	15.90		150.0	
10569- AAA	IEEE 802.11g WiFi 2.4 GHz (DSSS- OFDM, 48 Mbps, 99pc duty cycle)	×	4.53	68.16	17:05	0.46	150.0	±9.6 %
1001	Cr pini de mener espe and oferer	Y	4.58	68.21	17.13		150.0	
		Z	4.49	68.10	16.91		150.0	L
10570- AAA	IEEE 802.11g WiFi 2.4 GHz (DSSS- OFDM, 54 Mbps, 99pc duty cycle)	X	4.49	67.82	16.87	0,46	150.0	±9.6%
		Y	4.55	67.90	16.97		150.0	
		Z	4,45	67.74	16.72		150.0	-
10571- AAA	IEEE 802.11b WiFi 2.4 GHz (DSSS, 1 Mbps, 90pc duty cycle)	X	1.16	65.70	15,86	0.46	130.0	± 9.6 %
		Y	1.22	66.16	16.29		130.0	
		Z	1.13	64.93	15.27		130.0	100
10572- AAA	IEEE 802.11b WiFi 2.4 GHz (DSSS, 2 Mbps, 90pc duty cycle)	X	1.18	66.44	16.31	0.46	130.0	± 9.6 %
		Y	1.24	66.88	16.72		130.0	
	The second second second	Z	1.14	65,55	15.67		130.0	
10573- AAA	IEEE 802.11b WiFi 2.4 GHz (DSSS, 5.5 Mbps, 90pc duty cycle)	X	15.28	116.08	30.90	0.46	130.0	19,6%
-0.00		Y	37.29	132.13	35.54	1	130.0	
_		2	2.39	87.75	23.05	-	130.0	
10574- AAA	IEEE 802.11b WiFi 2.4 GHz (DSSS, 11 Mbps, 90pc duty cycle)	X	1.45	74.49	20.17	0.46	130.0	± 9.6 %
	Walter Sales and alleri	Y	1.51	74.69	20.49		130.0	
		Z	1.27	71.67	18.75		130.0	_

10575- AAA	OFDM, 6 Mbps, 90pc duty cycle)	×	4.27	67.06	16,39	0.46	130.0	± 9.6 %
		·Y	4,33	67.20	16.53		130.0	
_	Land to the second seco	Z	4.23	66.99	16.23	1	130.0	
10576- AAA	IEEE 802.11g WiFi 2.4 GHz (DSSS- OFDM, 9 Mbps, 90pc duty cycle)	×	4.31	67.33	16.51	0.46	130.0	± 9.6 %
		Y	4.37	67.44	16,64		130.0	
	Control of the Contro	Z	4.26	67.25	16.36		130.0	
10577- AAA	OFDM, 12 Mbps, 90pc duty cycle)	X	4.44	67.51	16.64	0.46	130.0	± 9.6 %
		Y	4.50	67.62	16.76		130.0	
		Z	4.39	67.44	16,49		130.0	
10578- AAA	IEEE 802,11g WiFi 2.4 GHz (DSSS- OFDM, 18 Mbps, 90pc duty cycle)	X	4.36	67.69	16.78	0.46	130.0	± 9.6 %
		Y	4.41	67.76	16.87		130.0	
	The second secon	Z	4.32	67,61	16.63		130.0	
10579- AAA	IEEE 802.11g WiFi 2.4 GHz (DSSS- OFDM, 24 Mbps, 90pc duty cycle)	X	4.10	66.72	15.92	0.46	130.0	± 9.6 %
		Y	4.17	66,93	16.12		130.0	
		Z	4.05	66.61	15.75		130.0	
10580- AAA	IEEE 802.11g WiFi 2.4 GHz (DSSS- OFDM, 36 Mbps, 90pc duty cycle)	х	4.11	66,69	15.89	0.46	130.0	± 9.6 %
		Y	4.18	66.91	16.09		130.0	
		Z	4.05	66.55	15.69		130.0	
10581- AAA	IEEE 802.11g WiFi 2.4 GHz (DSSS- OFDM, 48 Mbps, 90pc duty cycle)	X	4.30	67.88	16.81	0.46	130.0	± 9.6 %
		Y	4.35	67.96	16.92		130.0	
		Z	4.25	67.78	16.65		130.0	
10582- AAA	IEEE 802.11g WiFi 2.4 GHz (DSSS- OFDM, 54 Mbps, 90pc duty cycle)	×	4,01	66.47	15.69	0.46	130.0	± 9.6 %
		Y	4.09	66.72	15.92		130.0	
		Z	3.96	66.34	15.50		130.0	
10583- AAB	IEEE 802,11a/h WiFi 5 GHz (OFDM, 6 Mbps, 90pc duty cycle)	X	4.27	67.06	16.39	0.46	130.0	±9.6 %
		Y	4.33	67.20	16.53		130.0	
	The same of the sa	Z	4.23	66.99	16.23		130.0	
10584- AAB	IEEE 802.11a/h WiFi 5 GHz (OFDM, 9 Mbps, 90pc duty cycle)	Х	4.31	.67.33	16.51	0.46	130.0	± 9.6 %
		Y	4.37	67.44	16.64		130.0	
	The second secon	2	4.26	67.25	16.36		130.0	
10585- AAB	IEEE 802.11a/h WiFi 5 GHz (OFDM, 12 Mbps, 90pc duty cycle)	Х	4.44	67:51	16.64	0.46	130.0	± 9.6 %
		Y	4.50	67.62	16.76		130.0	
		Z	4.39	67.44	16.49		130.0	
10586- AAB	IEEE 802.11a/h WiFi 5 GHz (OFDM, 18 Mbps, 90pc duty cycle)	X	4.36	67.69	16.78	0.46	130.0	±9.6 %
		Y	4.41	67.76	16.87		130,0	
		Z	4.32	67.61	16.63		130.0	
10587- AAB	IEEE 802.11a/h WiFi 5 GHz (OFDM, 24 Mbps, 90pc duty cycle)	×	4.10	66,72	15.92	0.46	130.0	± 9.6 %
		Y	4.17	66.93	16.12		130.0	
		Z	4.05	66.61	15.75		130.0	
10588- AAB	IEEE 802,11a/h WiFi 5 GHz (OFDM, 36 Mbps. 90pc duty cycle)	Х	4.11	66.69	15.89	0.46	130.0	±9.6 %
		Y	4.18	66.91	16.09		130.0	
		Z	4.05	66.55	15.69		130.0	
10589- AAB	IEEE 802.11a/h WiFi 5 GHz (OFDM, 48 Mbps, 90pc duty cycle)	Х	4.30	67.88	16.81	0.46	130.0	±9.6%
		Y	4.35	67.96	16.92	_	130.0	
		Z	4.25	67.78	16.65		130.0	
10590- AAB	IEEE 802.11a/h WiFi 5 GHz (OFDM: 54 Mbps, 90pc duty cycle)	Х	4.01	66.47	15.69	0.46	130.0	±9.6 %
		Y	4.09	66.72	15.92		130.0	

10591- AAB	IEEE 802.11n (HT Mixed, 20MHz, MCS0, 90pc duty cycle)	X	4.43	67.18	16.55	0.46	130.0	± 9.6 %
WILL.	model, sopo any systey	Y	4.49	67.29	16.68		130.0	
		Z	4,39	67.12	16.41		130.0	
10592- AAB	IEEE 802.11n (HT Mixed, 20MHz, MCS1, 90pc duty cycle)	×	4.52	67.42	16.68	0.46	130.0	±9.6 %
		Y	4.58	67.53	16.78		130.0	
		Z	4.48	67.35	16.51		130.0	
10593- AAB	IEEE 802.11n (HT Mixed, 20MHz, MCS2, 90pc duty cycle)	×	4.45	67.30	16.51	0.46	130.0	±9.6 %
	model major and signal,	Y	4.51	67.43	16.65		130.0	
		Z	4.40	67.23	16.36		130.0	
10594- AAB	IEEE 802.11n (HT Mixed, 20MHz, MCS3, 90pc duty cycle)	×	4.50	67.49	16.69	0.46	130.0	± 9.6 %
70162	mood, depo daily dyardy	Y	4.56	67.59	16.81		130.0	
		Z	4.46	67.41	16.54		130.0	
10595-	IEEE 802.11n (HT Mixed, 20MHz,	X	4.47	67.48	16.61	0.46	130.0	± 9.6 %
AAB	MCS4, 90pc duty cycle)			77.79	27.79	0.40	455	2 0.0 %
		Y	4.53	67.60	16.74		130.0	
-		Z	4.42	67.40	16.45		130.0	
10596- AAB	IEEE 802.11n (HT Mixed, 20MHz, MCS5, 90pc duty cycle)	X	4.39	67.39	16.57	0.46	130.0	±9.6 %
		Y	4.45	67.52	16.71		130.0	
		Z	4.33	67.28	16.41		130.0	1
10597- AAB	IEEE 802.11n (HT Mixed, 20MHz, MCS6, 90pc duty cycle)	X	4.35	67.24	16.40	0.46	130.0	± 9.6 %
14.00	model supposely systey	Y	4.41	67.39	16.55		130.0	
		Z	4.30	67.15	16.24		130.0	
1059B- AAB	IEEE 802.11n (HT Mixed, 20MHz, MCS7_90pc duty cycle)	X	4.36	67.56	16.72	0.46	130.0	± 9.6 %
JU15	INCST. SUPC duty Cycle)	Y	4.42	67.64	16.83		130.0	
		Z	4.32	67.48	16.57		130.0	
VICE NAME	Marie San Ad Marie A and Ma				17.13	0.10	130.0	-0.00
10599- AAB	IEEE 802.11n (HT Mixed, 40MHz, MCS0, 90pc duty cycle)	X	5.28	68,07		0.46	100,400,	± 9.6 %
		Y	5.31	68.10	17.21		130.0	-
		- Z	5.25	68.02	17.00		130.0	
10600- AAB	IEEE 802.11n (HT Mixed, 40MHz, MCS1, 90pc duty cycle)	×	5.26	68.02	17.07	0.46	130.0	± 9,6 %
		Y	5.32	68.16	17.21		130.0	
		Z	5.18	67.83	16.88		130.0	
10601- AAB	IEEE 802.11n (HT Mixed, 40MHz, MCS2, 90ec duty cycle)	×	5,19	67.88	17.02	0.46	130.0	± 9.6 3
7 0 100	mode, cope any ajoo,	Y.	5.24	68.00	17.15		130.0	
		Z	5.13	67.77	16.87		130.0	
10602- AAB	IEEE 802.11n (HT Mixed, 40MHz, MCS3, 90pc duty cycle)	X	5.23	67.74	16.87	0.46	130.0	± 9.6 %
	THE REAL PROPERTY.	Y	5.29	67.89	17.01		130.0	
		Z	5.16	67.59	16.70		130.0	
10603- AAB	IEEE 802.11n (HT Mixed, 40MHz, MCS4, 90pc duty cycle)	X	5,22	67.79	17.04	0.46	130.0	± 9.6 9
, , , , ,	moon sope day eyeler	Y	5.28	67,91	17.16		130.0	
		Z	5.16	67.66	16.88		130.0	
10604-	ACCE ON AL- BITAE-A ANDI-	X	5.14	67.45	16.84	0.46	130.0	±9.65
10604+ AAB	tEEE 802.11n (HT Mixed, 40MHz, MCS5, 90pc duty cycle)			JAN 199	1000	0.46	130.0	29.0
		Y	5.19	67.55	16.95			
-		Z	5.09	67.38	16.70	16.17	130.0	. 0.00
10605- AAB	JEEE 802.11n (HT Mixed, 40MHz. MCS6, 90pc duty cycle)	×	5.18	67.64	16.94	0.46	130.0	± 9.6 5
		Y	5.24	67.79	17.08		130.0	
	The second secon	Z	5.12	67.50	16.77	-	130.0	
10606- AAB	IEEE 802.11n (HT Mixed, 40MHz, MCS7, 90pc duty cycle)	X	5.10	67.52	16.72	0.46	130.0	± 9.6 5
		· Y	5.15	67.65	16.86		130.0	
		- Y	3.13	07.00	10.00		1,200,0	

AAB 90pc 10609- IEEE AAB 90pc 10610- AB 90pc 10611- IEEE AAB 90pc 10612- AB 90pc 10613- IEEE AAB 90pc 10614- AB 90pc 10616- AB 90pc 10616- AB 90pc 10617- AB 90pc 10617- AB 90pc 10618- AB 90pc 10618- AB 90pc 10618- AB 90pc 10619- AB 90pc	E 802.11ac WiFi (20MHz, MCS1, c duty cycle) E 802.11ac WiFi (20MHz, MCS2, c duty cycle) E 802.11ac WiFi (20MHz, MCS3, c duty cycle)	Y Z X Y Z X	4.34 4.24 4.39 4.45 4.34 4.29 4.36	66.66 66.47 66.80 66.92 66.71 66.63	16.33 16.06 16.33 16.46 16.18	0.46	130.0 130.0 130.0	±9.6%
AAB 90pc 10609- AAB 90pc 10610- AAB 90pc 10611- 10611- AAB 90pc	E 802.11ac WiFi (20MHz, MCS2, c duty cycle) E 802.11ac WiFi (20MHz, MCS2, c duty cycle)	Y Z X	4.39 4.45 4.34 4.29	66.80 66.92 66.71	16.33 16.46 16.18	0.46		±9.6%
AAB 90pc 10609- 10609- 10610- 10610- 10611- 10611- 10611- 10612- 10612- 10613- 10613- 10614- 10614- 10615- 10615- 10616- 10616- 10616- 10616- 10616- 10617- 10618-	E 802.11ac WiFi (20MHz, MCS2, c duty cycle) E 802.11ac WiFi (20MHz, MCS2, c duty cycle)	Y Z X	4,45 4,34 4,29	66.92 66.71	16.46 16.1B	0.46	130.0	+9.6%
AAB 90pc 10610- 10611- 1EEE AAB 90pc 10616- 10616- 1EEE AAB 90pc 10616- 10616- 16EE AAB 90pc 10620- 16EE AAB 90pc	c duty cycle) E 802.11ac WiFi (20MHz, MCS3, c duty cycle)	X Y Z	4.34 4.29	66.71	16.1B			- 2,2
AAB 90pc 10610- 10611- 1EEE AAB 90pc 10613- 16EEE AAB 90pc 10613- 16EEE AAB 90pc 10616- 16EEE AAB 90pc 10618-	c duty cycle) E 802.11ac WiFi (20MHz, MCS3, c duty cycle)	Y	4.29				130.0	
AAB 90pc 10610- 1EEE 90pc 10611- 1EEE 90pc 10613- 1EEE 90pc 10613- 1EEE 90pc 10613- 16616- 16	c duty cycle) E 802.11ac WiFi (20MHz, MCS3, c duty cycle)	Y	1	66.63	7 - 7 -		130.0	
AAB 90pc 10611- IEEE AAB 90pc 10613- IEEE AAB 90pc 10614- IEEE AAB 90pc 10616- IEEE AAB 90pc 10616- IEEE AAB 90pc 10617- IEEE AAB 90pc 10618- IEEE AAB 90pc 10618- IEEE AAB 90pc 10619- IEEE AAB 90pc	c duty cycle)	Z	4.36		16.15	0.46	130.0	± 9.6 %
AAB 90pc 10611- IEEE AAB 90pc 10613- IEEE AAB 90pc 10614- IEEE AAB 90pc 10616- IEEE AAB 90pc 10616- IEEE AAB 90pc 10617- IEEE AAB 90pc 10618- IEEE AAB 90pc 10618- IEEE AAB 90pc 10619- IEEE AAB 90pc	c duty cycle)			66.77	16.28		130.0	
AAB 90pc 10611- IEEE AAB 90pc 10613- IEEE AAB 90pc 10614- IEEE AAB 90pc 10616- IEEE AAB 90pc 10616- IEEE AAB 90pc 10617- IEEE AAB 90pc 10618- IEEE AAB 90pc 10618- IEEE AAB 90pc 10619- IEEE AAB 90pc	c duty cycle)	v	4.24	66.54	15.98		130.0	
AAB 90pc 10612- IEEE 90pc 10613- IEEE 90pc 10614- IEEE 90pc 10616- IEEE 90pc 10616- IEEE 90pc 10618- IEEE 90pc 10618- IEEE 90pc 10618- IEEE 90pc 10619- IEEE 90	802 11ac WIFI (20MHz, MCS4		4.35	66.83	16.34	0.46	130.0	± 9.6 %
AAB 90pc 10612- IEEE AAB 90pc 10614- AAB 90pc 10616- AAB 90pc 10616- AAB 90pc 10617- AAB 90pc 10618- AAB 90pc	802 11ac WiFi (20MHz, MCS4	Y	4.41	66.94	16.46		130.0	
AAB 90pc 10612- IEEE 90pc 10613- IEEE AAB 90pc 10614- IEEE AAB 90pc 10616- AAB 90pc 10616- AAB 90pc 10618- AAB 90pc 10619- AAB	802 11ac WiFi (20MHz, MCS4	Z	4.30	66.73	16.18		130.0	
10612- AAB 90pc-1 10613- AAB 90pc-1 10614- AAB 90pc-1 10615- AAB 90pc-1 10616- AAB 90pc-1 10617- AAB 90pc-1 10618- AAB 90pc-1 10618- AAB 90pc-1 10619- AAB 90pc-1	duty cycle)	×	4.25	66.59	16.16	0.46	130.0	± 9,6 %
AAB 90pc 1 10613- IEEE AAB 90pc 1 10614- AAB 90pc 1 10615- AAB 90pc 1 10616- AAB 90pc 1 10617- AAB 90pc 1 10618- AAB 90pc 1 10619- AAB 90pc 1 10619- AAB 90pc 1		Y	4.32	66.72	16.29		130.0	
AAB 90pc 1 10613- IEEE AAB 90pc 1 10614- AAB 90pc 1 10615- AAB 90pc 1 10616- AAB 90pc 1 10617- AAB 90pc 1 10618- AAB 90pc 1 10619- AAB 90pc 1 10619- AAB 90pc 1		Z	4.20	66.49	15.99		130.0	
AAB 90pc 1 10613- IEEE AAB 90pc 1 10614- AAB 90pc 1 10615- AAB 90pc 1 10616- AAB 90pc 1 10617- AAB 90pc 1 10618- AAB 90pc 1 10619- AAB 90pc 1 10619- AAB 90pc 1	E 802.11ac WiFi (20MHz, MCS5,	X	4.22	66.65	16.17	0.46	130.0	±9.6 %
AAB 90pc 1 10614- IEEE 90pc 1 10615- IEEE 90pc 1 10616- AAB 90pc 1 10617- IEEE 90pc 1 10618- AAB 90pc 1 10619- IEEE 90pc 1 10619- IEEE 90pc 1	duty cycle)	Ŷ	4.29	66,81	16.32	0.46	1000	±9.6 %
AAB 90pc 1 10614- IEEE 90pc 1 10615- IEEE 90pc 1 10616- AAB 90pc 1 10617- IEEE 90pc 1 10618- AAB 90pc 1 10619- IEEE 90pc 1 10619- IEEE 90pc 1		2					130.0	
AAB 90pc 1 10614- IEEE 90pc 1 10615- IEEE 90pc 1 10616- AAB 90pc 1 10617- IEEE 90pc 1 10618- AAB 90pc 1 10619- IEEE 90pc 1 10619- IEEE 90pc 1	TOO MAN THE MONEY LOOK		4.17	66.52	15.99	-	130.0	
AAB 90pc (10616- AAB 90pc (10617- AAB 90pc (10618- AAB 90pc (10619- AAB 90pc (10619- AAB 90pc (10620- AAB 90	802.11ac WiFi (20MHz, MCS6, duty cycle)	X	4,22	66.46	15.99	0.46	130.0	±9.6 %
AAB 90pc of 10616- AAB 90pc of 10618- AAB 90pc of 10619- AAB 90pc of 10620- AAB 90pc of 1		Y	4.29	66.63	16.15		130.0	
AAB 90pc of 10616- AAB 90pc of 10618- AAB 90pc of 10619- AAB 90pc of 10620- AAB 90pc of 1		Z	4.17	66.34	15.82	-	130.0	
AAB 90pc (10616- IEEE (AAB 90pc (10617- AAB 90pc (10618- AAB 90pc (10619- AAB 90pc (10620- AAB 90pc (10620- AAB 90pc (802.11ac WiFi (20MHz, MCS7, duty cycle)	×	4.22	66.76	16.30	0.46	130.0	±9,6 %
AAB 90pc (10616- EEE AAB 90pc (10617- AAB 90pc (10618- AAB 90pc (10619- AAB 90pc (10620- AAB 90pc (10620- AAB 90pc (10620- AAB 90pc (Y	4.28	66.86	16.41		130.0	
AAB 90pc (10616- IEEE (AAB 90pc (10617- AAB 90pc (10618- AAB 90pc (10619- AAB 90pc (10620- AAB 90pc (10620- AAB 90pc (AND THE RESERVE OF THE PARTY OF	Z	4,17	66.66	16.13		130.0	
10616- IEEE 90pc of 10617- AAB 90pc of 10618- AAB 90pc of 10619- AAB 90pc of 10620- AAB	802 11ac WiFi (20MHz, MCS8, duly cycle)	×	4.24	66.41	15.90	0.46	130.0	± 9.6 %
AAB 90pc of 10617- IEEE (AAB 90pc of 10619- AAB 90pc of 10620- AAB 90p		Y	4.31	66.60	16.08		130.0	
AAB 90pc of 10617- IEEE (AAB 90pc of 10619- AAB 90pc of 10620- AAB 90p		Z	4.19	66.31	15.73		130.0	
10617- IEEE 90pc 0 10618- AAB 90pc 0 10619- AAB 90pc 0 10620- AAB 90pc 0	802.11ac WiFi (40MHz, MCS0, duty cycle)	×	4.93	66,65	16.40	0.46	130.0	± 9.6 %
AAB 90pc of 10618- IEEE of AAB 90pc of 10619- AAB 90pc of 10620- AAB		Y-	4.98	66.76	16.51		130.0	
AAB 90pc of 10618- IEEE of AAB 90pc of 10619- AAB 90pc of 10620- AAB		Z	4.88	66.57	16.26		130.0	
10618- IEEE 2 AAB 90pc 0 10619- IEEE 2 AAB 90pc 0 10620- IEEE 2 AAB 90pc 0	802.11ac WiFi (40MHz, MCS1, duty cycle)	X	4.95	66.75	16.43	0.46	130.0	±9.6 %
AAB 90pc of 10619- IEEE of AAB 90pc of 10620- AAB 9		Y	5.01	66.87	16.55		130.0	
AAB 90pc of 10619- IEEE of AAB 90pc of 10620- AAB 9		Z	4.90	66.65	16.28		130.0	
10619- IEEE 6 AAB 90pc 6	802.11ac WiFi (40MHz, MCS2, duty cycle)	X	4,86	66.79	16.47	0.46	130.0	± 9.6 %
AAB 90pc of 10620- IEEE 6 AAB 90pc o		Y	4.92	66.89	16.57		130.0	
AAB 90pc of 10620- IEEE 6 AAB 90pc o		Z	4.82	66.72	16.33		130.0	
10620- IEEE (90pc c	802.11ac WiFi (40MHz, MCS3, duty cycle)	×	4,94	66.81	16.41	0.46	130.0	±9.6 %
AAB 90pc o		Y	5.00	66.95	16.54		130.0	
AAB 90pc o		2	4.88	66.69	16.25		130.0	
AAB 90pc o	802,11ac WiFi (40MHz, MCS4,	X	4.94	66.58	16.33	0.46	130.0	± 9.6 %
	duty cycle)	Ŷ	5.00	66.71	16.46	0.40	130.0	± 5,0 %
			0.4.6					
A CONTROL OF THE PARTY OF THE P		Z	4,89	66,47	16.18	Te (2.0)	130.0	4 - 11
	802.11ac WiFi (40MHz, MCS5, duty cycle)	×	4,96	66.73	16.54	0.46	130.0	± 9.6 %
		Y	5.02	66.81	16.63		130.0	
		Z	4.92	66.66	16.41		130,0	
		×	4.95	66.82	16,59	0.46	130,0	±9.6 %
	802.11ac WiFi (40MHz, MCS6, duty cycle)	Y	5.00	66.92	16.6B		130.0	
					16.45		130.0	

10623-	IEEE 802.11ac WiFi (40MHz, MCS7,	ТхТ	4.87	66.45	16.24	0.46	130.0	± 9.6 %
AAB	90pc duty cycle)	1 1						
		Y	4.92	66.58	16.37		130.0	
		Z	4.82	66.36	16.10	0.40	130.0	.000
10624- AAB	IEEE 802.11ac WiFi (40MHz, MCS8, 90pc duty cycle)	×	5.04	66.65	16.42	0.46	130.0	± 9.6 %
		Y	5.09	66.77	16.53		130.0	
		Z	4.99	66.56	16.27		130.0	
10625- AAB	IEEE 802.11ac WiFi (40MHz, MCS9, 90pc duty cycle)	×	5.15	66.91	16.62	0.46	130.0	± 9.6 %
		Y	5.20	67.00	16,72		130.0	
		Z	5.10	66.84	16.48		130.0	
10626- AAB	IEEE 802.11ac WiFi (80MHz, MCS0, 90pc duty cycle)	X	5.29	66.59	16.34	0.46	130.0	± 9.6 %
		Y	5.34	66.70	16.45		130.0	
		Z	5.25	66.53	16.22		130.0	
10627- AAB	IEEE 802.11ac WiFi (80MHz, MCS1, 90pc duty cycle)	X	5.52	67.29	16.67	0.46	130.0	± 9.6 %
		Y	5.58	67.41	16.78		130.0	
		Z	5.47	67.18	16.52		130.0	
10628- AAB	IEEE 802.11ac WiFi (80MHz, MCS2, 90pc duty cycle)	×	5.27	66.55	16.22	0.46	130.0	± 9.6 %
		Y	5.33	66.68	16.34		130.0	
		Z	5.23	66.47	16.09		130.0	
10629- AAB	IEEE 802.11ac WiFi (80MHz, MCS3, 90pc duty cycle)	X	5.51	67.21	16.55	0.46	130.0	±9.6 %
		Υ	5.56	67.34	16.68		130.0	
		Z	5.45	67.08	16.40		130.0	
10630- AAB	IEEE 802.11ac WiFi (80MHz, MCS4, 90pc duty cycle)	X	5.53	67.47	16.69	0.46	130.0	± 9.6 %
	1000000,000,000,000	Y	5.60	67.63	16.83		130.0	
		Z	5.44	67.24	16.49		130.0	
10631- AAB	IEEE 802.11ac WiFi (80MHz, MCS5, 90pc duty cycle)	X	5.53	67.60	16.95	0.46	130.0	± 9.6 %
		Y	5.58	67.67	17.02		130.0	
		7	5.48	67.48	16.80		130.0	
10632- AAB	IEEE 802.11ac WiFi (80MHz, MCS6, 90pc duty cycle)	x	5.65	67.90	17.12	0.46	130.0	± 9.6 %
	1 2 2 2 2 2 2 2 2 2 2 2 2 2 2 2 2 2 2 2	l Y	5.69	67.95	17.19		130.0	
		Z	5.59	67.77	16.96		130.0	
10633- AAB	IEEE 802.11ac WiFi (80MHz, MCS7, 90pc duty cycle)	x	5.28	66.62	16.30	0.46	130.0	±9.6%
		Y	5.34	66.72	16.40		130.0	l —
		Z	5.25	66.56	16.18		130.0	
10634- AAB	IEEE 802.11ac WiFi (80MHz, MCS8, 90pc duty cycle)	х	5.32	66.86	16.47	0.46	130.0	±9.6%
		Y	5.37	66.95	16.56		130.0	
		Z	5.29	66.80	16.35		130.0	
10635- AAB	IEEE 802.11ac WiFi (80MHz, MCS9, 90pc duty cycle)	×	5.16	66.03	15.76	0.46	130.0	± 9.6 %
		Y	5.23	66.21	15.93		130.0	
		Z	5.12	65.96	15.63		130.0	
10636- AAC	IEEE 802.11ac WiFi (160MHz, MCS0, 90pc duty cycle)	X	5.75	66.94	16.43	0.46	130.0	± 9.6 %
		Y.	5.81	67.05	16.54		130.0	
		Z	5.72	66.87	16.31		130.0	
10637- AAC	IEEE 802.11ac WIFI (160MHz, MCS1, 90pc duty cycle)	×	5.87	67.25	16.58	0.46	130.0	± 9.6 %
		Y	5.92	67.36	16.69		130.0	
		Z	5.82	67.15	16.45		130.0	
10638- AAC	IEEE 802.11ac WiFi (160MHz, MCS2, 90pc duty cycle)	х	5.94	67.47	16.67	0.46	130.0	± 9.6 %
		Y	5.99	67.59	16.78		130.0	

10639- AAC	IEEE 802.11ac WiFi (160MHz, MCS3, 90pc duty cycle)	X	5.83	67.14	16.54	0.46	130.0	± 9.6 %
		Y	5.88	67.25	16.65		130.0	
		Z	5.78	67.06	16.42		130.0	
10640- AAC	IEEE 802.11ac WiFi (160MHz, MCS4, 90pc duty cycle)	X	5,74	66,89	16.36	0.46	130.0	± 9.6 %
		Y	5.80	67.03	16.49		130.0	
		2	5.70	66.81	16.23		130.0	
10641- AAC	IEEE 802.11ac WiFi (160MHz, MCS5, 90pc duty cycle)	X	5.90	67.16	16.52	0.46	130.0	± 9.6 %
		Y	5.98	67.30	16.65		130.0	
	The second secon	2	5.84	67.04	16.37		130.0	
10642- AAC	IEEE 802,11ac WiFi (160MHz, MCS6, 90pc duty cycle)	X	5.88	67.23	16.72	0.46	130.0	± 9.6 %
		Y	5.93	67.31	16.81		130.0	
		Z	5.84	67.16	16.60		130.0	
10643- AAC	IEEE 802.11ac WiFi (160MHz, MCS7, 90pc duty cycle)	X	5.73	66.90	16.44	0.46	130.0	± 9.6 %
		Y	5.79	67.04	16.57		130.0	
		2	5.68	66.81	16.31		130.0	
10644- AAC	IEEE 802.11ac WiFi (160MHz, MCS8, 90pc duty cycle)	x	5.78	67.07	16.55	0.46	130.0	± 9.6 %
		Y	5.84	67.20	16.67		130.0	
		Z	5.74	66.99	16.42		130.0	
10645- AAC	IEEE 802.11ac WiFi (160MHz, MCS9, 90pc duty cycle)	×	5.92	67.19	16,58	0.46	130.0	± 9.6 %
		Y	5.97	67.31	16,69		130.0	
		Z	5.89	67.17	16.48		130.0	
10646- AAE	LTE-TDD (SC-FDMA, 1 RB, 5 MHz. QPSK, UL Subframe=2,7)	X	13.61	107.81	37.87	9.30	60.0	±9.6 %
		Y	25.75	125,86	44.42		60.0	
	Same and the Contract of the	Z	9.90	101.38	36.12		60.0	
10647- AAE	LTE-TDD (SC-FDMA, 1 RB, 20 MHz, QPSK, UL Subframe=2.7)	X	11.23	103.89	36.78	9.30	60.0	±9.6 %
		Y	19.74	119.98	42.91		60.0	
		Z	8.22	97.43	34.92	-	60.0	
10648- AAA	CDMA2000 (1x Advanced)	X	0.30	60.00	4.87	0.00	150.0	± 9.6 %
		Y	0.33	60.00	5.44		150.0	
	Carlo de Car	Z	0.30	60.00	4.85		150.0	
10652- AAC	LTE-TDD (OFDMA, 5 MHz, E-TM 3.1, Clipping 44%)	X	3.70	69.20	16.78	2.23	80.0	± 9.6 %
1 5 7		Y	3.79	69.35	16,97		80.0	
	CAMP THE RESERVE TO SELECT	Z	3.51	68.59	16.38		80.0	
10653- AAC	LTE-TDD (OFDMA, 10 MHz, E-TM 3.1, Clipping 44%)	X	4.13	67,83	17.08	2.23	80.0	±9.6 %
		Y	4.22	67.99	17.23		80.0	
		Z	4.00	67.46	16.80		80.0	1
10654- AAC	LTE-TDD (OFDMA, 15 MHz, E-TM 3.1, Clipping 44%)	×	4.14	67.26	17.12	2.23	80.0	± 9.6 %
		Y	4.22	67.42	17.27		80.0	
		Z	4.03	66,92	16.87	1-3-3	80.0	Lance -
10655- AAD	LTE-TDD (OFDMA, 20 MHz, E-TM 3.1, Clipping 44%)	×	4.22	67.03	17.14	2.23	80.0	±9.6 %
		Y	4.30	67.21	17.29		80.0	1
		Z	4.11	66.70	16.90		80.0	
10658- AAA	Pulse Waveform (200Hz, 10%)	X	100.00	111.26	26.36	10,00	50.0	±9.6 %
		Y	100.00	114.45	28.17		50.0	
		Z	100.00	110.83	26.00		50.0	
10659- AAA	Pulse Waveform (200Hz, 20%)	X	100.00	108,50	24.19	6.99	60.0	± 9.6 %
		Y	100.00	112.09	26.11		60.0	
		Z	100.00	108.95	24.23		60.0	

10660- AAA	Pulse Waveform (200Hz, 40%)	l ×	100.00	108.32	22.04	3.98	80.0	± 9.6 %
		Y	100.00	111.36	24.50		80.0	
		Z	100.00	107.90	22.58		80.0	
10661- AAA	Pulse Waveform (200Hz, 60%)	х	100.00	103.65	19.77	2.22	100.0	± 9.6 %
		Y	100.00	112.12	23.59		100.0	
		Z	100.00	106.59	20.90		100.0	
10662- AAA	Pulse Waveform (200Hz, 80%)	×	100.00	90.92	13.24	0.97	120.0	±9.6%
		Y	100.00	110.88	21.41		120.0	
		Z	100.00	97.17	15.68		120.0	

⁶ Uncertainty is determined using the max, deviation from linear response applying rectangular distribution and is expressed for the square of the field value.

DIPOLE CALIBRATION CERTIFICATES

Calibration Laboratory of Schmid & Partner Engineering AG Zeughausstrasse 43, 8004 Zurich, Switzerland





S Schweizerischer Kalibrierdienst
C Service suisse d'étalonnage
Servizio svizzero di taratura
S Swiss Calibration Service

Accreditation No.: SCS 0108

Accredited by the Swiss Accreditation Service (SAS)

The Swiss Accreditation Service is one of the signatories to the EA

Multilateral Agreement for the recognition of calibration certificates

Client BACL

Certificate No: D450V3-1096_Nov16

CALIBRATION CERTIFICATE

Object D450V3 - SN: 1096

Calibration procedure(s) QA CAL-15.v8

Calibration procedure for dipole validation kits below 700 MHz

Calibration date: November 07, 2016

This calibration certificate documents the traceability to national standards, which realize the physical units of measurements (SI). The measurements and the uncertainties with confidence probability are given on the following pages and are part of the certificate.

All calibrations have been conducted in the closed laboratory facility: environment temperature (22 ± 3)°C and humidity < 70%.

Calibration Equipment used (M&TE critical for calibration)

Primary Standards	ID#	Cal Date (Certificate No.)	Scheduled Calibration
Power meter NRP	SN: 104778	06-Apr-16 (No. 217-02288/02289)	Apr-17
Power sensor NRP-Z91	SN: 103244	06-Apr-16 (No. 217-02288)	Apr-17
Power sensor NRP-Z91	SN: 103245	06-Apr-16 (No. 217-02289)	Apr-17
Reference 20 dB Attenuator	SN: 5277 (20x)	05-Apr-16 (No. 217-02293)	Apr-17
Type-N mismatch combination	SN: 5047.2 / 06327	05-Apr-16 (No. 217-02295)	Apr-17
Reference Probe ET3DV6	SN: 1507	31-Dec-15 (No. ET3-1507_Dec15)	Dec-16
DAE4	SN: 654	12-Aug-16 (No. DAE4-654_Aug16)	Aug-17
Secondary Standards	(D#	Check Date (in house)	Scheduled Check
Power meter E4419B	SN: GB41293874	06-Apr-16 (No. 217-02285/02284)	In house check: Jun-18
Power sensor E4412A	SN: MY41498087	06-Apr-16 (No. 217-02285)	In house check: Jun-18
Power sensor E4412A	SN: 000110210	06-Apr-16 (No. 217-02284	In house check: Jun-18
RF generator HP 8648C	SN: US3642U01700	04-Aug-99 (in house check Jun-16)	In house check: Jun-18
Network Analyzer HP 8753E	SN: US37390585	18-Oct-01 (in house check Oct-16)	In house check: Oct-17
	Name	Function	Signature
Calibrated by:	Jeton Kastrati	Laboratory Technician	-10
Approved by:	Makin Dalamia	+ 1 - 11	2011
Approved by:	Katja Pokovic	Technical Manager	XXXX.

This calibration certificate shall not be reproduced except in full without written approval of the laboratory.

Issued: November 8, 2016

Certificate No: D450V3-1096_Nov16

Page 1 of 8

Calibration Laboratory of Schmid & Partner Engineering AG Zeughausstrasse 43, 8004 Zurich, Switzerland





Schweizerischer Kalibrierdienst Service aulsse d'étalonnage Servizio svizzero di taratura Swiss Calibration Service

Accreditation No.: SCS 0108

Accredited by the Swiss Accreditation Service (SAS)

The Swiss Accreditation Service is one of the signatories to the EA Multilateral Agreement for the recognition of calibration certificates

Glossary:

TSL

tissue simulating liquid

ConvF N/A

sensitivity in TSL / NORM x,y,z not applicable or not measured

Calibration is Performed According to the Following Standards:

 a) IEEE Std 1528-2013, "IEEE Recommended Practice for Determining the Peak Spatial-Averaged Specific Absorption Rate (SAR) in the Human Head from Wireless Communications Devices: Measurement Techniques", June 2013

 EC 62209-1, "Procedure to measure the Specific Absorption Rate (SAR) for hand-held devices used in close proximity to the ear (frequency range of 300 MHz to 3 GHz)", February 2005

c) IEC 62209-2, "Procedure to determine the Specific Absorption Rate (SAR) for wireless communication devices used in close proximity to the human body (frequency range of 30 MHz to 6 GHz)". March 2010

d) KDB 865664, "SAR Measurement Requirements for 100 MHz to 6 GHz"

Additional Documentation:

e) DASY4/5 System Handbook

Methods Applied and Interpretation of Parameters:

- Measurement Conditions: Further details are available from the Validation Report at the end
 of the certificate. All figures stated in the certificate are valid at the frequency indicated.
- Antenna Parameters with TSL: The dipole is mounted with the spacer to position its feed
 point exactly below the center marking of the flat phantom section, with the arms oriented
 parallel to the body axis.
- Feed Point Impedance and Return Loss: These parameters are measured with the dipole
 positioned under the liquid filled phantom. The impedance stated is transformed from the
 measurement at the SMA connector to the feed point. The Return Loss ensures low
 reflected power. No uncertainty required.
- Electrical Delay: One-way delay between the SMA connector and the antenna feed point.
 No uncertainty required.
- SAR measured: SAR measured at the stated antenna input power.
- SAR normalized: SAR as measured, normalized to an input power of 1 W at the antenna connector.
- SAR for nominal TSL parameters: The measured TSL parameters are used to calculate the nominal SAR result.

The reported uncertainty of measurement is stated as the standard uncertainty of measurement multiplied by the coverage factor k=2, which for a normal distribution corresponds to a coverage probability of approximately 95%.

Measurement Conditions

DASY system configuration, as far as not given on page 1.

DASY Version	DASY5	V52.8.8
Extrapolation	Advanced Extrapolation	
Phantom	ELI4 Flat Phantom	Shell thickness: 2 ± 0.2 mm
Distance Dipole Center - TSL	15 mm	with Spacer
Zoom Scan Resolution	dx, dy, dz = 5 mm	
Frequency	450 MHz ± 1 MHz	

Head TSL parameters

	Temperature	Permittivity	Conductivity
Nominal Head TSL parameters	22.0 °C	43.5	0.87 mho/m
Measured Head TSL parameters	(22.0 ± 0.2) °C	43.9 ± 6 %	0.87 mho/m ± 6 %
Head TSL temperature change during test	< 0.5 °C		

SAR result with Head TSL

SAR averaged over 1 cm ³ (1 g) of Head TSL	Condition	
SAR measured	250 mW input power	1.13 W/kg
SAR for nominal Head TSL parameters	normalized to 1W	4.53 W/kg ± 18.1 % (k=2)

SAR averaged over 10 cm ³ (10 g) of Head TSL	condition	
SAR measured	250 mW input power	0.759 W/kg
SAR for nominal Head TSL parameters	normalized to 1W	3.04 W/kg ± 17.6 % (k=2)

Body TSL parameters
The following parameters and calculations were applied.

	Temperature	Permittivity	Conductivity
Nominal Body TSL parameters	22.0 °C	56.7	0.94 mho/m
Measured Body TSL parameters	(22.0 ± 0.2) °C	58.0 ± 6 %	0.96 mho/m ± 6 %
Body TSL temperature change during test	< 0.5 °C		

SAR result with Body TSL

SAR averaged over 1 cm ³ (1 g) of Body TSL	Condition	
SAR measured	250 mW input power	1.15 W/kg
SAR for nominal Body TSL parameters	normalized to 1W	4.55 W/kg ± 18.1 % (k=2)

SAR averaged over 10 cm ³ (10 g) of Body TSL	condition	
SAR measured	250 mW input power	0.766 W/kg
SAR for nominal Body TSL parameters	normalized to 1W	3.03 W/kg ± 17.6 % (k=2)

Appendix (Additional assessments outside the scope of SCS 0108)

Antenna Parameters with Head TSL

Impedance, transformed to feed point	57.7 Ω - 5.6 jΩ	
Return Loss	- 21.1 dB	

Antenna Parameters with Body TSL

Impedance, transformed to feed point	54.2 Ω - 9.5 jΩ
Return Loss	- 20.1 dB

General Antenna Parameters and Design

Electrical Delay (one direction)	1.346 ns

After long term use with 100W radiated power, only a slight warming of the dipole near the feedpoint can be measured.

The dipole is made of standard semirigid coaxial cable. The center conductor of the feeding line is directly connected to the second arm of the dipole. The antenna is therefore short-circuited for DC-signals. On some of the dipoles, small end caps are added to the dipole arms in order to improve matching when loaded according to the position as explained in the "Measurement Conditions" paragraph. The SAR data are not affected by this change. The overall dipole length is still according to the Standard.

No excessive force must be applied to the dipole arms, because they might bend or the soldered connections near the feedpoint may be damaged.

Additional EUT Data

Manufactured by	SPEAG
Manufactured on	September 15, 2015

DASY5 Validation Report for Head TSL

Date: 07.11,2016

Test Laboratory: SPEAG, Zurich, Switzerland

DUT: Dipole 450 MHz; Type: D450V3; Serial: D450V3 - SN: 1096

Communication System: UID 0 - CW; Frequency: 450 MHz

Medium parameters used: f = 450 MHz; $\sigma = 0.87$ S/m; $\varepsilon_r = 43.9$; $\rho = 1000$ kg/m³

Phantom section: Flat Section

Measurement Standard: DASY5 (IEEE/IEC/ANSI C63.19-2011)

DASY52 Configuration:


- Probe: ET3DV6 SN1507; ConvF(6.58, 6.58, 6.58); Calibrated: 31.12.2015;
- Sensor-Surface: 4mm (Mechanical Surface Detection)
- Electronics: DAE4 Sn654; Calibrated: 12.08.2016
- Phantom: ELI v4.0; Type: QDOVA001BB; Serial: TP:1003
- DASY52 52.8.8(1258); SEMCAD X 14.6.10(7372)

Dipole Calibration for Head Tissue/d=15mm, Pin=250mW/Zoom Scan (7x7x7)/Cube 0:

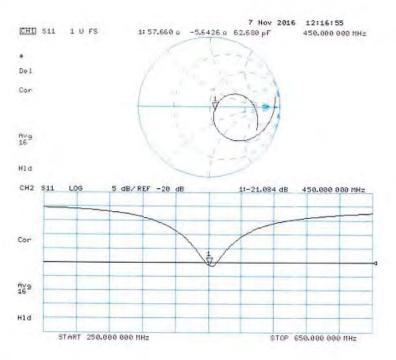
Measurement grid: dx=5mm, dy=5mm, dz=5mm Reference Value = 39.51 V/m; Power Drift = -0.03 dB Peak SAR (extrapolated) = 1.61 W/kg

SAR(1 g) = 1.13 W/kg; SAR(10 g) = 0.759 W/kg

Maximum value of SAR (measured) = 1.21 W/kg



Impedance Measurement Plot for Head TSL



DASY5 Validation Report for Body TSL

Date: 07.11.2016

Test Laboratory; SPEAG, Zurich, Switzerland

DUT: Dipole 450 MHz D450V3; Type: D450V3; Serial: D450V3 - SN:1096

Communication System: UID 0 - CW; Frequency: 450 MHz

Medium parameters used: f = 450 MHz; $\sigma = 0.96 \text{ S/m}$; $\varepsilon_r = 58$; $\rho = 1000 \text{ kg/m}^3$

Phantom section: Flat Section

Measurement Standard: DASY5 (IEEE/IEC/ANSI C63.19-2011)

DASY52 Configuration:

- Probe: ET3DV6 SN1507; ConvF(6.99, 6.99, 6.99); Calibrated: 31.12.2015;
- Sensor-Surface: 4mm (Mechanical Surface Detection)
- Electronics: DAE4 Sn654; Calibrated: 12.08.2016
- Phantom: ELI v4.0; Type: QDOVA001BB; Serial: TP:1003
- DASY52 52.8.8(1258); SEMCAD X 14.6.10(7372)

Dipole Calibration for Body Tissue/d=15mm, Pin=250mW/Zoom Scan (7x7x7)/Cube 0:

Measurement grid: dx=5mm, dy=5mm, dz=5mm Reference Value = 36.76 V/m; Power Drift = -0.00 dB Peak SAR (extrapolated) = 1.80 W/kg SAR(1 g) = 1.15 W/kg; SAR(10 g) = 0.766 W/kg

Maximum value of SAR (measured) = 1,23 W/kg

-2.00 -4.00 -6.00 -8.00

0 dB = 1.23 W/kg = 0.90 dBW/kg

Impedance Measurement Plot for Body TSL

