



Report No. : EED32M00138902 Page 46 of 49

PHOTOGRAPHS OF TEST SETUP

Test mode No:GP15A



Radiated spurious emission Test Setup-1(Below 30MHz)



Radiated spurious emission Test Setup-2(Below 1GHz)



Report No. : EED32M00138902 Page 47 of 49



Radiated spurious emission Test Setup-3(Above 1GHz)



Radiated spurious emission Test Setup
There are absorbing materials under the ground.






















Conducted Emissions

























































Page 49 of 49 Report No.: EED32M00138902

PHOTOGRAPHS OF EUT Constructional Details

Refer to Report No. EED32M00138901 for EUT external and internal photos.

*** End of Report ***

The test report is effective only with both signature and specialized stamp, The result(s) shown in this report refer only to the sample(s) tested. Without written approval of CTI, this report can't be reproduced



Hotline: 400-6788-333 E-mail: info@cti-cert.com www.cti-cert.com