


Appendix IV EUT Internal Photographs

Photo 7 Internal of EUT



Photo 8 Internal of EUT






Report No.: TB-FCC159373 Page: 7 of 11

Photo 9 Appearance of PCB



Photo 10 Appearance of PCB



TB-RF-075-1.0



Report No.: TB-FCC159373 Page: 8 of 11

Photo 11 Appearance of PCB





Photo 12 Appearance of PCB





Report No.: TB-FCC159373 Page: 9 of 11

Photo 13 Appearance of PCB

