





本设备需要连接SONOFF ZigBee网关进行智能操作,可与其他产品互联互通。

①设备支持其它同类型的网关,具体以实际产品为准。

取出电池绝缘片





使用说明

.....



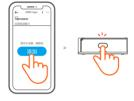






2. 添加子设备

添加子设备前,请先连接网关。



打开eWeLink APP,选择要连接的网关,点击 "添加" 子设备,然后长按设备 重置按钮5秒直至 LED指示灯闪烁3下,设备进入配对状态,等待 设备连接。

SONOFF网关支持同时连接多个子 设备



先打开eWeLink APP网关页面,点击添加,然后设置让所需配对的子设备进入配对状态,等待设备连接。

注意: 如添加失败,请将设备移近网关后再重新添加。

安装方法

方法1: 直接放置桌面使用。



方法2: 撕下3M胶保护膜,粘贴在所需区域即可





注意: 请勿安装在金属表面, 否则会影响无线通讯距离。

产品参数

产品型号: SNZB-02

电池型号: CR2450 工作电压: 3V

无线协议: ZigBee (IEEE 802.15.4)

工作温度: -10-40℃

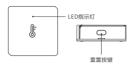
工作湿度:10-90%RH(无冷凝)

外壳材料: PC

产品规格: 43x43x14mm

.

产品介绍



产品特点

SNZB-02是一款低功耗的温湿度传感器,可实 时检测当时环境温湿度,通过添加场景联动设置 控制其他设备。









低功耗

温湿度检测 电量低消息推送 场景联动

删除子设备

长按子设备重置按钮5秒直到LED指示灯闪烁3 下,此时子设备已在网关中删除。



提醒:用户还可在APP子设备界面中删除子设备。

The device can be operated intelligently via working with the SONOFF ZigBee Bridge to communicate with other devices.

① The device can work with other gateways supporting ZigBee 3.0 wireless protocol. Detailed information is in accordance with the final product.

Pull out the battery insulation sheet





Operation instruction







2. Add sub-devices

Connect the Bridge before adding the sub-device



Access eWeLink APP, select the Bridge that you want to connect, and tap "Add" to add a sub-device. Then long press reset button on the device for 5s until the LED indicator flashes three times, which means the device has entered the pairing mode, and be patient until pairing completes.

 If the addition failed, move the sub-device closer to the Bridge and try again.

SONOFF ZigBee Bridge supports connecting multiple sub-devices at the same time.



Power the Bridge on, access the Bridge page in the edu.link APP, and tap "Add". Then set the sub-device to be pair to the pairing mode, and be pattent until the pairing completes.

Installation methods

1. Placed on the desktop for use.



Tear off the protective film of the 3M adhesive and stick the device on the desired area.





① Do not install on the metal surface, otherwise it will affect the wireless communication distance.

Specifications

Model: SNZR-02

Battery model: CR2450 Working voltage: 3V

Wireless connection: ZigBee (IEEE 802.15.4)

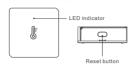
Working temperature : -10-40°C

Working humidity: 10-90%RH (non-condensing)

Material: PC

Dimension: 43x43x14mm

Product Introduction



Features

SNZB-02 is a ZigBee low-energy temperature & humidity sensor that can be used to monitor the environment temperature and humidity in real time. Connect it with the Bridge and you can create a smart scene to trigger other devices.









Low-energy Tempera and hum

Temperature and humidity monitoring Low battery Smart scenes notification

Delete sub-devices

Long press the reset button on the sub-device for 5s until the LED indicator flashes three times. In this case, the sub-device is deleted from the Bridge successfully.



① Users can delete sub-devices directly from the sub-device page on APP.

FCC Statement

against harmful interference in a residential installation. This equipment generates, uses and can radiate radio frequency energy and. If not installed and used in accordance with the instruct interference will not occur in a particular installation. If this equipment does cause harmful

off and on, the user is encouraged to try to correct the interference by one or more of the

following measures:

Reprient or relocate the receiving antenna

-Increase the separation between the equipment and receiver

-- Connect the equipment into an outlet on a circuit different from that to which the receiver is connected

--Consult the dealer or an experienced radio/TV technician for help. This device complies with part 15 of the FCC Rules. Operation is subject to the following two

conditions: (1) This device may not cause harmful interference, and (2) this device must accept any interference received, including interference that may cause undesired operation.

Radiation Exposure Statemen This equipment complies with FCC radiation exposure limits set forth for a

This transmitter must not be co-located or operating in conjunction with any other antenna

Any changes or modifications not expressly approved by the party responsible for compliance could void the user's suthority to operate the equipment



Shenzhen Sonoff Technologies Co., Ltd. 1001, BLDG8, Lianhua Industrial Park, shenzhen, GD,

ZIP code: 518000

Website: sonoff tech

MADE IN CHINA

