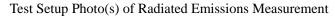
# **Test Setup Photos of the EUT**

#### AC Input:






Fig. 1



Fig. 2

### Test Setup Photo(s) of Conducted Emissions Measurement



Fig. 3

#### DC Input:

#### Test Setup Photo(s) of Radiated Emissions Measurement




Fig. 1



Fig. 2

## Test Setup Photo(s) of Conducted Emissions Measurement



Fig. 3