



TECHNOLOGY FOR GASES

Internal Photos – PATBOX



Figure 1: Antenna Board (upper side)






Figure 2: Antenna Board (bottom side)





Figure 3: Antenna Board (upper side)



TECHNOLOGY FOR GASES



Figure 4: Baseboard (upper side)



TECHNOLOGY FOR GASES




Figure 5: Baseboard with Display (bottom side)





Figure 5: Antenna Board with LiPo battery





Figure 6: Overview of the inside components








Figure 7: PCB Baseboard (upper side)








Figure 8: PCB Baseboard (bottom side)