Test Setup Photo


1.1 Conducted Emissions at AC Power Line (150kHz-30MHz) Test Setup




1.2 RF Conducted Test Setup




1.3 Radiated Emissions which fall in the restricted bands Test Setup






Remark: The transmitter part of the EUT was kept on the high 0.8 m below 1 GHz and 1.5 m above 1 GHz according to the lifting platform during the test.

1.4 Radiated Spurious Emissions Test Setup





Remark: The transmitter part of the EUT was kept on the high 0.8 m below 1 GHz and 1.5 m above 1 GHz according to the lifting platform during the test.