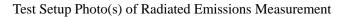
## **Test Setup Photos of the EUT**






Fig. 1




Fig. 2

## Test Setup Photo of Line Conducted Emissions Measurement



AC Conducted Emission of charge from power adapter mode



AC Conducted Emission of charge from PC mode