

FCC TEST REPORT FCC ID: 2AP2N-DECK-TS

On Behalf of

Shenzhen Esorun Technology Co., LTD

3-in-1 desktop wireless charger

Model No.: Deck TS, Deck T

Prepared for	:	Shenzhen Esorun Technology Co.,LTD	
Address	:	Room 226, Building A, B, C, Zone B, Yuanfen Industrial Zone, Taoyuan Community, Dalang Street, Longhua District, Shenzhen	

Prepared By	:	Shenzhen Alpha Product Testing Co., Ltd.	
Address	:	Building i, No.2, Lixin Road, Fuyong Street, Bao'an District, 518103, Shenzhen, Guangdong, China	

Report Number	:	A2206046-C01-R06
Date of Receipt	:	June 15, 2022
Date of Test	:	June 15, 2022–July 6, 2022
Date of Report	:	July 6, 2022
Version Number	:	VO

ALPHA's reports is using a digital certificate that is trusted on Adobe's official server. If there is no digital certificate or the digital certificate shows damaged in your report. Please do not accept the report.

TABLE OF CONTENTS

De	escription	Page
1.	Test Result Summary	5
2.	EUT Description	6
	2.1. Description of Device (EUT)	6
	2.2. Accessories of Device (EUT)	
	2.3. Tested Supporting System Details	
	2.4. Block Diagram of Connection between EUT and Simulators	
	2.5. Description of Test Modes	
	2.6. Test Conditions	
	2.7. Test Facility	9
	2.8. Measurement Uncertainty	9
3.	Test Results and Measurement Data	
	3.1. RF Exposure Test	
	3.1.1. Test Specification	
	3.1.2. Test Instruments	
	3.1.3. Test data	
4.	Photos of test setup	
5.	Photographs of EUT	

Applicant	:	Shenzhen Esorun Technology Co.,LTD	
Address	:	Room 226, Building A, B, C, Zone B, Yuanfen Industrial Zone, Taoyuan Community, Dalang Street, Longhua District, Shenzhen	
Manufacturer	:	Shenzhen Esorun Technology Co.,LTD	
Address	:	Room 226, Building A, B, C, Zone B, Yuanfen Industrial Zone, Taoyuan Community, Dalang Street, Longhua District, Shenzhen	
EUT Description	:	3-in-1 desktop wireless charger	
		(A) Model No. : Deck TS, Deck T	
		(B) Trademark : ESORUN	

TEST REPORT DECLARATION

Measurement Standard Used:

FCC CFR Title 47 Part 15 Subpart C

FCC KDB 680106 D01 RF Exposure Wireless Charging Apps v03r01

The device described above is tested by Shenzhen Alpha Product Testing Co., Ltd. to determine the maximum emission levels emanating from the device and the severe levels of the device can endure and its performance criterion. The test results are contained in this test report and Shenzhen Alpha Product Testing Co., Ltd. is assumed full responsibility for the accuracy and completeness test. Also, this report shows that the EUT is technically compliant with the KDB 680106 D01 requirements.

This report applies to above tested sample only. This report shall not be reproduced in parts without written approval of Shenzhen Alpha Product Testing Co., Ltd.

Tested by (name + signature).....

Approved by (name + signature).....:

Yannis Wen **Project Engineer**

Yannis wen

Simple Guan **Project Manager**

Date of issue.....

July 6, 2022

Revision History

Revision	Issue Date	Revisions	Revised By
V0	July 6, 2022	Initial released Issue	Yannis Wen

1. Test Result Summary

Requirement	CFR 47 Section	Result	
RF EXPOSURE	§1.1307(b)(1) & KDB680106	PASS	

Note:

1. PASS: Test item meets the requirement.

2. Fail: Test item does not meet the requirement.

3. N/A: Test case does not apply to the test object.

4. The test result judgment is decided by the limit of test standard.

2. EUT Description

2.1. Description of Device (EUT)				
EUT Name	:	3-in-1 desktop wireless charger		
Model No.	:	Deck TS, Deck T		
DIFF.	:	There is no difference except the name of the model. All tests are made with the Deck TS model.		
Trademark	:	ESORUN		
Power supply	:	Type C Input : 5V/3A, 9V/2A,12V/2A Output 1(Mobile) : 5W/7.5W/10W/15W Output 2(Airpods):5W Max Output 3(Apple Watch):3W Max Charging Output Total: 18W		
Operation frequency	:	115~205KHz		
Modulation	:	MSK		
Antenna Type	:	Coil Antenna, Maximum Gain is 0dBi (This value is supplied by applicant).		
Software version	:	V1.0		
Hardware version	:	V1.0		
Connector cable loss	:	0.5dB (This value is supplied by applicant).		
Intend use environment	:	Residential, commercial and light industrial environment		

The EUT does comply with section 5 b) of KDB 680106 D01 RF Exposure Wireless charging App V03r01.

Conditions requirement	Answers
Power transfer frequency is less than 1 MHz.	After measuring the product the transfer frequency is 0.115-0.205MHz
Output power from each primary coil is less than or equal to 15 watts.	After measuring the product the each primary coil power is 15 watts
The system may consist of more than one source primary coils, charging one or more clients. If more than one primary coil is present, the coil pairs may be powered on at the same time.	The transfer system include two primaries, and the coil pairs may be powered on at the same time.
Client device is placed directly in contact with the transmitter.	Client device is placed directly in contact with the transmitter.
Mobile exposure conditions only (portable exposure conditions are not covered by this exclusion).	Mobile exposure conditions only.
The aggregate H-field strengths at 15 cm surrounding the device and 20 cm above the top surface from all simultaneous transmitting coils are demonstrated to be less than 50% of the MPE limit.	After measuring the product the Max H-field Strength is 0.677A/m Far less than 50% of the MPE limit.

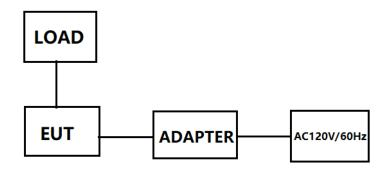
2.2. Accessories of Device (EUT)

Accessories1	:	/	
Manufacturer	:	/	
Model	:	/	
Ratings	:	/	

2.3. Tested Supporting System Details

No.	Description	Manufacturer	Model	Serial Number	Certification
1	Adapter	Airline Mechanical(Shenzhen) Co.,Ltd	CD226		
2	Wireless load				

2.4. Block Diagram of Connection between EUT and Simulators



2.5. Description of Test Modes

Channel	Frequency (KHz)
1	122

2.6. Test Conditions

Items	Required	Actual
Temperature range:	15-35 ℃	24 ℃
Humidity range:	25-75%	56%
Pressure range:	86-106kPa	98kPa

2.7. Test Facility

Shenzhen Alpha Product Testing Co., Ltd Building i, No.2, Lixin Road, Fuyong Street, Bao'an District, 518103, Shenzhen, Guangdong, China

June 21, 2018 File on Federal Communication Commission Registration Number: 293961

July 15, 2019 Certificated by IC Registration Number: CN0085

2.8. Measurement Uncertainty

(95% confidence levels, k=2)

Item	Uncertainty		
Uncertainty for H-Field	2.39dB		
Uncertainty for E-Field	2.45dB		
Uncertainty for conducted RF Power	0.65dB		
Uncertainty for temperature	0.2°C		
Uncertainty for humidity	1%		
Uncertainty for DC and low frequency voltages	0.06%		

3. Test Results and Measurement Data

3.1. RF Exposure Test

3.1.1. Test Specification

Test Requirement:	FCC Rules and Regulations KDB680106					
Test Method:	§1.1307(b)(1) & KDB680106					
Limits:	According to §1.1307(b)(1), systems operating under the provisions of this section shall be operated in a manner that ensures that the public is not exposed to radio frequency energy level in excess of the Commission's guidelines. According to §1.1310 and §2.1093 RF exposure is calculated. According KDB680106 D01v03r01: RF Exposure Wireless Charging.					
Test Setup:	B C Field & B-Field Probe					
Test Mode:	Wireless charging load has been charge at no load, middle load and full load. All test modes were pre-tested, but we only recorded the worse case in this report.					
Test Procedure:	 The RF exposure test was performed in shielded chamber The measurement probe was placed at test distance(15cm) which is between the edge of the charger and the geometric centre of probe. The measurement probe used to search of highest strength. The highest emission level was recorded and compared with limit as soon as measurement of each points (A,B,C,D,E,F) were completed. The EUT were measured according to the dictates of KDB 680106 DR03-44118. 					
Test Result:	PASS					

3.1.2. Test Instruments

Item	Equipment	Manufacturer	Model No.	Firmware version	Serial No.	Last Cal.	Cal. Due day
1	Exposure Level Tester	narda	ELT-400	/	N-0231	2021.08.31	2022.08.30
2	Magnetic field probe 100cm2	narda	ELT probe 100cm2	/	M0675	2021.08.31	2022.08.30
3	Isotropic Electric Field Probe	narda	EP-601	/	511WX60706	2021.08.31	2022.08.30

3.1.3. Test data

For Full load mode:

E-Field Strength at 15 cm for position A,B,C,D 20cm for position E from the edges surrounding the EUT (V/m)

Frequency	Test	Test	Test	Test	Test	Limit	Limits
Range	Position	Position	Position	Position	Position	(50%)	Test
(MHz)	А	В	С	D	E	(V/m)	(V/m)
0.115-0.205	1.227	1.106	1.225	1.263	1.153	307	614

H-Filed Strength at 15 cm for position A,B,C,D 20cm for position E from the edges surrounding the EUT (A/m)

Frequency	Test	Test	Test	Test	Test	Limit	Limits
Range	Position	Position	Position	Position	Position	(50%)	Test
(MHz)	А	В	С	D	E	(A/m)	(A/m)
0.115-0.205	1.096	0.772	0.913	0.846	0.81	0.815	1.63

For Null load mode:

E-Field Strength at 15 cm for position A,B,C,D 20cm for position E from the edges surrounding the EUT (V/m)


Frequency	Test	Test	Test	Test	Test	Limit	Limits
Range	Position	Position	Position	Position	Position	(50%)	Test
(MHz)	A	В	С	D	E	(V/m)	(V/m)
0.115-0.205	1.239	1.100	1.229	1.266	1.160	307	614

H-Filed Strength at 15 cm for position A,B,C,D 20cm for position E from the edges surrounding the EUT (A/m)


Frequency	Test	Test	Test	Test	Test	Limit	Limits
Range	Position	Position	Position	Position	Position	(50%)	Test
(MHz)	A	В	С	D	E	(A/m)	(A/m)
0.115-0.205	0.586	0.586	0.648	0.648	0.618	0.815	1.63


4. Photos of test setup

For Full load mode



For Full load mode









D





А

For Full load mode




в




С

For Full load mode



D



Е

5. Photographs of EUT

Refer to test report A2206046-C01-R05.

-----END OF REPORT-----