

# **11. SETUP PHOTOS**


### ANTENNA PORT CONDUCTED RF MEASUREMENT SETUP



Page 260 of 265


#### RADIATED RF MEASUREMENT SETUP (BELOW 1 GHz)






Page 261 of 265


#### RADIATED RF MEASUREMENT SETUP (ABOVE 1 GHz)







Page 262 of 265

#### RADIATED RF MEASUREMENT SETUP FOR PORTABLE CONFIGURATION





Page 263 of 265



Page 264 of 265

#### AC LINE CONDUCTED EMISSIONS MEASUREMENT SETUP





## **END OF REPORT**

Page 265 of 265

UL VERIFICATION SERVICES INC. 47173 BENICIA STREET, FREMONT, CA 94538, USA This report shall not be reproduced except in full, without the written approval of UL Verification Services Inc.