Y 60 TECH[®] **X3** Wireless Charging Stand User Manual

Hereby, [Shenzhen Kaixinghui Technology Co., Ltd] declares that the radio equipment type [X3] is in compliance with Directive 2014/53/EU. The full text of the EU declaration of conformity is available at the following internet address: http://www.yootech.net/download.html

NOTE: This equipment has been tested and found to comply with the limits for a Class B digital device, pursuant to Part 15 of the FCC Rules. These limits are designed to provide reasonable protection against harmful interference in a residential installation. This equipment generates, uses and can radiate radio frequency energy and, if not installed and used in accordance with the instructions, may cause harmful interference to radio

communications. However, there is no guarantee that interference will not occur in a particular installation. If this equipment does

cause harmful interference to radio or television reception, which can be determined by turning the equipment off and on, the user is encouraged to try to correct the interference by one or more of the following measures:

- Reorient or relocate the receiving antenna.


- Increase the separation between the equipment and receiver. - Connect the equipment into an outlet on a circuit different from
- that to which the receiver is connected.
- Consult the dealer or an experienced radio/TV technician for help.

CAUTION: Changes or modifications not expressly approved by the party responsible for compliance could void the user's authority to operate the product.

This equipment complies with FCC radiation exposure limits set forth for an uncontrolled environment. This equipment should be installed and operated with minimum distance 20cm between the radiator and your body. This transmitter must not be co-located or operating in conjunction with any other antenna or transmitter.

Thanks For Choosing Us!

In order to bring you a better experience, read this manual and also please refer to your mobile phone or your electronic product manual.

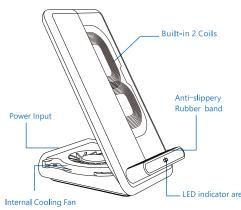


Ø (€ 🚜 🖺 FCC ID: 2AOSUX3

This device complies with Part 15 of the FCC Rules. Operation is subject to the following two conditions: (1) this device may not cause harmful interference, and (2) this device must accept any interference received, including interference that may cause undesired operation.

Product Introduction

Wireless charger X3 is an intelligent simple design product, compatible with all Qi-enabled cell phones and devices. You don't need any cords to plug in and out any more. Just placing your device in the center of **X3**, you are free to enjoy your wireless and limitless charging experience now!

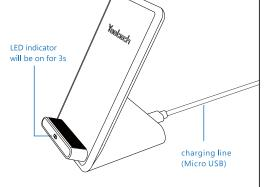


Built-in state-of-the-art cooling system ensures the temperature of the wireless charger will not be too high and maintain the charging speed.

Use Instruction

1. Please use good brand 5V,2A adapter or QC2.0/QC3.0 fast charging adapter(9V,1.67A).

2. Connecting power with USB port, the indicator will lights up for 3 seconds when power is on.



3. ① Locate your phone on charging pad and make sure it at sweet spot for effective charging.



LED indicator will lights up for 16 seconds then off to keep the whole charging process sleep-friendly.

How to output 5w/7.5w/10w?

Output Power	Adapter Type	Compatible Device
5W How can work with 5W wireless charging power?	Using 5V,2A adapter	It is compatible with Any Qi-enabled devices like iPhone 8/ iPhone 8 plus/ iPhone X/ XS/ XS Max/ XR, Samsung Galaxy \$10/ \$10+/\$10e/\$9/\$9+/ Note 9/ Note 8/ 58/ \$8 plus / \$7/\$7ede/ \$6 edge/\$6 edge plus/ \$6/ Note 5 and so on.
7.5W How can work with 7.5W wireless charging power?	Using QC2.0/QC3.0 fast charging adapter(9V,1.67A) Such as: ① Samsung fast charging adapter(9V,1.67A) ② Anker QC2.0/3.0 fast charging adapter	It is only compatible with iPhone 8/ iPhone 8 plus/ iPhone X/ XS/ XS Max/ XR and so on.
10W	Using QC2.0/QC3.0 fast charging adapter(9V.1.67A)	It is only compatible

How can work with
10W wireless charging
Such as:

eaches10W fast

charging adapter(9y.1.67A)

Such as:

① Samsung fast charging
adapter(9y.1.67A)
② Anker QC2.0/3.0 fast
charging adapter

Note 5 so far.

Important Notice

If it doesn't charge or keeps flashing, please check it there is any metal objects attached on the back of your phone.Please don't attach any iron, metal, IC Card, bank card, magnetic absorbers or other metal objects in the charging detective area when charging.















Original/Yootech 3rd Party High Quality/Phone Charge Cable Cables Original Adapter



Product Specification

Model: X3 Size: 68*80.8*115.6mm Input: 5V === 2A ,9V === 1.67A Output: 5W/7.5W/10W Charging Distance: 4mm-6mm Coil: 2 coils

Declaration for EU Frequency Range: 109.295-175.481KHz Max RF power: -12.14dBµA at 10m distance

Package Contents





1. Keep the charger away from water and other liquid. 2. Please make sure the power is cut off before cleaning the charger 3. Use the charger between 0-40°C