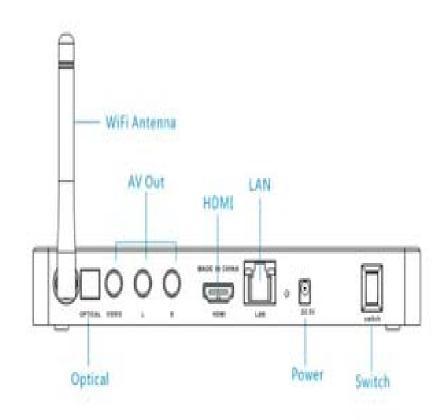
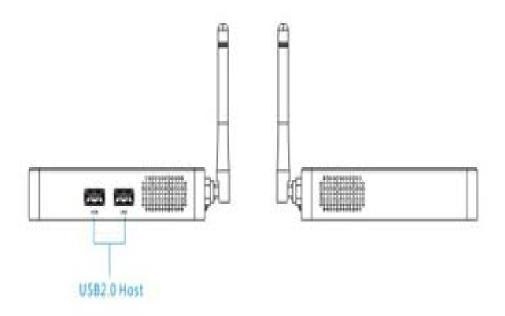
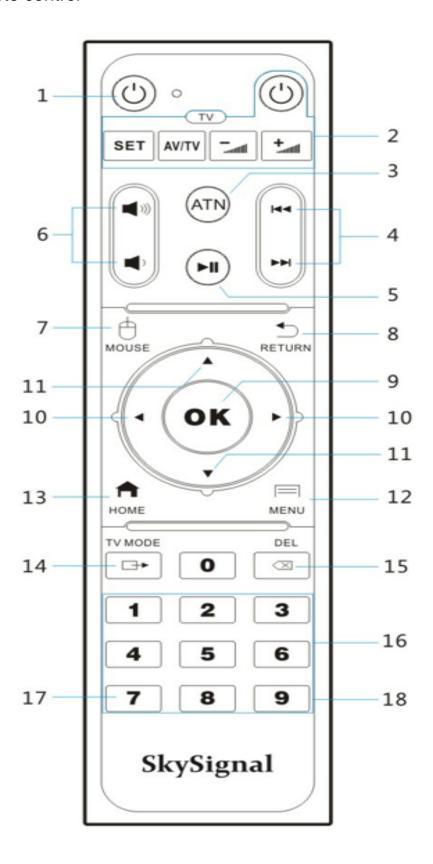
# 1.Outside view

# Set-top box host





### remote control



# 2.Key function

tem	Button	Description
1	(0)	Turn on / off smart TV box
2	ET METY TO SO	Buttons for TV
3	(ATN)	Start ATN Live TV
4		Page down/up
5	<b>(-II</b> )	Begin or pause playback
6	•	Volume controls
7	MOUSE	Enter/exit mouse mode
8	RETURN	Return to previous screen or exit program
9		OK/open channel list
10	(OK)	ARROW RIGHT/LEFT Volume +/-
11	•	ARROW UP/DOWN Next/previous channel

1	
12 ENU	Open menu
13 A	Go to home page
TV MODE  14 □→	Change resolution and display type
DEL Ø	Delete number or character
1 2 3	Input number
17 <b>7</b> SUBTITLE	Change subtitle track when playing video
18 <b>9</b>	Change audio track when playing video

#### 3.Connections

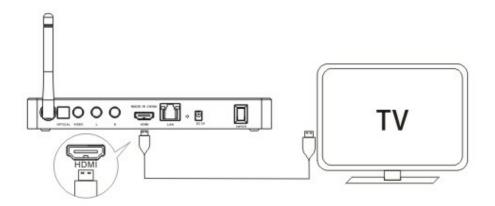
### Connecting to the power supply

- a.Connect the barrel connector of the AC adapter to the SMART TV BOX's DC IN Socket
- b. Connect the plug of the AC adapter to a power outlet.

#### Audio and video connections

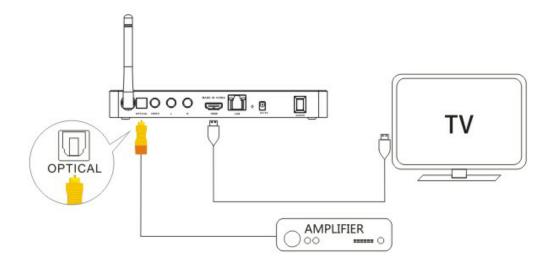
### a.Conecting to your TV via HDMI cable

- (1) Connect the HDMI cable to the SMART TV BOX's HDMI Socket;
- (2) Connect the other end of the cable to the HDMI Socket on TV;



## b. Connecting to Home Theater Receiver or Sound System


- (1)Connect the TV and SMART TV BOX with HDMI cable;
- (2) Connect the fiber-optic cable to the SMART TV BOX's digital audio ouput and connect the other end to your home theater receiver or sound system;

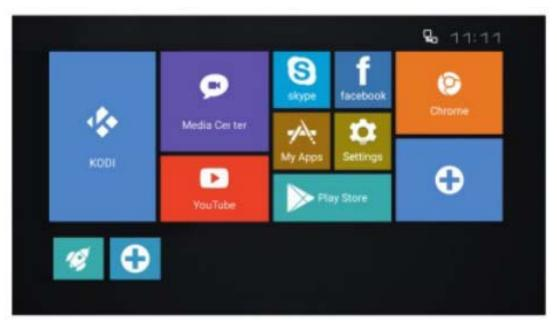


### **Network connections**

- (1) Connect the network cable to the SMART TV BOX's LAN port and connect the other end to the port of a switch/router;
- (2)Go to the SETUO -> WIRLESS &NETWORKS to adjust wired settings.

## 4. Getting started





### a. How to put on or remove apps from home page?

PUT ON:

Press"+"button on Home page -> Select the apps you want to put -> Press"OK" key on remote control -> Press "Complete" button to finish put on

#### Remove:

Press "My apps" -> Select the apps you want to remove from home page -> Press "OK" key on remote control -> Press "Cancle" button to remove

b.How to set one apps as default start one or close?

Press "My apps" -> Select the apps you want to default

start->Press"Menu" key on remote control -> Press "Default start"

button (same way going here to "Close Start"or"Uninstall" one apps)

Remind: You could go to Google Play or any other third party stores to download all of your favorote android based applications, and install them onto Himedia box.

#### **FCC STATEMENT:**

This device complies with Part 15 of the FCC Rules. Operation is subject to the following two conditions:

- (1) This device may not cause harmful interference, and
- (2) This device must accept any interference received, including interference that may cause undesired operation.

**Warning:** Changes or modifications not expressly approved by the party responsible for compliance could void the user's authority to operate the equipment.

NOTE: This equipment has been tested and found to comply with the limits for a Class B digital device, pursuant to Part 15 of the FCC Rules. These limits are designed to provide reasonable protection against harmful interference in a residential installation. This equipment generates uses and can radiate radio frequency energy and, if not installed and used in accordance with the instructions, may cause harmful interference to radio communications. However, there is no guarantee that interference will not occur in a particular installation. If this equipment does cause harmful interference to radio or television reception,

which can be determined by turning the equipment off and on, the user is encouraged to try to correct the interference by one or more of the following measures:

Reorient or relocate the receiving antenna.

Increase the separation between the equipment and receiver.

Connect the equipment into an outlet on a circuit different from that to which the receiver is connected.

Consult the dealer or an experienced radio/TV technician for help.

# **FCC Radiation Exposure Statement:**

This equipment complies with FCC radiation exposure limits set forth for an uncontrolled environment. This equipment should be installed and operated with minimum distance 20cm between the radiator & your body.