

FCC ID:2AOKB-D2131

Test Setup Photos

1. Conducted emission main's port front view




2. Conducted emission main's port side view






3. Radiated emission (9KHz-30MHz)




4. Radiated emission (30MHz-1GHz)





5. Radiated emission (above 1GHz)



6. RF measurement setup



(WIFI 5G)