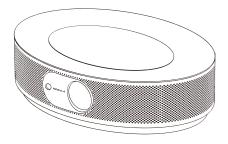
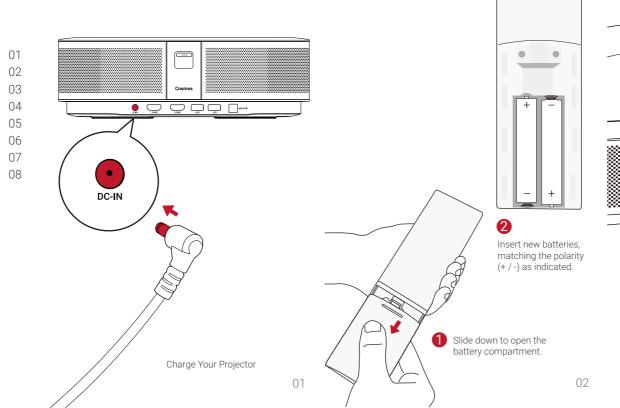


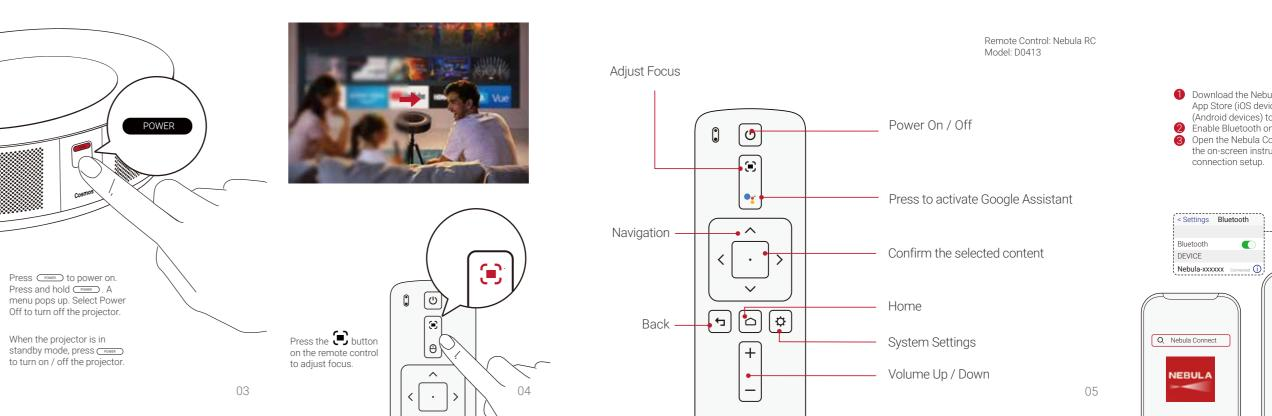
QUICK START GUIDE



Nebula Cosmos

Charge Your Projector	(
Prepare Remote Control	(
Power On / Off	(
Adjust the Focus	(
Control Buttons	(
Download Nebula Connect App	(
Chromecast™	(
Play Video from HDMI / USB Devices	(





Download the Nebula Connect app from the App Store (iOS devices) or Google Play (Android devices) to control your projector.
(Android devices) to control your projector.
(a) Dependence of the second sec





For FAQs and more information, please visit:

www.SeeNebula.com 🔀 support@SeeNebula.com

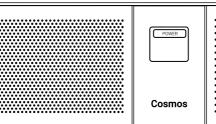
+1 (800) 988 7973 (US) Mon-Fri 9:00am - 5:00pm (PT) +44 (0) 1604 936200 (UK) Mon-Fri 6:00 - 11:00 (GMT) +49 (0) 69 9579 7960 (DF) Mo-Fr 6:00 - 11:00 +81 03 4455 7823 (日本)月 - 金 9:00 - 17:00

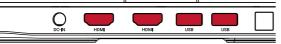
©Anker Innovations Limited, All rights reserved, NEBULA and the NEBULA logo are trademarks of Anker Innovations Limited, registered in the United States and other countries. Anker Innovations Limited Room 1318-19, Hollywood Plaza, 610 Nathan Road. Mongkok, Kowloon, Hong Kong



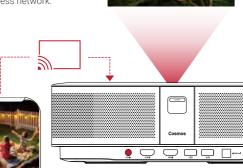
Wirelessly cast movies, games, and music from vour phone to Nebula Cosmos.

- 1 Play a video clip on your phone and then tap the cast icon 💭 on the video screen.
- 2 Select the device "D2140" you want to cast to. This projector will mirror the screen of the connected phone or computer.





Make sure Nebula Cosmos and your phone are connected to the sam wireless network.





Important Safety Instructions

- Due to the enclosure material, the product must only be connected to a USB 2.0 or higher.
- The adapter should be installed near the equipment and must be easily accessible.
- Do not use the device in an environment where the temperature is too high or too low. Never expose the device to strong sunshine or wet environments.
- The ideal temperature range for this product and its accessories is 41°F - 95°F / 5°C - 35°C.
- When charging, place the device in an environment with a temperature that ranges between 41°F - 77°F / 5°C - 25°C as well as good ventilation.
- Only use the charger provided by the manufacturer. Using unauthorized chargers may cause danger and violate the proiector's quarantee.
- This charger is for indoor use only.
- The charger type is NSA120EC-19063200 with output voltage / current of DC 19V / 6.32A. The plug of the adapter is considered as the disconnect device. Once unplugged, the charger is considered as disconnected from the power source.



Notice

C This product complies with the radio interference C requirements of the European Community.

Declaration of Conformity

Hereby, Anker Innovations Limited, declares that this device is in compliance with the essential requirements and other relevant provisions of Directive 2014/53/EU. For the Declaration of Conformity, visit the website: www.SeeNebula.com.

RF exposure information for D2140: The Maximum Permissible Exposure (MPE) level has been calculated based on a distance of d=20 cm between the device and the human body. To maintain compliance with RF exposure requirements, use products that maintain a 20cm distance between the device and human body.

Wi-Fi Operating Frequency Range(for D2140): 2412~2472MHz (2.4G); 5150~5250MHz, 5725~5850MHz (5G)

Wi-Fi Max Output Power(for D2140); 19.35dBm (ERIP for 2.4G); 22.09dBm(ERIP for 5G)

Bluetooth Operating Frequency Range(for D2140): 2402~2480MHz; Bluetooth Max Output Power: 9.2dBm (EIRP)

5150~5250 MHz can be used indoors only.

AT	BE	BG	HR	CY	CZ	DK
EE	FI	FR	DE	EL	HU	ΙE
IT	LV	LT	LU	MT	NL	PL
ΡT	RO	SK	SI	ES	SE	UK

RF warning statement for D0413:

The device has been evaluated to meet general RF exposure requirement. The device can be used in portable exposure condition without restriction.

Bluetooth Operating Frequency Range(for D0413): 2402~2480MHz Bluetooth Max Output Power(for D0413):4.346dBm(FIRP)

The following importer is the responsible party (contact for EU matters only)

Importer: Anker Technology (UK) Ltd

Importer Address: Suite B. Fairgate House, 205 Kings Road. Tyseley, Birmingham, B11 2AA, United Kingdom



Your product is designed and manufactured with high quality materials and components, which can be recycled and reused.

This symbol means the product must not be discarded as household waste, and should be delivered to an appropriate collection facility for recycling. Proper disposal and recycling helps protect natural resources, human health and the environment. For more information on disposal and recycling of this product, contact your local municipality, disposal service, or the shop where you bought this product.

FCC Statement

This device complies with Part 15 of the FCC Rules. Operation is subject to the following two conditions: (1) this device may not cause harmful interference, and (2) this device must accept any interference received, including interference tht may cause undesired operation.

Warning: Changes or modifications not expressly approved by the party responsible for compliance could void the user's authority to operate the equipment.

Note: This equipment has been tested and found to comply with the limits for a Class B digital device, pursuant to Part 15 of the FCC Rules. These limits are designed to provide reasonable protection against harmful interference in a residential installation

This equipment generates, uses and can radiate radio frequency energy and, if not installed and used in accordance with the instruction manual, may cause harmful interference to radio communications. However, there is no guarantee that interference will not occur in a particular installation. If this equipment does cause harmful interference to radio or television reception, which can be determined by turning the equipment off and on, the user is encouraged to try to correct the interference by one or more of the following measures:

- Reorient or relocate the receiving antenna.
- Increase the separation between equipment and receiver.
- Connect the equipment into an outlet on a circuit different from that to which the receiver is connected.
- Consult the dealer or an experienced radio/TV technician for

RF Exposure Information(SAR)

This equipment complies with FCC radiation exposure limits set forth for an uncontrolled environment. This equipment should be installed and operated with a minimum distance of 20cm between the radiator and your body.

This transmitter must not be co-located or operated in conjunction with any other antenna or transmitter.

Notice: Shielded cables

All connections to other computing devices must be made usina shielded cables to maintain compliance with FCC regulations.

The following importer is the responsible party. Company Name: Fantasia Trading LLC Address: 9155 Archibald Ave, Suite 202, Rancho Cucamonga, CA 91730. USA Telephone: 1-800-988-7973

R 모델명 : D2140 인증번호 : R-C-All-D2140 제품명 : 특정소출력 무선기기 (무선데이터통신시스템용 무선기기) 제조자및제조국가 : Anker Innovations Limited 제조국 : 중국 CHINA 제조년월 : 2020.05 해당무선설비는운용중전파혼신가능성이있음 해당무선설비는전파혼신가능성이있으므로인명안전과관련된서비스 는할수없음

모델명: D0413 NG 인증번호: R-C-All-D0413 제품명 : 특정소출력 무선기기 (무선데이터통신시스템용 무선기기) 제조자및제조국가 · Anker Innovations Limited 제조국 : 중국 CHINA 제조년월 : 2020.05 해당무선설비는운용중전파혼신가능성이있음 해당무선설비는전파혼신가능성이있으므로인명안전과관련된서비스 는할수없음

Pour obtenir un manuel d'utilis l'obtenir à partir de l'applicatio www.seenebula.com/download

Um ein vollständiges Benutzer es über die Nebula Connect Al herunterladen:

Per ottenere un manuale uten dall'APP Nebula Connect o dal www.seenebula.com/download

ى دليل مستخدم كامل ، يمكنك الحصول عليه من تطبيق

To get a full user manual, you can get it from the Nebula Connect APP or website: www.seenebula.com/downloads
Pour obtenir un manuel d'utilisation complet, vous pouvez l'obtenir à partir de l'application Nebula Connect ou de Webstie: www.seenebula.com/downloads
Um ein vollständiges Benutzerhandbuch zu erhalten, können Sie es über die Nebula Connect APP oder den Webstie herunterladen: www.seenebula.com/downloads
Per ottenere un manuale utente completo, puoi scaricarlo dall'APP Nebula Connect o dal webstie: www.seenebula.com/downloads
Para obtener un manual de usuario completo, puede obtenerlo de la aplicación Nebula Connect o del sitio web: www.seenebula.com/downloads
: أو موقع الويب Nebula Connect للحصول على دليل مستخدم كامل ، يمكنك الحصول عليه من تطبيق
www.seenebula.com/downloads
Para obter um manual completo do usuário, você pode obtê-lo no aplicativo ou no aplicativo Nebula Connect: www.seenebula.com/downloads
Om een volledige gebruikershandleiding te krijgen, kunt u deze verkrijgen via de Nebula Connect APP of website: www.seenebula.com/downloads
完全なユーザーマニュアルを入手するには、Nebula Connect APPまたはウェブサイト: www.seenebula.com/downloadsから入手できます。
완전한 사용자 설명서를 얻으려면 Nebula Connect APP 또는 웹 사이트에서 얻을 수 있습니다 : www.seenebula.com/downloads