



# Soundcore Flare S+

# User Manual

Bedienungsanleitung | Guide d'Utilisation | Guida d'Utilizzo Manual de Instrucciones | Manual de Instruções | 取扱説明書 用戶手册 | 사용자 메뉴얼 | Начальное руководство | حذيل الترحيب |

Model No.: A3163 5100500XXXX V02

01	English
11	Deutsch
21	Français
31	Italiano
41	Español
51	Portuguese
61	日本語
71	简体中文
81	한국어
91	Русский
101	لعَرَبِية

# **EN** Safety Instructions

- Avoid dropping.
- Do not disassemble.
- Soundcore Flare S+ can be immersed in water up to 1m for up to 30 minutes.
- · Avoid extreme temperatures.
- Do not use the device outdoors during thunderstorms.
- Use original or certified cables.
- Do not use any corrosive cleaner / oil to clean.

# What's Included

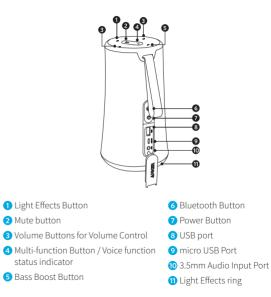




# At a Glance

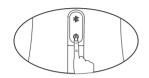
2 Mute button

status indicator

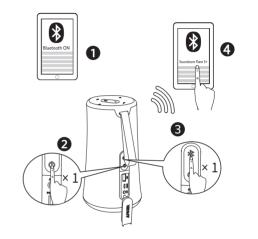


# **EN** Using Your Flare S+

## 1. Turn On / Off



On	Press
Off	Press and hold for more than 2 seconds





 When turned on, Flare S+ will automatically connect to the last connected device if available. If not, press and hold the Bluetooth pairing button to activate pairing mode.
 To pair a different device, press the Bluet ooth button to re-enter pairing mode. Then repeat the pairing steps.
 Having connection problems? Remove Flare S+ from your device's

Bluetooth history and ensure it's less than 3 feet away. Then try pairing again.

### b. Alexa setup









You need to set up Flare S+ on the Amazon Alexa app before you can start using the Alexa.

By using the Alexa, you can access all functions of Flare S+.

Note: Make sure your mobile phone stay connected to wifi or cellular network.

- 1. Press the power button on Flare S+ to switch it on. Connect Flare S+ to your mobile phone via Bluetooth.
- 2. Download the latest version of the Alexa app from Google Play or Apple App Store to your mobile phone.
- 3. Open the Alexa app on your mobile phone and login to your Alexa account (or sign up for an account).
- 4. Follow onscreen app instructions to complete the setup for Flare S+.
- 5. The voice function status indicator of Flare S+ will change to steady white and there will be a notification prompt once the setup is complete.
- 6. Your Flare S+ is ready for your voice commands.
  - O Solid white (Voice function status indicator) Far-field Alexa is ready

EN

#### EN c. Voice command

Say "Alexa" to access the Alexa Wizard and explore the huge library of smart functions such as the ability to answer questions, play music, control Alexa devices, shop online, and more.

Here are some simple commands:

Alexa, Wikipedia [name of a place / specific era of time]

Display the asked-for content from Wikipedia

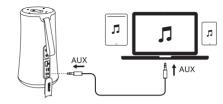
Alexa, show me the weekend forecast

Display the weekend weather forecast

Note: Alexa isn't available in all languages and countries.

Visit the Alexa official website for more voice command information: https:// developer.amazon.com/zh/alexa-voice-service

### d. AUX-In mode



### \*SoundLine AUX cable sold separately.



### e. Music control

5	Play / Pause
<b>1</b> ×2	Play Next Song
53	Play Previous Song
	Press to turn Bass Boost on



### f. Phone call control

5025	Press and hold for more than 2 seconds to activate the Alexa
5	Answer Call / End Call
5025	Reject Call / Switch between a call on hold and an active call
₹> <sup>32s</sup>	End current call and answer incoming call / $\mbox{End}$ current call and switch to call on hold
5025	Switch audio source between Speaker and Phone
5025	Put current call on hold and answer incoming call

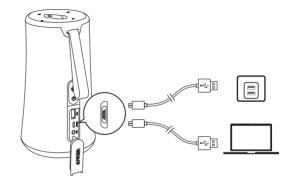
## g. Light Effects



**\*** 0<sup>25</sup> Press to turn Light Effects on

Press once to switch between Light Effect modes

Press and hold for 2 seconds to turn Light Effects Off



- Slow flashing red (Power indicator)	Low Battery
<ul> <li>Solid red (Charging indicator)</li> </ul>	Charging
Off (Charging indicator)	Fully Charged

### EN 3. Soundcore App

Download the Soundcore app for an enhanced product experience. Follow onscreen instructions to set up Soundcore app.

#### 🔀 When not in use, store your speaker in a cool place.

The speaker turns off automatically when disconnected from power for 1 hour.

#### EU Declaration of Conformity

We, hereby declare that the essential requirements set out in the RED Directive 2014/53/EU, have been fully fulfilled on our product with indication as below: Product Name:Soundcore Flare S+, Brand Name / Model:Soundcore/A3163 The following standards have been applied for the investigation of compliance:

EN 60065: 2014; EN 62479: 2010; Draft EN 301489-1 V2.2.0; Draft EN 301489-17 V3.2.0; EN 300328 V2.1.1;

Furthermore, the ISO requirement for the in-process quality control procedure as well as the manufacturing process has been reached. The technical document as well as the test reports will be kept for a period at least 10 years after the last product has been manufactured at the disposal of the relevant national authorities of any Member State for inspection.

Detail contact information for this declaration has been listed below as the window of any issues relevant for this declaration.

Manufacturer Information: Anker Innovations Limited Room 1318-19, Hollywood Plaza, 610 Nathan Road, Mongkok, Kowloon, Hong Kong Name/Title: Louis Oi/manger

# louis Qi

Signature / stamp Date: 2018-11-05

Bluetooth Maximum output power: 4dBm Bluetooth Frequency band: 2.4G band (2.4000GHz-2.4835GHz)

# **EN** Specifications

Specifications are subject to change without notice.

Input: 5 V == 2 A Charge out: 5V/1A Audio output: 10W x 2 Battery capacity: 3150 mAh, 7.4V Charging time: 3.5 hours Playtime (varies by volume level and music content): 16 hours Size: 100 x 100 x 182 mm Weight (without packaging): 853 g / 30.1 oz Bluetooth version: V4.2 Bluetooth range: 20 m / 66 ft

Please note that your rights under applicable law governing the sale of consumer goods remain unaffected by the warranties given in this Limited Warranty.

# **Customer Service**

Kundenservice | Service Client | Servizio ai Clienti | Atención al Cliente Serviço de Apoio ao Cliente | カスタマーサポート | 客服支持 고객 서비스 | Обслуживание клиентов | خدمة العلام |



#### 18-month limited warranty

أ 18 Monate beschränkte Herstellergarantie | Garantie limitée de 18 mois Garanzia limitata 18 mesi | Garantía limitada de 18 meses 18 meses de garantia limitada | 18ヶ月保証 | 18个月质保期 18개월의 제한 보증이 적용됩니다 Ограниченная гарантия на 18 месяцев | شير أ محدودة | 18 شير أ



#### Lifetime technical support

Lebenslanger technischer Support | Support technique à vie Supporto tecnico a vita | Asistencia técnica de por vida Suporte técnico ao longo da vida útil do produto. テクニカルサポート | 终身客服支持 | 기술 지원이 평생 제공됩니다 Техническая поддержка на весь срок эксплуатации Ісал Івіда мала Перевана на весь срок эксплуатации



### service@soundcore.com

+1 (800) 988 7973 (US) Mon-Fri 9:00 - 17:00 (PT) +44 (0) 1604 936200 (UK) Mon-Fri 6:00 - 11:00 (GMT) +49 (0) 69 9579 7960 (DE) Mon-Fri 6:00 - 11:00 +81 03 4455 7823 (日本)月 - 金 9:00 - 17:00 +86 400 0550 036 (中国)周一至周五 9:00 - 17:30 +82-2-6464-7088 (한국)월 ~ 吕 9:00-17:30 For FAQs and more information, please visit:

