


# Test setup photos

**- 9** kHz ~ **30** MHz




- 30 MHz ~ 1 GHz






### - Conducted Emission

#### - Front




#### - Rear






## - E-Field





#### - B axis






### - C axis




#### - D axis






#### - E axis



### - H-Field

#### - A axis





#### - B axis




#### - C axis





#### - D axis



#### - E axis

