


Company: Doven

Report No.: JANU01 – Test Setup Photos


PHOTOS - TEST SETUP



1. Test Setup Photographs



DC31DC Digital Emissions




DC31DC Transmitter Spurious Emissions 1-18GHz

This test report may be reproduced in full only. The document may only be updated by MiCOM Labs personnel. All changes will be noted in the Document History section of the report.




DV11AC Transmitter Digital Emissions

This test report may be reproduced in full only. The document may only be updated by MiCOM Labs personnel. All changes will be noted in the Document History section of the report.




DV11AC Transmitter Spurious Emissions 1-18GHz

This test report may be reproduced in full only. The document may only be updated by MiCOM Labs personnel. All changes will be noted in the Document History section of the report.



DV21AC Transmitter Spurious Emissions 1-18GHz


This test report may be reproduced in full only. The document may only be updated by MiCOM Labs personnel. All changes will be noted in the Document History section of the report.



DV21DC Transmitter Spurious Emissions 1-18GHz

This test report may be reproduced in full only. The document may only be updated by MiCOM Labs personnel. All changes will be noted in the Document History section of the report.

1.1.1. Test Setup - CE - AC Conducted Emissions



DV21AC Conducted Emissions AC mains Front View

This test report may be reproduced in full only. The document may only be updated by MiCOM Labs personnel. All changes will be noted in the Document History section of the report.



DV21AC Conducted Emissions AC mains Side View

This test report may be reproduced in full only. The document may only be updated by MiCOM Labs personnel. All changes will be noted in the Document History section of the report.



575 Boulder Court
Pleasanton, California 94566, USA
Tel: +1 (925) 462 0304
Fax: +1 (925) 462 0306
www.micomlabs.com