Important Product Information

Safety, compliance, recycling, and other important information regarding your Zing can be found in the Zing App in Settings > Legal & Compliance.

Zing Terms & Policies

Zing is a smart night light. Before using Zing, please read the terms for Zing located at https://zing.fm/#/devicesupport. Please also read all rules and policies for Zing, including the zing.fm Privacy Notice at https://zing.fm/#/legal and the terms found in the Zing App in Settings > Legal & Compliance. These terms, notices, and policies are, collectively, the "Agreements." By using your Zing, you agree to be bound by the Agreements.

Zing is covered by a Limited Warranty, detailed in the Zing App in Settings > Legal & Compliance and at https://zing.fm/#/devicesupport.

Getting started with Zing

Using your Zing

Zing is a beautiful light and motion sensor night light. Just plug Zing into a power outlet and enjoy. With multiple Zing night lights plugged in, each will learn and light your path at night. Download the free Zing App to gain even more benefits from your device.

Zing App

The free Zing App helps you get more out of your Zing. It's where you manage your Zing, initiate and schedule effects, etc.

Give us your feedback

We want to hear about your experience. Use the Zing App to send us feedback or email us at <u>feedback@zing.fm</u>

Zing + Alexa Voice Commands

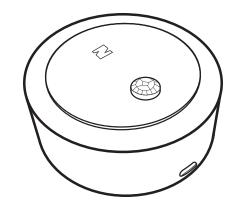
Use Zing's voice command powered Bluetooth Device Locator to find nearby Bluetooth enabled devices.

"Alexa, ask Locator to find My Keys"

"Alexa, ask Locator where's my stuff"

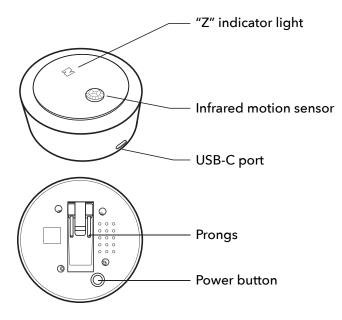
© Factory Method, LLC. All rights reserved. Zing, Zing Night Light, Zing Path Glow, Path Glow and the Zing logo are trademarks of Factory Method, LLC.





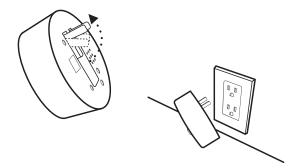


Getting to know Zing



1. Plug in Zing

Extend the **prongs** and plug your **Zing** into a power outlet. The "Z" **indicator light** on the front plate will illuminate white.



Stop now and enjoy the world's first learning night light. Alternatively, continue to steps 2 & 3 to fully enable all Zing features.

2. Download the Zing App

Download the free Zing App to your smartphone or tablet. Start the download process in your mobile browser at:

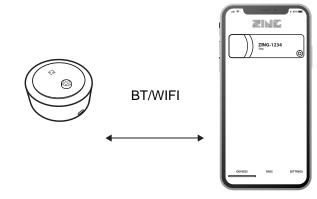
https://zing.fm/app



3. Connect to Zing

Once installed, you can use the Zing App to connect & control your your Zing night lights.

Launch the Zing app while in Bluetooth range to the your Zing device. (max. 30ft / 10m)



FCC Statement

Any Changes or modifications not expressly approved by the party responsible for compliance could void the user's authority to operate the equipment.

This device complies with part 15 of the FCC Rules. Operation is subject to the following two conditions:

- (1) This device may not cause harmful interference, and
- (2) This device must accept any interference received, including interference that may cause undesired operation.

FCC Radiation Exposure Statement:

This equipment complies with FCC radiation exposure limits set forth for an uncontrolled environment . This equipment should be installed and operated with minimum distance 20cm between the radiator your body.