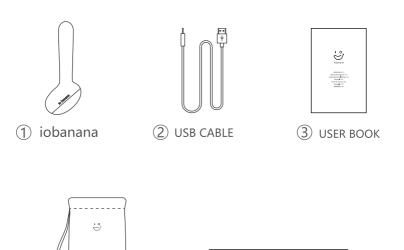


USER BOOK / 2 Benutzerhandbuch / 9 Gebruikershandleiding / 16 Manuel / 23 Guía de usuario / 30 Manuale / 37 操作说明 / 44

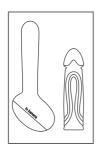
CONTENTS



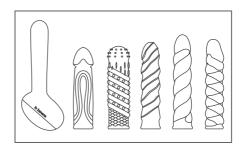
4 TRAVEL BAG

(5) HYGIENIC SEAL

NOTE:Please, check your iobanana® before removing the hygiene seal.
 There is no exchange or refund after removal.







DELUXE PACK

Foreword

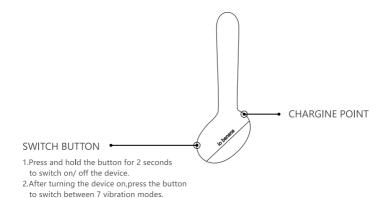
Congratulations on buying **iobanana**®, the first ever role play sex toy, which can fulfil your fantasy of having sex with different types of men. Our vibrator has been developed to make things easy and enhance your pleasure,by using **iobanana**® App and the changeable sleeves (Deluxe Pack). The shape is bionic, and the egg-shaped base allows you to direct and move the vibrator easily.

 $\label{thm:constraint} \mbox{Visit our website $\underline{$www.iobanana.com}$ for any further information,} \\ \mbox{alternatively contact our Consumer Service at $\underline{user@iobanana.com}$ or your reseller.}$

We wish you a lot of fun and unlimited pleasure!

USE GUIDE

Manual control



The iobanana® can be fully charged in 3hours. There is a short vibe when your iobanana® is charging.

Smart phone control



The iobanana® App is available for ANDROID on Google Play and iOS on Apple Store. The App will be installed in the languages of your smart phone. In case your language is not available with the App, ENGLISH is the default setting.

iobanana®

To pair the vibrator with the App, please, switch on the Bluetooth on your smartphone.



Turn on bluetooth



Press and hold the button for 2seconds to switch on the **iobanana**®

App FEATURES



Shake and Vibe

The Slide icon allows you to set up the vibration strength.

The Shake icon allow you to transfer your smartphone move into vibrations. This feature gives you complete control of the vibrator. It can be used during the default vibration modes or the standby mode.



Information

This page gives you more information about the vibrator and each sleeve, such as name, color, length and width. You can open the left side blank to choose the sleeve information to show.



Video / Pictures

You can add, take pictures, import and store your favourite multimedia on the App. Just follow the App menu.



Password Protection

You can password protect the App to avoid access of third parties. Click on the main menu button on the left top corner. The App will ask you a reminder question in case you loose or forget your password.



Re-Setup of Password

In case you forget or lose your password, click on the "FORGOT PASSWORD" link to show you the reminder question you set up. In case you don't remember the password after the reminder question is shown, you will need to uninstall and install again the App.

TECHNICAL SPECIFICATIONS

Name: iobanana®

Model: One (BASIC, DELUXE, SLEEVES)

Application: Adult

Connection: Bluetooth® 4.0

 Sizes:
 185 / 150 / 145 / 190 / 175 / 195mm

 Color:
 blue/ pink/ mint/ wine/ skin yellow/ brown

Material: Body-safe Silicone with ABS

Battery user time: up to 2 hours

Vibrations: 7 modes each

Waterproof: IP7 certificated

If you bought the **iobanana**® Deluxe Pack, the vibrator recognizes automatically the sleeve of the 5 that you have put on it.

Using your App, you can choose between 7 vibration modes and 4 powers, it means 28 different settings of each sleeve, and you can even personalize the vibration strength.

The main page shows you the following info:

HARD: the silicon hardness of the vibrator or of the sleeve you have put on.

FORCE: the size, texture and surface.

VIBRA: the default vibration strength of the vibrator or of the sleeve.

Usage Instructions

iobanana® is waterproof: you can use it in the shower and in the bathtub (max. 12h under 1 meter / 3 feet).

Cleaning

Before and after use of **iobanana**® vibrator and sleeves, always clean all carefully. Use warm water and soap or a good quality sex toy detergent. Make sure you rinse properly.

Using Lubricants

If you want to use a lubricant with your **iobanana**® , we recommend good quality water-based ones.

Hygiene

For hygienic reasons, do not use **iobanana**® during the period or pregnancy.

Do not share it with other people.

When carry your iobanana® in the handbag or suitcase, please keep it a safe container or use the iobanana® Travel bag.

Safety

Do not open or dismantle the vibrator. Keep the appliance dry before charging. Do not expose the appliance to any extreme heat (max. 50°C)

Environment and manufacture

iobanana® is manufactured in accordance with strict safety and hygiene standards. In the interest of protecting the environment, please do not dispose of the product in the household waste. Electronic devises like vibrators must be disposed by appropriate waste collectors. Thank you!

Warranty

iobanana® warranty period is 1 year from the retail purchase.

The warranty of 12 months does not cover the following:

- Damage caused by repairs made by anyone who is not a representative.
- Damage caused by accident or improper use, such as liquid damage, scratches or cracked from dropping the device, or not comply of the waterproofness specification.
- Normal wear and tear.

In case of questions, please, contact us by : user@iobanana.com

Copyright by Realwu ITE Companies. **iobanana**® is a registered Trademark of Realwu. Bluetooth® is a registered Trademark of Bluetooth SIG. **iobanana**® products are patent protected. (ZL 2016 3 0544106.8 shape of iobanana,ZL 2016 3 0543852.5 shape of Alien ,ZL 2016 3 0553889.6 shape of Black,ZL 2016 3 0544109.1 shape of Ice Cream,ZL 2016 3 0543919.5 shape of Unicon).Competed PCT/CN2017/113686 technology of smart recognizing system.The contents of the User Guide, the official website www.iobanana.com and the **iobanana**® App are © Realwu ITE Companies.Reproduction is not permitted. Products maybe changed for improvements without prior notice.

DISCLAIMER: Using **iobanana**® is at User's own risk. Neigher Realwu ITE companies, nor its resellers assume any responsibility or liability for the use of the vibrator device, App and sleeves.

DESIGNED BY REALWU.
ASSEMBLED IN CHINA.

EUROPE AND AMERICA ITE Europe Limited 71-75 Shelton Street Covent Garden, London WC2H 9JO

Company reg. no. 10193693

ASIA Dalian Realwu Technology Co.,Ltd No.332 zhongnan RD,zhongshan District Dalian,PR.CHINA 116034



IC Caution

- English:

This device complies with Industry Canada licence-exempt RSS standard(s). Operation is subject to the following two conditions:

- (1) This device may not cause interference, and
- (2) This device must accept any interference, including interference that may cause undesired operation of the device.
- French:

Le présentappareilestconforme aux CNR d'Industrie Canada applicables aux appareils radio exempts de licence. L'exploitationestautorisée aux deux conditions suivantes:

- (1) l'appareil ne doit pas produire de brouillage, et
- (2) l'utilisateur de l'appareildoit accepter tout brouillageradioélectriquesubi, mêmesi le brouillageest susceptible d'encompromettre le fonctionnement.

FCC Caution

This device complies with part 15 of the FCC Rules. Operation is subject to the following two conditions:

- (1) This device may not cause harmful interference, and
- (2) this device must accept any interference received, including interference that may cause undesired operation.

Any Changes or modifications not expressly approved by the party responsible for compliance could void the user's authority to operate the equipment.

Note: This equipment has been tested and found to comply with the limits for a Class B digital device, pursuant to part 15 of the FCC Rules. These limits are designed to provide reasonable protection against harmful interference in a residential installation. This equipment generates uses and can radiate radio frequency energy and, if not installed and used in accordance with the instructions, may cause harmful interference to radio communications. However, there is no guarantee that interference will not occur in a particular installation. If this equipment does cause harmful interference to radio or television reception, which can be determined by turning the equipment off and on, the user is encouraged to try to correct the interference by one or more of the following measures:

- -Reorient or relocate the receiving antenna.
- -Increase the separation between the equipment and receiver.
- -Connect the equipment into an outlet on a circuit different from that to which the receiver is connected.
- -Consult the dealer or an experienced radio/TV technician for help.

RF warning for Portable device:

The device has been evaluated to meet general RF exposure requirement. The device can be used in portable exposure condition without restriction.