

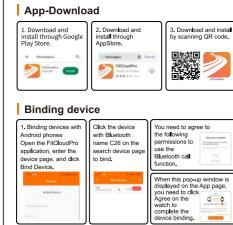
## **USER MANUAL** SMART WATCH

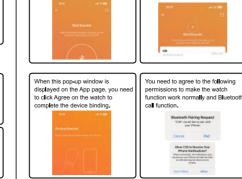
SHENZHEN YUNJI INTELLIGENT TECHNOLOGY CO.,LTD

202, Building A2, Silicon Valley Power Intelligent Terminal Industrial Par No. 20, Dafu Industrial Zone, Kukeng Community, Guanlan Street, Longhua District, Shenzhen

# Watch Introduction Full screen touch: slide down to enter the status setting bar, slide up to view the notice, slide left to enter the main function interface, and slide right to enter the split screen menu; POWER key: wake up the screen/enter the function menul/return to the dial. SPORT key: wake up the screen/fun off the screen/press and hold to enter the sports menu/support customization. Power Key Microphone Charging guide







Click the device with Bluetooth name

2. Binding devices with iOS mobile

phones Use iOS mobile phone to bind dev Open FitCloudPro application, ent





Audio setup


Open the watch Bluetooth call function and play mobile media audio function.


Daily data

Support daily calories, steps, distance data and target records. It supports recording the total steps in 24 hours and the walking steps in each period. Support to view the history of steps in the past seven days.











Other functions





Bluetooth calls, common contacts, call records, voice assistant, sports records, women's health, blood pressure monitoring, breathing training, stopwatch, timer, alarm clock, message push, calendar, rest screen display and other functions.

FAQ

2. How can the device be supported to the "Unbind" button and select OK to unbind, Android phone
On the "Device" page of the APP, dick the "Unbind" button and select OK to unbind, iPhone
2.1 On the "My" - "Device Information" page of APP, dick the "Unbind" button;
2.2 Under "Settings" - "Bluetooth" - My device" of the iPhone, select the bracelet to be unbound, click the blue "I" sign at the back, and then dick "Ignore this device," Note: If the iPhone does not ignore the device, it will not be able to search the device when it is bound again, and it will still receive a reminder notice when there are reminders such as information and phone calls.

1. Why is there a reminder on QQ, WeChat and other information, but not on the bracelet?

#### 3. Why are Android phones easy to disconnect?

2. How can the device be unbound from the phone?

The APP must be running in the background so that Bluetooth will not automatically disconnect, but the Android mobile phone system memory management will force th APP to close, We need to manually turn off the power saving mode of the mobile phone system or add the APP to the green background of system management so that the APP will not be forced to close.

### FCC Caution:

This device complies with part 15 of the FCC Rules. Operation is subject to the following two conditions: (1) This device may not cause harmful interference, and (2) this device must accept any interference that may cause undesired operation. Any Changes or modifications not expressly approved by the party responsible for compliance could void the user's authority to operate the equipment. Note: This equipment has been tested and found to comply with the limits for a Class B digital device, pursuant to part 15 of the FCC Rules. These limits are designed to provide reasonable protection against harmful interference in a residential installation. This equipment generates uses and can radiate radio frequency energy and, if not installed and used in accordance with the instructions, may cause harmful interference in a residential installation.

to radio communications. However, there is no guarantee that interference will not occur in a particular installation. If this equipment does cause harmful interference by one or more of the

#### following measures:

-Reorient or relocate the receiving antenna.

-Increase the separation between the equipment and receiver.

-Connect the equipment into an outlet on a circuit different from that to which the

receiver is connected.

-Consult the dealer or an experienced radio/TV technician for help.

The device has been evaluated to meet general RF exposure requirement. The device

can be used in portable exposure condition without restriction.