
## **EXHIBIT D - TEST SETUP PHOTOGRAPHS**

Conducted emissions front View 2PIN




Conducted emissions side View 2PIN




Conducted emissions front View 4PIN



Conducted emissions side View 4PIN



**Radiated Emission Above 30MHz View** 



Radiated Emission Below 30MHz View




## H-field and E-field Strength

Position A: 15 cm




Position B: 15 cm



Position C: 15 cm



Position D: 15 cm



Position E: 20 cm

