

TOBY

Appendix IV **EUT Internal Photographs**

Photo 7 Internal of EUT




Photo 8 Internal of EUT



FCC ID: 2ANJP-APS13T TB-RF-074-1.0



Report No.: TB-FCC163527 Page: 7 of 12

Photo 9 Internal of EUT



Photo 10 Appearance of PCB



FCC ID: 2ANJP-APS13T TB-RF-074-1.0



Report No.: TB-FCC163527 Page: 8 of 12

Photo 11 Appearance of PCB





Photo 12 Appearance of PCB



FCC ID: 2ANJP-APS13T TB-RF-074-1.0



Report No.: TB-FCC163527
Page: 9 of 12

Photo 13 Appearance of PCB





Photo 14 Appearance of PCB



FCC ID: 2ANJP-APS13T TB-RF-074-1.0



10 of 12






Photo 16 Appearance of PCB



FCC ID: 2ANJP-APS13T TB-RF-074-1.0