




# 15. Antenna Requirement

### 15.1 Limit

15.203 requirement: For intentional device, according to 15.203: an intentional radiator shall be designed to ensure that no antenna other than that furnished by the responsible party shall be used with the device.

### 15.2 Test Result

The EUT antenna is PCB antenna, fulfill the requirement of this section.




No.: BCTC/RF-EMC-005 Page 64 of 68




## 16. EUT Photographs

### **EUT Photo 1**



#### **EUT Photo 2**



No.: BCTC/RF-EMC-005 Page 65 of 68 / / Edition: A4




## 17. EUT Test Setup Photographs

### **Conducted emissions Photo**





### **Radiated Measurement Photos**



No.: BCTC/RF-EMC-005 Page 66 of 68 // / Edition: A4







No.: BCTC/RF-EMC-005 Page 67 of 6



# **STATEMENT**

1. The equipment lists are traceable to the national reference standards.

2.The test report can not be partially copied unless prior written approval is issued from our

lab.

3. The test report is invalid without stamp of laboratory.

4. The test report is invalid without signature of person(s) testing and authorizing.

5. The test process and test result is only related to the Unit Under Test.

6. The quality system of our laboratory is in accordance with ISO/IEC17025.

7.If there is any objection to report, the client should inform issuing laboratory within 15 days from the date of receiving test report.

#### Address:

1-2/F., Building B, Pengzhou Industrial Park, No.158, Fuyuan 1st Road, Tangwei, Fuhai Subdistrict, Bao'an District, Shenzhen, Guangdong, China

TEL: 400-788-9558

P.C.: 518103

FAX: 0755-33229357

Website: http://www.chnbctc.com

E-Mail: bctc@bctc-lab.com.cn

\*\*\*\* END \*\*\*\*

No.: BCTC/RF-EMC-005 Page 68 of 68 / / / Edition: A4