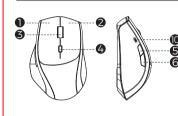
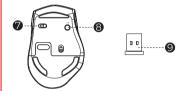


Product Overview





2. Right Button 3. Scroll Wheel 4. Mode Button 5. Back Button

1. Left Button

10. Mode Indicator Light

6. Forward Button 7. On/Off Switch 8. dpi Button 9. USB Receiver

Product Specifications

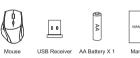
Product Name : Multi-mode wireless mouse Model No. M03
Model No. M03
Materials : ABS, Electronic Parts
Rated Voltage : Please refer to the product
body label

Support Bluetooth & 2.4G Mode Support Biuetooti & 2.49 Mious
Button Number : 7
Working Temperature : 0°C~40°C
Dimension : 70 x 104 x 42mm
Weight : 70g (without battery) Made in China Manufacture Date : 2021 Nov

Compatable OS by Mode:

- -2.4G mode Windows 98/ME/2000/XP/Vista/7/8/10, Mac/Linux
- Bluetoothmode Windows 8/10, Mac/Linux Windows XP/Vista/7/8/10, Mac/Linux

Contains



How To Use

- Use under 2.4G

- Press and slide the product's button cover to take out insulation tape and USB receiver.
 Insert USB receiver into USB port of
- computer. Turn @ On/Off switch button to
- Short press Mode Button. First Mode indicator light turns to red and turn off.
- Use under Bluetooth mode Short press @ Mode Button to change the mode to Bluetooth mode. 2nd or 3rd Mode indicator light turns to blue and turns off.
- It is required to pair the product to your device (computer) when first time to use under Bluetooth mode.Long press Mode Button for 3 sec. Mode indicator light start to blink rapidly. Check your device and select BT Mouse and confirm pairing.
- Back /Forward Button The function can be used in the web browsing of the Windows system, Back Button returns to the next page (usually less used) ; the forward button returns to the previous page
- dpi adjustment The product support dpi : 1000/1600/2400. dpi initial setting is 1600.

 Press dpi Button at the bottom of the mouse to adjust the sensitivity of the mouse.

Safety Attention

- In order to prevent accidents such as product damage or fire, be sure to read the following precautions.
- Children may accidentally eat products or components, please keep out reach of
- children.

 2. Keep the product dry, do not put it in
- humid circumstance to avoid short circuit.

 3. Do not expose it to the sun or high heat.
 High heating will short lifespan of electronic components, damage battery and deform some plastic parts.

 4. Do not put it in cold circumstance to
- avoid damage to PCB board.
 5. Do not attempt to take apart the product,
- especially non-professionals.

 6. Do not fall, vibrate strongly, strike with hard objects, to avoid damage to inner
- electronic circuit.
- 7. Do not use high chemical products, detergent to clean the item.
 8. Do not scratch the surface with sharp items to avert damaging the case and appearance.

Declaration Of The Presence Condition Of The Restricted Substances Marking

Equipment name : Multi-mode wireless mouse Type designation (Type): M03 Restricted substances and its chemical symbols

FC (E RÓHS @ 🗵

Dongguan Couso Technology Co.,Ltd. Address: No.26 Minye Road, Tangxia town, Dongguang City, Guangdong Province, China