

FCC 47 CFR PART 15 SUBPART C **ISED CANADA RSS-247 ISSUE 2**

TEST PHOTOS AND DIAGRAMS

FOR

MAGIC LEAP ONE – LIGHTPACK LIGHTWEAR

MODEL NUMBER: M1001/M1002

FCC ID: 2AM5NM1000 IC: 23045-M1000

REPORT NUMBER: R11694639-EP5

ISSUE DATE: 2018-06-25

Prepared for MAGIC LEAP, INC. **7500 WEST SUNRISE BOULEVARD** PLANTATION, FL 33322, USA

Prepared by **UL LLC** 12 LABORATORY DR. **RESEARCH TRIANGLE PARK, NC 27709 USA** TEL: (919) 549-1400



NVLAP Lab code: 200246-0

Revision History

Ver.	lssue Date	Revisions	Revised By
1	2018-06-25	Initial Issue	Brian T. Kiewra

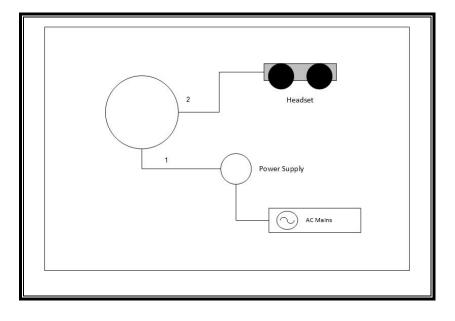
Page 2 of 13

TABLE OF CONTENTS

1.	SETUP DIAGRAM FOR TESTS	4
2.	SETUP PHOTOS	5
EN	D OF REPORT	Error! Bookmark not defined.

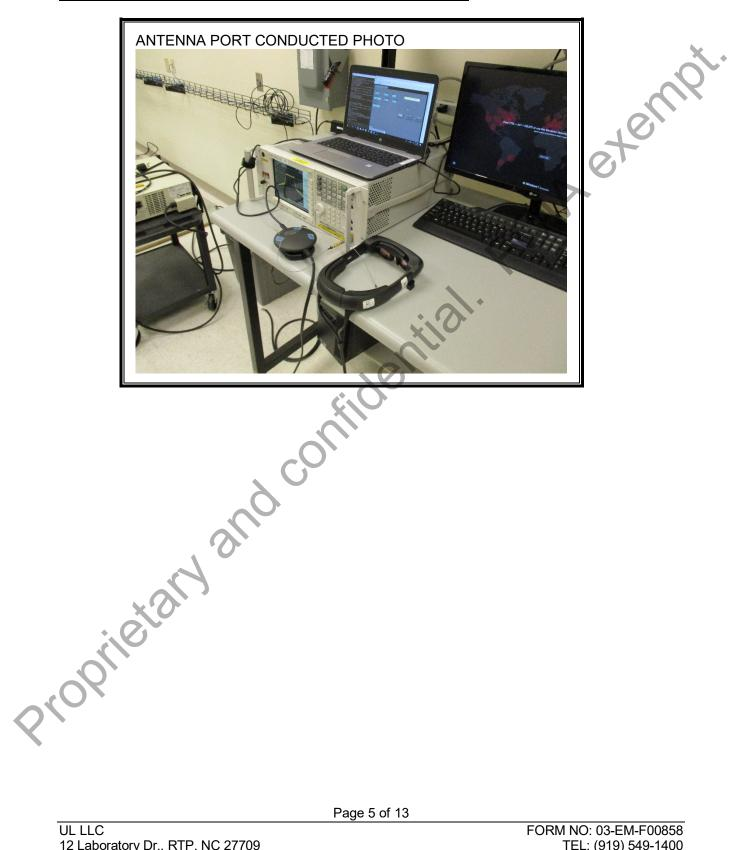
Page 3 of 13

1. SETUP DIAGRAM FOR TESTS



Page 4 of 13

2. SETUP PHOTOS ANTENNA PORT CONDUCTED RF MEASUREMENT SETUP



Page 5 of 13

RADIATED RF MEASUREMENT SETUP (BELOW 1 GHz) - MIMO MODE TESTING



Page 6 of 13

RADIATED RF MEASUREMENT SETUP (ABOVE 1 GHz) - MIMO MODE TESTING



Page 7 of 13




Page 8 of 13

RADIATED RF MEASUREMENT SETUP (BELOW 1 GHz) - SISO MODE TESTING




Page 9 of 13

RADIATED RF MEASUREMENT SETUP (ABOVE 1 GHz) - SISO MODE TESTING




Page 10 of 13

RADIATED RF MEASUREMENT SETUP FOR PORTABLE CONFIGURATION



Page 11 of 13

UL LLC FORM NO: 03-EM-F00858 12 Laboratory Dr., RTP, NC 27709 TEL: (919) 549-1400 *This report shall not be reproduced except in full, without the written approval of UL LLC.*



POWERLINE CONDUCTED EMISSIONS MEASUREMENT SETUP



Page 13 of 13

UL LLC FORM NO: 03-EM-F00858 12 Laboratory Dr., RTP, NC 27709 TEL: (919) 549-1400 *This report shall not be reproduced except in full, without the written approval of UL LLC.*