

### FCC 47 CFR PART 15 SUBPART C ISED CANADA RSS-247 ISSUE 2

#### **SETUP PHOTOS**

**FOR** 

**MAGIC LEAP ONE – LIGHTWEAR** 

MODEL NUMBER: M1001/M1002

FCC ID: 2AM5NM1000 IC: 23045-M1000

REPORT NUMBER: R11694639-EP3

**ISSUE DATE: 2018-06-13** 

Prepared for MAGIC LEAP, INC. 7500 WEST SUNRISE BOULEVARD PLANTATION, FL 33322, USA

Prepared by
UL LLC
12 LABORATORY DR.
RESEARCH TRIANGLE PARK, NC 27709 USA
TEL: (919) 549-1400



# **Revision History**

Ver.	Issue Date	Revisions	Revised By
1	2018-06-13	Initial Issue	Brian T. Kiewra

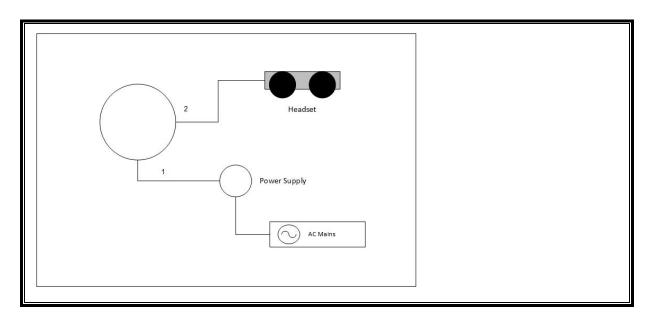
DATE: 2018-06-13

# **TABLE OF CONTENTS**

1.	SETUP DIAGRAM FOR TESTS	4
2.	SETUP PHOTOS	5
FΝΓ	OF REPORT	10

DATE: 2018-06-13

### 1. SETUP DIAGRAM FOR TESTS




DATE: 2018-06-13


#### DATE: 2018-06-13 IC: 23045-M1000

### 2. SETUP PHOTOS

#### ANTENNA PORT CONDUCTED RF MEASUREMENT SETUP




### RADIATED RF MEASUREMENT SETUP (BELOW 1 GHz)




DATE: 2018-06-13


### RADIATED RF MEASUREMENT SETUP (ABOVE 1 GHz)



DATE: 2018-06-13


#### RADIATED RF MEASUREMENT SETUP FOR PORTABLE CONFIGURATION






Page 8 of 10

DATE: 2018-06-13



DATE: 2018-06-13

## POWERLINE CONDUCTED EMISSIONS MEASUREMENT SETUP



### **END OF REPORT**

Page 10 of 10

DATE: 2018-06-13