PHONE: 888.472.2424 OR 352.472.5500 EMAIL: <u>INFO@TIMCOENGR.COM</u>

WEB: HTTP://WWW.TIMCOENGR.COM



# **RF Exposure Evaluation Report**

P		
APPLICANT	FLORIDA, STATE OF	
ADDRESS	DEPARTMENT OF TRANSPORTATION  605 SUWANNEE St MS 90	
	TALLAHASSEE FLORIDA 32399-0450 USA	
FCC ID	2ALYPDR-06T	
MODEL NUMBER	DR-06T	
PRODUCT DESCRIPTION	VHF MOBILE TRANSCEIVER	
DATE SAMPLE RECEIVED	05/17/2017	
FINAL TEST DATE	04/23/2019	
PREPARED BY	Franklin Rose	
TEST RESULTS	□ FAIL	

Report Number	Report Version	Description	Issue Date
858UT19 MPE_TestReport_	Rev1	Initial Issue	05/02/2019
858UT19 MPE_TestReport_	Rev2	Updated with High Power	09/16/2019

THE ATTACHED REPORT SHALL NOT BE REPRODUCED EXCEPT IN FULL WITHOUT THE WRITTEN APPROVAL OF TIMCO ENGINEERING, INC.



# TABLE OF CONTENTS

GENERAL REMARKS	. 2
GENERAL INFORMATION	. 3
ANTENNA INFORMATION	. 3
MPE CALCULATION	. 4
MPE TABLE	. 5
GENERAL UNCONTROLLED EXPOSURE	5
GENERAL CONTROLLED EXPOSURE	5



#### **GENERAL REMARKS**

#### Summary

The device under test does:

Fulfill the general approval requirements as identified in this test report and was selected by the customer.
Not fulfill the general approval requirements as identified in this test report

#### **Attestations**

This equipment has been tested in accordance with the standards identified in this test report. To the best of my knowledge and belief, these tests were performed using the measurement procedures described in this report.

All instrumentation and accessories used to test products for compliance to the indicated standards are calibrated regularly in accordance with ISO 17025 requirements.

I attest that the necessary measurements were made at:

Timco Engineering Inc. 849 NW State Road 45 Newberry, FL 32669 Designation #: US1070

Prepared by:

Name and Title Franklin Rose, Project Manager / EMC Specialist

**Date** 05/02/2019

Applicant: FLORIDA, STATE OF

FCC ID: 2ALYPDR-06T

Report: 858UT19 MPE\_TestReport\_Rev2 Page 2 of 6



#### **GENERAL INFORMATION**

EUT Description	VHF MOBILE TRANSCEIVER		
Model Number	DR-06T		
EUT Power Source	□110-120Vac, 50- 60Hz	☑ DC Power (13.8 VDC)	☐ Battery Operated
Test Item	☐ Engineering Prototype	☐ Pre-Production	□ Production
Type of Equipment	☐ Fixed	⊠ Mobile	☐ Portable
Antenna Connector	UHF Connector		
Test Conditions	The temperature was 26°C Relative humidity of 50%.		
Modification to the EUT	No Modification to EUT.		
Applicable Standards	FCC CFR 47 Part 2.1091		
Test Facility	Timco Engineering Inc. at 849 NW State Road 45 Newberry, FL 32669 USA. Designation #: US1070		

#### **ANTENNA INFORMATION**

Antenna is Provided	Туре	Max Gain (dBi)
Yes	Monopole/Whip	0.63 dBi

#### **POWER OUTPUT OF EUT**

Tuned Frequency (MHz)	Power Mode	ERP (dBm)	Power Output (W)	Rated Power Output (dBm)	Tolerance (dBm)
44.96	Low	28.70	0.74	1.00	+/- 0.26
44.96	High	46.71	46.91	50.00	+/- 3.09
47.62	Low	30.46	1.11	1.00	+/- 0.11
47.62	High	47.00	50.08	50.00	+/- 0.08

Applicant: FLORIDA, STATE OF

FCC ID: 2ALYPDR-06T

Report: 858UT19 MPE\_TestReport\_Rev2 Page 3 of 6

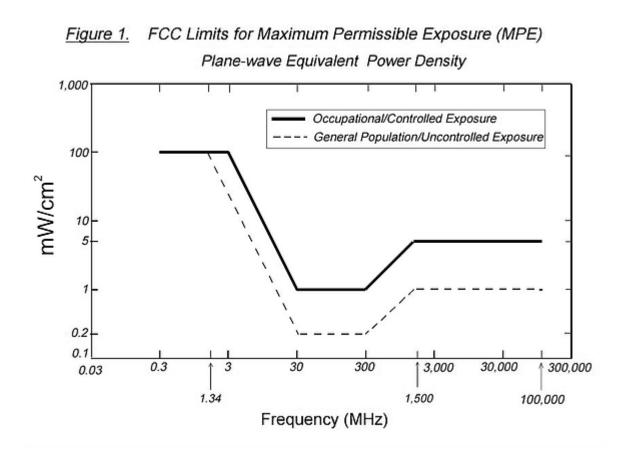


#### MPE CALCULATION

The minimum separation distance is calculated as follows:

$$E(V/m) = \frac{\sqrt{30 \times P \times G}}{d}$$
 Power density:  $P_d(mW/cm^2) = \frac{E^2}{3770}$ 

#### **MPE LIMITS**



Applicant: FLORIDA, STATE OF

FCC ID: 2ALYPDR-06T

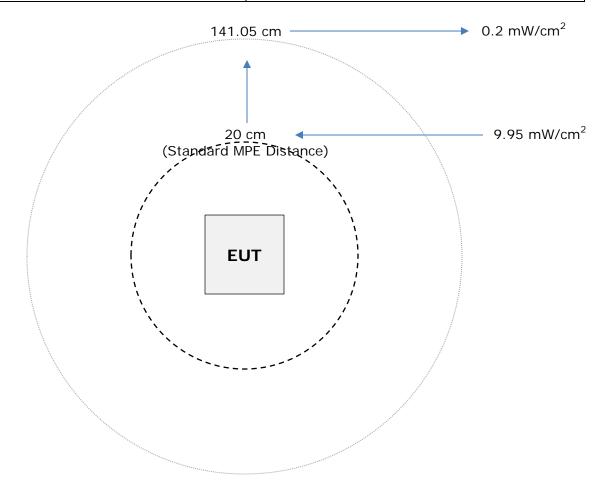


#### **MPE Table**

### **General Uncontrolled Exposure**

The limit for General Uncontrolled Exposure Environment is calculated as shown in FCC Pt. 1.1310, Table B:

Variable	Value
Max Power	50.00 W
Frequency Range	44.96 – 47.62 MHz
Duty Cycle (at full power)	100%
Max Antenna Gain	0 dBi
Coax Loss	0 dB
Power Density	0.2 mW/cm <sup>2</sup>
Minimum Separation Distance	141.05 cm



Applicant: FLORIDA, STATE OF

FCC ID: 2ALYPDR-06T

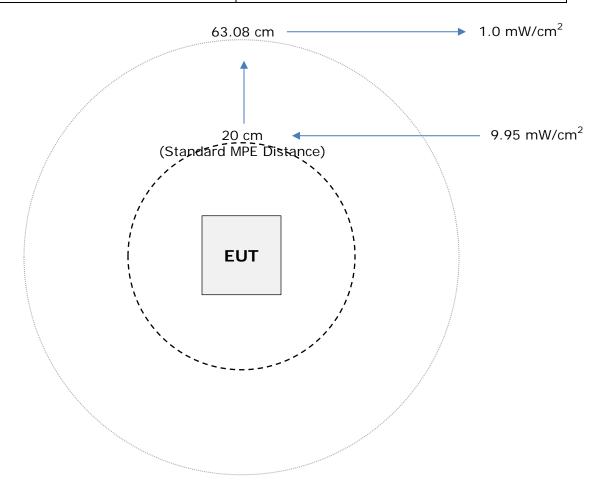
Report: 858UT19 MPE\_TestReport\_Rev2 Page 5 of 6



## **General Controlled Exposure**

The limit for General Controlled Exposure Environment is calculated as shown in FCC Pt. 1.1310, Table A:

Variable	Value
Max Power	50.00 W
Frequency Range	44.96 – 47.62 MHz
Duty Cycle (at full power)	100%
Max Antenna Gain	0 dBi
Coax Loss	0 dB
Power Density	1.0 mW/cm <sup>2</sup>
Minimum Separation Distance	63.08 cm



Applicant: FLORIDA, STATE OF

FCC ID: 2ALYPDR-06T

Report: 858UT19 MPE\_TestReport\_Rev2