

MRT Technology (Taiwan) Co., Ltd Phone: +886-3-3288388

Web: www.mrt-cert.com

Report No.: 1912TW0104-U2 Report Version: V01 Issue Date: 12-26-2019

RF Exposure Evaluation Declaration

FCC ID: 2ALS8-NT9529

IC: 22636-NT9529

APPLICANT: Ninebot (Changzhou) Tech Co., Ltd.

Application Type: Certification

Product: Ninebot KickScooter

Model No.: E22

Brand Name: Ninebot

FCC Classification: Digital Transmission System (DTS)

Test Procedure(s): KDB 447498 D01v06

Reviewed By: Paddy Chen

(Paddy Chen)

Approved By: Any her

(Chenz Ker)





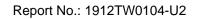
The test results relate only to the samples tested.

The test results shown in the test report are traceable to the national/international standards through the calibration of the equipment and evaluated measurement uncertainty herein.

The test report shall not be reproduced except in full without the written approval of MRT Technology (Suzhou) Co., Ltd.

FCC ID: 2ALS8-NT9529 IC: 22636-NB9529

Page Number: 1 of 8

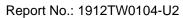




Revision History

Report No.	Version	Description	Issue Date	Note
1912TW0104-U2	Rev. 01	Initial Report	12-26-2019	Valid

FCC ID: 2ALS8-NT9529 IC: 22636-NT9529 Page Number: 2 of 8





General Information

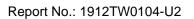
Applicant:	Ninebot (Changzhou) Tech Co., Ltd.			
Applicant Address:	16F-17F, Block A, Building 3, Changwu Mid Road 18#, Wujin Dist.,			
	Changzhou, Jiangsu, China			
Manufacturer:	Ninebot (Changzhou) Tech Co., Ltd.			
Manufacturer Address:	16F-17F, Block A, Building 3, Changwu Mid Road 18#, Wujin Dist.,			
	Changzhou, Jiangsu, China			
Test Site:	MRT Technology (Taiwan) Co., Ltd			
Test Site Address:	No. 38, Fuxing Second Rd., Guishan Dist., Taoyuan City 333,			
	Taiwan (R.O.C)			

Test Facility / Accreditations

Measurements were performed at MRT Laboratory located in Fuxing Rd., Taoyuan, Taiwan (R.O.C)

- •MRT facility is a FCC registered (Reg. No. 153292 and 291082) test facility with the site description report on file and is designated by the FCC as an Accredited Test Firm.
- MRT facility is an IC registered (MRT Reg. No. 21723-1) test laboratory with the site description on file at Industry Canada.
- MRT Lab is accredited to ISO 17025 by the American Association for Laboratory
 Accreditation (TAF) under the American Association for Laboratory Accreditation Program
 (TAF Cert. No. 3261) in EMC, Telecommunications and Radio testing for FCC, Industry
 Taiwan, EU and TELEC Rules.

FCC ID: 2ALS8-NT9529 Page Number: 3 of 8





1. PRODUCT INFORMATION

1.1. Equipment Description

Product Name:	Ninebot KickScooter		
Model No.:	E22		
Bluetooth Version:	v4.1 (BLE Only)		
	Model No.: BCTA+71420-1700		
Accessory	Input Power: 100 - 240V ~ 50/60Hz, Max. 2.0A		
	Output Power: 42VDC 1.7A		

1.2. Product Specification Subjective to this Report

Frequency Range:	2402 ~ 2480 MHz		
Bluetooth Version:	V4.1 (BLE Only)		
Data Rate:	1Mbps(GFSK)		
Antenna Type	PCB Antenna		
Antenna Gain	-1.26dBi		

1.3. Working Frequencies for this report

Channel	Frequency	Channel	Frequency	Channel	Frequency
00	2402 MHz	01	2404 MHz	02	2406 MHz
03	2408 MHz	04	2410 MHz	05	2412 MHz
06	2414 MHz	07	2416 MHz	08	2418 MHz
09	2420 MHz	10	2422 MHz	11	2424 MHz
12	2426 MHz	13	2428 MHz	14	2430 MHz
15	2432 MHz	16	2434 MHz	17	2436 MHz
18	2438 MHz	19	2440 MHz	20	2442 MHz
21	2444 MHz	22	2446 MHz	23	2448 MHz
24	2450 MHz	25	2452 MHz	26	2454 MHz
27	2456 MHz	28	2458 MHz	29	2460 MHz
30	2462 MHz	31	2464 MHz	32	2466 MHz
33	2468 MHz	34	2470 MHz	35	2472 MHz
36	2474 MHz	37	2476 MHz	38	2478 MHz
39	2480 MHz				

FCC ID: 2ALS8-NT9529 Page Number: 4 of 8



2. RF Exposure Evaluation

2.1. Limits

SAR Test Exclusion Thresholds for 100 MHz - 6 GHz and ≤ 50 mm

Approximate SAR Test Exclusion Power Thresholds at Selected Frequencies and Test Separation Distances are illustrated in the following Table. The equation and threshold in Note 1 must be applied to determine SAR test exclusion.

MHz	5	10	15	20	25	mm
150	39	77	116	155	194	SAR Test
300	27	55	82	110	137	Exclusion
450	22	45	67	89	112	Threshold
835	16	33	49	66	82	(mW)
900	16	32	47	63	79	
1500	12	24	37	49	61	
1900	11	22	33	44	54	
2450	10	19	29	38	48	
3600	8	16	24	32	40	
5200	7	13	20	26	33	
5400	6	13	19	26	32	
5800	6	12	19	25	31	
MHz	30	35	40	45	50	mm
150	232	271	310	349	387	SAR Test
300	164	192	219	246	274	Exclusion
450	134	157	179	201	224	Threshold
835	98	115	131	148	164	(mW)
900	95	111	126	142	158	
1500	73	86	98	110	122	
1900	65	76	87	98	109	
2450	57	67	77	86	96	
3600	47	55	63	71	79	
5200	39	46	53	59	66	
5400	39	45	52	58	65	
5800	37	44	50	56	62	

Note: The 1-g and 10-g SAR test exclusion thresholds for 100 MHz to 6 GHz at test separation distances ≤ 50 mm are determined by:

FCC ID: 2ALS8-NT9529 Page Number: 5 of 8



Report No.: 1912TW0104-U2

[(max. power of channel, including tune-up tolerance, mW)/(min. test separation distance, mm)] * $[\sqrt{f(GHz)}] \le 3.0$ for 1-g SAR and ≤ 7.5 for 10-g extremity SAR, where

- f(GHz) is the RF channel transmit frequency in GHz
- Power and distance are rounded to the nearest mW and mm before calculation
- The result is rounded to one decimal place for comparison
- 3.0 and 7.5 are referred to as the numeric thresholds in the step 2 below

The test exclusions are applicable only when the minimum test separation distance is \leq 50 mm and for transmission frequencies between 100 MHz and 6 GHz. When the minimum test separation distance is < 5 mm, a distance of 5 mm according to 5) in section 4.1 is applied to determine SAR test exclusion.

FCC ID: 2ALS8-NT9529 Page Number: 6 of 8



Report No.: 1912TW0104-U2

2.2. Test Result of RF Exposure Evaluation

Product	Ninebot KickScooter
Test Item	RF Exposure Evaluation

Test Mode	Frequency Band	Maximum output power	SAR Test Exclusion	
	(MHz)	to antenna (mW)	Threshold (mW)	
Bluetooth	2402 ~ 2480	0.3177	10	

Per FCC KDB 447498 D01v06, the SAR exclusion threshold for distances<50mm is defined by the following equation:

$$\frac{Max\ Power\ of\ Channel\ (mW)}{Test\ Separation\ Dist\ (mm)}*\sqrt{Frequency(GHz)} \leq 3.0$$

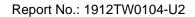
Based on the maximum conducted power of Bluetooth and the antenna to use separation distance, Bluetooth SAR was not required;

 $[(0.3177 \text{mW/5})^* \sqrt{2.402}] = 0.0985 < 3.0$

Note: When the minimum test separation distance is < 5 mm, a distance of 5 mm is applied to determine SAR test exclusion.

IC: 22636-NT9529

FCC ID: 2ALS8-NT9529





Appendix A - EUT Photograph

Refer to "1901RSU039-UE" file.

FCC ID: 2ALS8-NT9529 Page Number: 8 of 8 IC: 22636-NT9529