

Antenna Data Sheet

General Description

Manufacturer: Changzhou City SHUANGJIN Electric Co., Ltd.

Address: No. 1, Middle Cui Tang Road, Cui Qiao, Henglin Town, Wujin District,

Changzhou City, Jiangsu Province

Antenna Type / Model: PCB Antenna

Impedance: 50Ω

Polarization: Linear

Frequency Range: 2400 ~ 2483.5 MHz

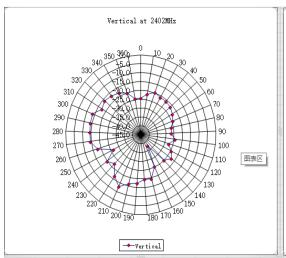
Max. Peak Gain:-1.26dBi

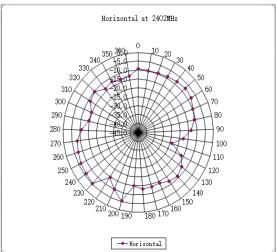
Gain X	2402MHz	2441MHz	2480MHz
Vertical	-12.68	-14. 43	-12. 35
Horizontal	-4. 95	-3. 78	-4. 56
Gain Y	2402MHz	2441MHz	2480MHz
Vertical	-7. 29	-4.84	-5. 21
Horizontal	-10. 24	-9. 42	-10.02
Gain Y	2402MHz	2441MHz	2480MHz
Vertical	-10.34	-9. 32	-8. 37
Horizontal	-2. 28	-1. 26	-1.74
PEAK Gain(dBi)	-2. 28	-1. 26	-1.74

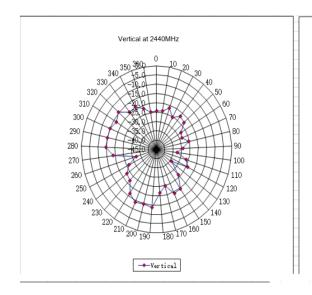


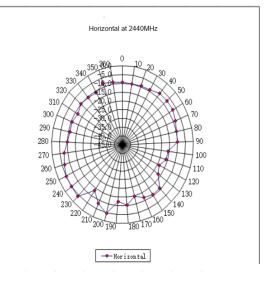
Antenna Radiation Patterns

Antenna Gain X

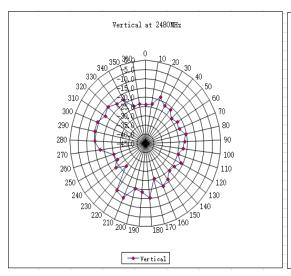


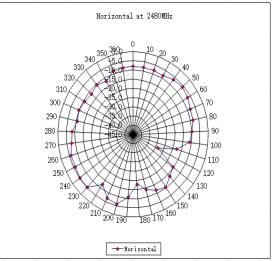




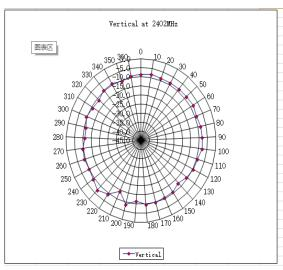


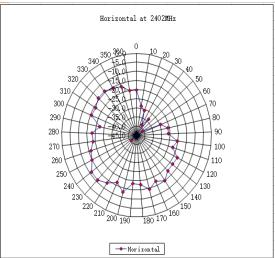


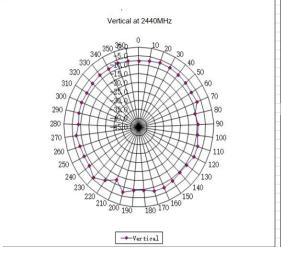


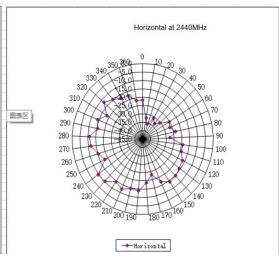


Antenna Gain Y

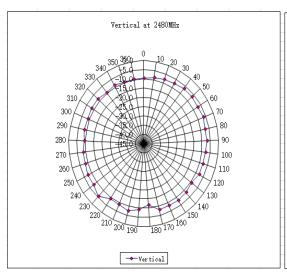


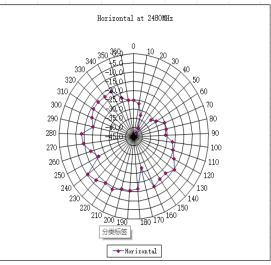












Antenna Gain Z

