

INTERTEK TESTING SERVICES

The Worst Case Configuration Photographs

Radiated Emission – Dongle Unit



Front View



Rear View

The EUT is placed at center of turntable


FCC ID: 2ALB3LH475DG

IC: 23665-DG001

INTERTEK TESTING SERVICES

The Worst Case Configuration Photographs

AC Conducted Emission - Dongle Unit



Front View



Side View 1


FCC ID: 2ALB3LH475DG

IC: 23665-DG001

INTERTEK TESTING SERVICES

The Worst Case Configuration Photographs

AC Conducted Emission – Dongle Unit



Side View 2

FCC ID: 2ALB3LH475DG IC: 23665-DG001