
Appendix II

**Internal Photographs** 

## Open View of EUT




## Internal View of EUT-1




Page 2 of 8

## Internal View of EUT-2




## Internal View of EUT-3




Page 3 of 8 UL-CCIC COMPANY LIMITED This report shall not be reproduced except in full, without the written approval of UL-CCIC COMPANY LIMITED.

Internal View of EUT-4




Internal View of EUT-5




Page 4 of 8 UL-CCIC COMPANY LIMITED

This report shall not be reproduced except in full, without the written approval of UL-CCIC COMPANY LIMITED.


#### Internal View of EUT-6




# Internal View of EUT-7




Internal View of EUT-8



Internal View of EUT-9



Page 7 of 8 UL-CCIC COMPANY LIMITED This report shall not be reproduced except in full, without the written approval of UL-CCIC COMPANY LIMITED.




Internal View of EUT-11

30



Internal View of EUT-10





#### Antenna and RF Model location

