Title

KRONABY Application user guide specification



Date Revision Document ID

2018-02-02 15:04 A

Document responsible Confidentiality This document is managed in

Mikael Henning Confidential Sharepoint

KRONABY APPLICATION USER GUIDE SPECIFICATION

HOW TO CONNECT THE WATCH

The watch cannot function without connection to a phone. The paper quick guide provided in the sales kit instructs the user to download the APP and follow the instructions there.

When starting the APP it will (if needed) prompt the user to change setting to allow the APP privileges and (if needed) turn on Bluetooth.

Then the user is then prompted to connect the watch by pressing the Crown on the watch.





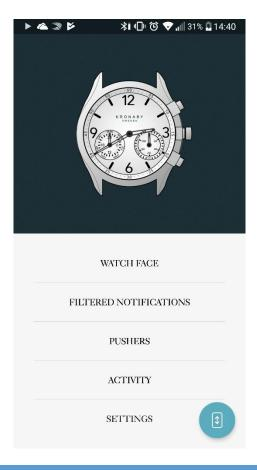
After the connection has finished (no user actions needed) the clock may need calibration which is explained using animation and dialogs.





After this initial setup the user is shown the main menu.

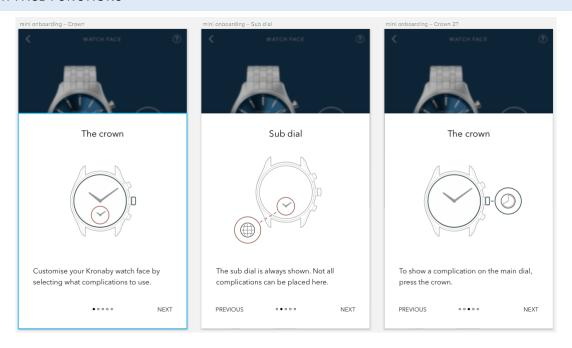
Title: KRONABY Application user guide specificationKRONABY Application user guide specificationKRONABY Application user guide specification

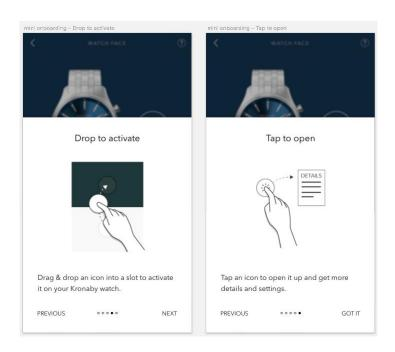


GENERAL USAGE

When the user chooses each feature the first time they will be shown an explanation of how to use it and what it does. Most of the dialogs shown in this specification is also animated to really show the user what they need to do and what will happen.

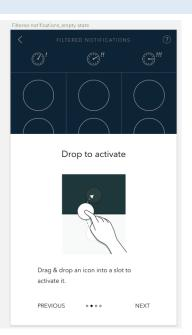
WATCH FACE FUNCTIONS

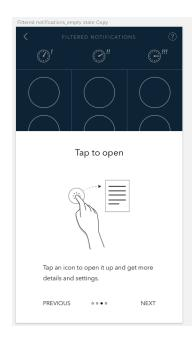


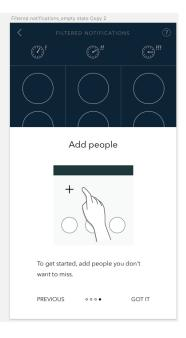


FILTERED NOTIFICATIONS

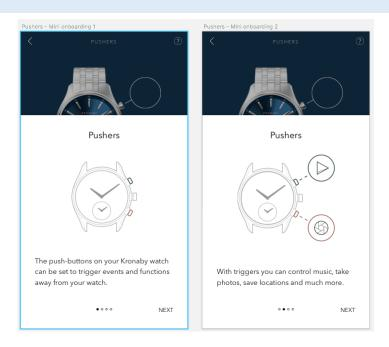


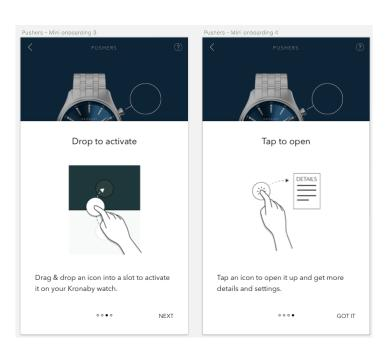






PUSHERS






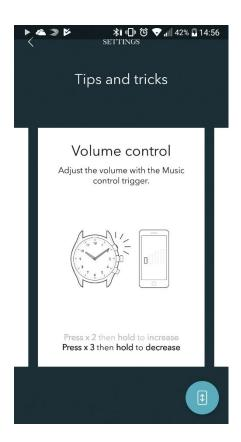
ADDITIONAL HELP "TIPS & TRICKS"

The user can also get additional tips and tricks on how to use the product in the built in "Tips & tricks".

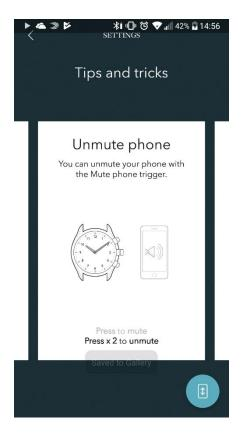









Title: KRONABY Application user guide specificationKRONABY Application user guide specificationKRONABY Application user guide specification









Title: KRONABY Application user guide specificationKRONABY Application user guide specificationKRONABY Application user guide specification

ONLINE RESOURCES

At <u>www.kronaby.com</u> (or local equivalents) there is additional help to get in form of Frequently Asked Questions (FAQ) and YouTube instructional videos.