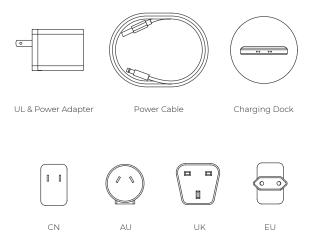


Quick Start Guide

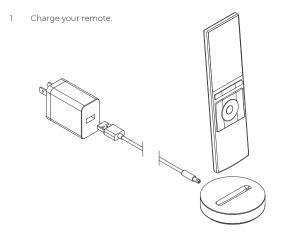
What's in the box



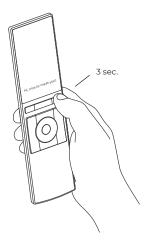
Remote



Setting up the remote



2 Press and hold the power button, and follow the on-screen instructions.



For product technical support contact your Control4 Smart Home Pro or visit help.control4.com





Warranty and terms of use: www.control4.com/legal Regulatory information use: www.control4.com/o/regulatory For other concerns, contact Control4 Customer Advocacy at customers@control4.com or www.control4.com/company/contact-us/support

Copyright ©2019 Control4 Corporation