

APPROVAL SHEET

MULTILAYER CERAMIC ANTENNA

RFECA Series – RoHS Compliance

2.4 GHz ISM Band Working Frequency

P/N: RFECA3216060A1T

*Contents in this sheet are subject to change without prior notice.



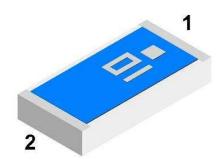
FEATURES

- 1. Surface Mounted Devices with a small dimension of 3.2 X 1.6 X 0.6 mm3 meet future miniaturization trend.
- 2. LTCC process.
- 3. High stability in Temperature / Humidity Change.
- 4. Superb performance to place on the middle of PCB edge and excellent peak/ average gain observed by field test application.

APPLICATIONS

- 1. ISM Band 2.4GHz applications.
- 2. Bluetooth..

CONSTRUCTION



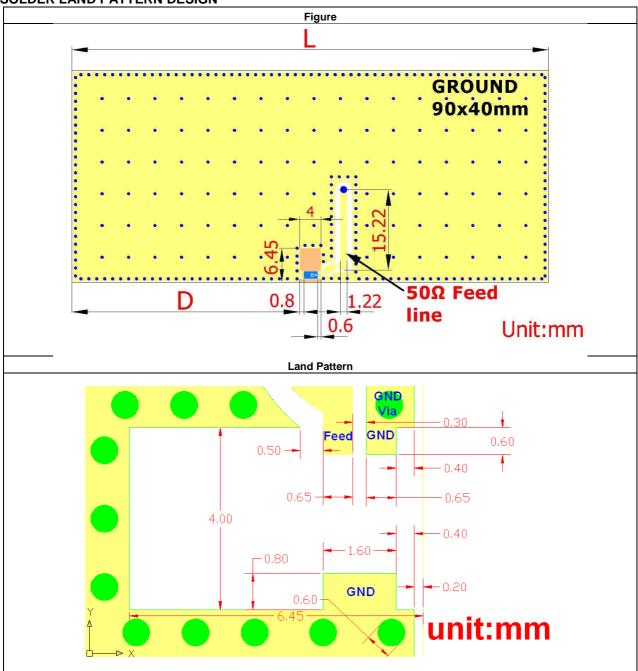
PIN	Connection			
1	Feeding			
2	Soldering terminal			

DIMENSIONS

Figure	Symbol	Dimension (mm)
W = T = 0.6 ±0.1 mm	L	3.10 ± 0.20
±0.2 mm	W	1.60 ± 0.20
L = 3.1 = 0	Т	0.60 ± 0.10
	A	0.25 ± 0.20



SOLDER LAND PATTERN DESIGN



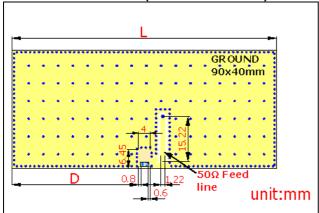
ELECTRONIC CHARACTERISTICS

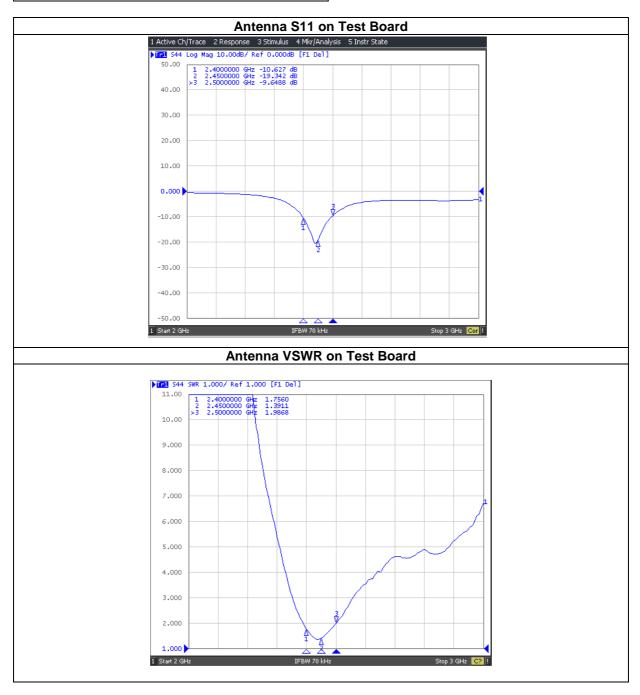
Item	Specification	
Working Frequency Range	2.4GHz~2.4835GHz (Note-1)	
Gain	2 dBi (Typical)	
VSWR	2.0 max.	
Polarization	Linear	
Azimuth Bandwidth	Omni-directional	
Impedance	50Ω	

*Note 1. Central Frequency should be defined after customers' application approval.



Antenna on Test Board (Thickness 0.8mm)

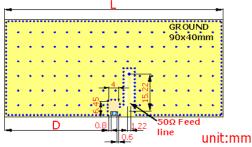


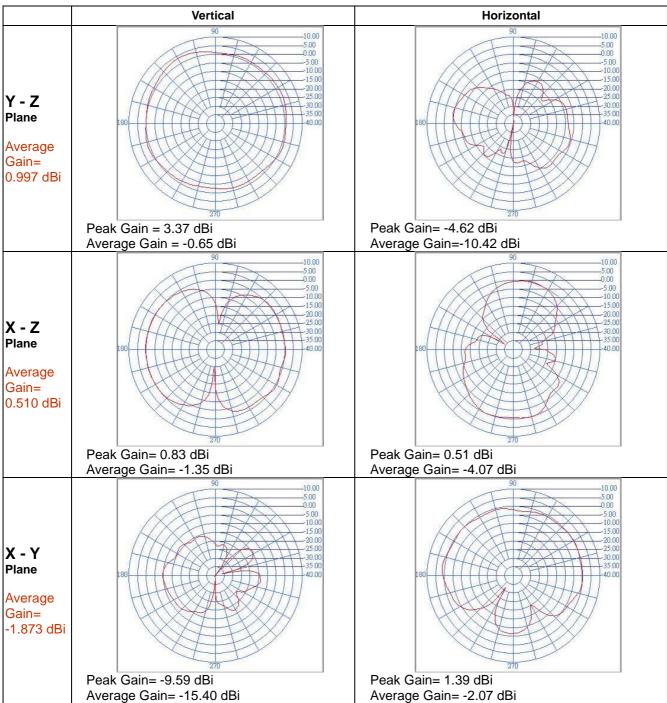




RADIATION PATTERN

Radiation Pattern and Gain were dependent on measurement board design. The specification of RFECA3216060A1T antenna was measured based on the PCB size and installation position as shown in the below figure Test Board.





Walsin Technology Corporation



RELIABILITY TEST

■ Mechanical performance

Test item	Test condition / Test method	Specification
Solderability JIS C 0050-4.6	*Solder bath temperature : 235 ± 5 °C	At least 95% of a surface of each terminal
JESD22-B102D	*Immersion time : 2 ± 0.5 sec	electrode must be covered by fresh solder.
	*Solder: Sn3Ag0.5Cu for lead-free	
Leaching (Resistance to dissolution of metallization) IEC 60068-2-58	*Solder bath temperature : $260 \pm 5^{\circ}$ C *Leaching immersion time : 30 ± 0.5 sec *Solder : SN63A	Loss of metallization on the edges of each electrode shall not exceed 25%.
Resistance to soldering heat JIS C 0050-5.4	*Preheating temperature: 120~150°C, 1 minute. *Solder temperature: 270±5°C *Immersion time: 10±1 sec *Solder: Sn3Ag0.5Cu for lead-free Measurement to be made after keeping at room temperature for 24±2 hrs	No mechanical damage. Samples shall satisfy electrical specification after test. Loss of metallization on the edges of each electrode shall not exceed 25%.
Drop Test JIS C 0044	*Height: 75 cm *Test Surface: Rigid surface of concrete or steel. *Times: 6 surfaces for each units; 2 times for each side.	No mechanical damage. Samples shall satisfy electrical specification after test.
Adhesive Strength of Termination JIS C 0051- 7.4.3	*Pressurizing force : $5N(\le 0603) \; ; \; 10N(>0603)$ *Test time : 10 ± 1 sec	No remarkable damage or removal of the termination.
Bending test JIS C 0051- 7.4.1	The middle part of substrate shall be pressurized by means of the pressurizing rod at a rate of about 1 mm/s per second until the deflection becomes 1mm/s and then pressure shall be maintained for 5±1 sec. Measurement to be made after keeping at room temperature for 24±2 hours	No mechanical damage. Samples shall satisfy electrical specification after test.



Walsin Technology Corporation

Temperature cycle	1. 30±3 minutes at -40°C±3°C,	No mechanical damage.
JIS C 0025	2. 10~15 minutes at room temperature,	Samples shall satisfy electrical specification
	3. 30±3 minutes at +85°C±3°C,	after test.
	4. 10~15 minutes at room temperature,	
	Total 100 continuous cycles	
	Measurement to be made after keeping at room	
	temperature for 24±2 hrs	
Vibration	*Frequency: 10Hz~55Hz~10Hz(1min)	No mechanical damage.
JIS C 0040	*Total amplitude: 1.5mm	Samples shall satisfy electrical specification
	*Test times: 6hrs.(Two hrs each in three	after test.
	mutually perpendicular directions)	
High temperature	*Temperature : 85°C±2°C	No mechanical damage.
JIS C 0021	*Test duration: 1000+24/-0 hours	Samples shall satisfy electrical specification
	Measurement to be made after keeping at room	after test.
	temperature for 24±2 hrs	
Humidity	*Humidity: 90% to 95% R.H.	No mechanical damage.
(steady conditions)	*Temperature : 40±2°C	Samples shall satisfy electrical specification
JIS C 0022	*Time: 1000+24/-0 hrs.	after test.
	Measurement to be made after	
	keeping at room temperature for 24±2 hrs	
	3500hrs measuring the first data then	
Low temperature	1000hrs data *Temperature: -40°C±2°C	No mechanical damage.
JIS C 0020	*Test duration: 1000+24/-0 hours	Samples shall satisfy electrical specification
		after test.
	Measurement to be made after keeping at room	
	temperature for 24±2 hrs	



SOLDERING CONDITION

Typical examples of soldering processes that provide reliable joints without any damage are given in Fig 2

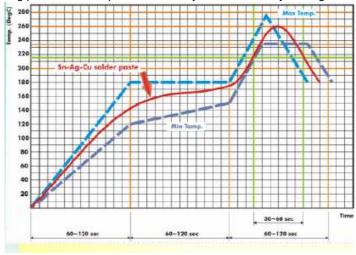
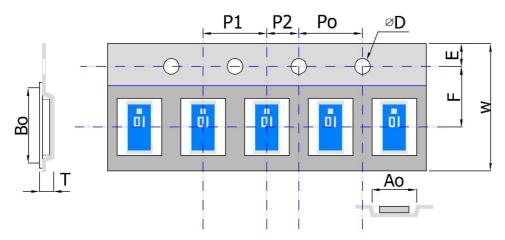


Fig 2. Infrared soldering profile

ORDERING CODE

RF	ECA	321606	0	Α	1	- T
Walsin	Product	Dimension code	Unit of	Application	Specification	Packing
RF	code	Per 2 digits of	dimension	A: 2.4GHz ISM	Design Code	T : Reeled
device	ECA:	Length, Width,	0 : 0.1 mm	Band		
	Antenna	Thickness :	1 : 1.0 mm			
		e.g. :				
		321612 = Length				
		32, Width 16,				
		Thickness 06				

PACKAGING

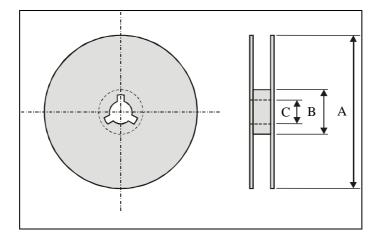


Plastic Tape specifications (unit :mm)

Index	Ao	Во	ΦD	T	W
Dimension (mm)	1.98 ± 0.10	3.55 ± 0.10	1.55 ± 0.05	0.75 ± 0.10	8.0 ± 0.10
Index	E	F	Po	P1	P2
Dimension (mm)	1.75 ± 0.10	3.50 ± 0.05	4.00 ± 0.10	4.00 ± 0.10	2.00 ± 0.10



Reel dimensions



Index	A	В	С
Dimension (mm)	Ф178.0	Ф60.0	Ф13.0

Taping Quantity:2000 pieces per 7" reel

CAUTION OF HANDLING

Limitation of Applications

Please contact us before using our products for the applications listed below which require especially high reliability for the prevention of defects, which might directly cause damage to the third party's life, body or property.

- (1) Aircraft equipment
- (2) Aerospace equipment
- (3) Undersea equipment
- (4) Medical equipment
- (5) Disaster prevention / crime prevention equipment
- (6) Traffic signal equipment
- (7) Transportation equipment (vehicles, trains, ships, etc.)
- (8) Applications of similar complexity and /or reliability requirements to the applications listed in the above.

Storage condition

- (1) Products should be used in 6 months from the day of WALSIN outgoing inspection, which can be confirmed.
- (2) Storage environment condition.
 - Products should be storage in the warehouse on the following conditions.

Temperature : -10 to +40 $^{\circ}$ C

Humidity : 30 to 70% relative humidity

- Don't keep products in corrosive gases such as sulfur. Chlorine gas or acid or it may cause oxidization of electrode, resulting in poor solderability.
- Products should be storage on the palette for the prevention of the influence from humidity, dust and son on.
- Products should be storage in the warehouse without heat shock, vibration, direct sunlight and so on.
- Products should be storage under the airtight packaged condition.