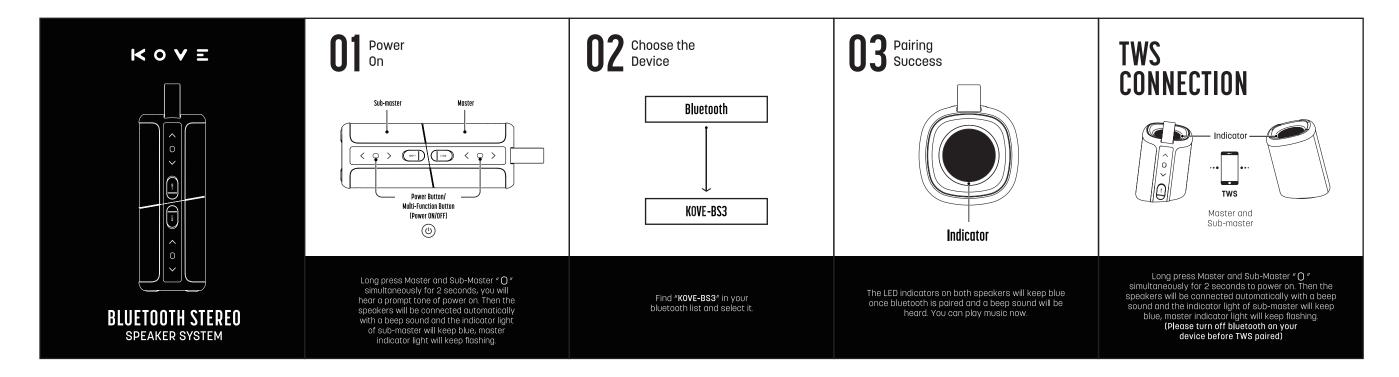
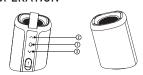
128g 双铜单色双面印刷 (折面)尺寸:70*90mm





BASIC OPERATION





- Long press (1) for 2 seconds to Power On/ OFF
- Short press (1) to play/pause during music playing
- Short press (1) on master speaker to answer/end an incoming call
- Short press (1) twice on master speaker to reject a call
- Short press (1) twice to disconnect bluetooth
- Short press (1) three times to disconnect TWS

(2)8(3) Power Button/Multi-function Button

- Short Press (2) to turn the volume up/Long Press (2) to next track
- Short press (3) to turn the volume down/Long press (3) to previous track
- Short press (2) & (3) simultaneously to turn on/off flashing white LED during music playing

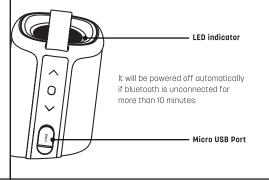
Note: Both speakers can be controlled mutually after paired.

If you are not able to connect two speakers successfully, long press

[2] & [3] simultaneously of each speaker for 3 seconds to connect quickly.

INTERFACE INSTRUCTIONS

| LED | Description | |
|----------------|---|--|
| Blue Flashing | Bluetooth Pairing, Out of bluetooth Range | |
| Blue On | Bluetooth Connected Successfully | |
| Red On | Charging | |
| Red Flashing | Low Battery | |
| White Flashing | Music Playing | |
| LED Off | Fully Charged, Power Off | |



PRODUCT SPECIFICATION

| Product Name | Bluetooth speakers |
|-------------------|------------------------|
| Model Name | KOVE-BS3 |
| Bluetooth Version | 4.2 |
| Battery Capacity | 1500mAh x 2 |
| Play Time | 5~7 hours (70% volume) |
| Charging Time | 2~3 Hours |
| Driver Units | 10W x 2 |
| Charging Current | 5V 0.8A |
| Product Size | 206.5*78.5*78mm |
| Product Weight | 860g |

FREQUENTLY ASKED QUESTIONS

Q: What kind of charger should we use for the speaker?

A: All common USB chargers can be used, while we suggest the ones above 5V/0.8A.

Q: What if there is noise or discontinuous sound when playing?

A: The speaker can be normally used within 10m under no obstruction environment. If it is over 10m or with obstruction, there might be noise or discontinuous sound.

Q: Why will the speaker shut down automatically when it is working?

A: When there is no bluetooth pairing 10 minutes, the speaker will shut down automatically to reduce power consumption.

Q: The speaker cannot connect to a previously paired cellphone.

A: First, remove the speaker's pairing name from the cellphone's bluetooth list and then short press the power button twice quickly to restart paring mode.

Q: The speaker cannot be started up in a normal situation.

A: Please plug in the charger and try in a few minutes.

*This speaker supports mobile phones and tablet PCs etc. Here this User Manual is illustrated based on mobile phones.

Federal Communications Commission (FCC) Statement

This device complies with part 15 of the FCC Rules. Operation is subject to the following two conditions: (1) This device may not cause harmful interference, and (2) this device must accept any interference received, including interference that may cause undesired operation.

Note: This equipment has been tested and found to comply with the limits for a Class B digital device, pursuant to part 15 of the FCC Rules. These limits are designed to provide reasonable protection against harmful interference in a residential installation. This equipment generates, uses and can radiate radio frequency energy and, if not installed and used in accordance with the instructions, may cause harmful interference to radio communications. However, there is no guarantee that interference will not occur in a particular installation. If this equipment does cause harmful interference to radio or television reception, which can be determined by turning the equipment off and on, the user is encouraged to try to correct the interference by one or more of the following measures:

- Reorient or relocate the receiving antenna.
- Increase the separation between the equipment and receiver.
- Connect the equipment into an outlet on a circuit different from that to which the receiver is connected.
- Consult the dealer or an experienced radio/TV technician for help.

Warning: Changes or modifications made to this device not expressly approved by Dastmalchi LLC may void the FCC authorization to operate this device.

Note: The manufacturer is not responsible for any radio or TV interference caused by unauthorized modifications to this equipment. Such modifications could void the user's authority to operate the equipment.

RF exposure statement:

The transmitter must not be colocated or operated in conjunction with any other antenna or transmitter. This equipment complies with the FCC RF radiation exposure limits set forth for an uncontrolled environment. This equipment should be installed and operated with a minimum distance of 20cm between the radiator and any part of your body.