

<u>TITLE</u>

WIFI 6E FLEX CABLE BALANCE ANTENNA

TABLE OF CONTENTS

1.0 SCOPE

2.0 PRODUCT DESCRIPTION

3.0 APPLICABLE DOCUMENTS

4.0 ANTENNA PERFORMANCE

5.0 ASSEMBLY GUIDELINE

6.0 RF PERFORMANCE AS A FUNCTION OF IMPLEMENTATION

7.0 THE ANTENNA PERFORMANCE VARIATION WITH CABLE LENGTH

8.0 OTHER MOLEX ANTENNA PRODUCTS

9.0 CHANGE HISTORY

REVISION:	ECR/ECN INFORMATION:	TITLE:			SHEET No.		
J1	<u>EC No:</u> 729862	WIFI 6E FLEX CABLE BALANCE ANTENNA APPLICATION SPECIFICATION			1 of 31		
JI	DATE: 2022/11/25		AFFLICATION SPECIFICATION				
DOCUMENT NUMBER:		CREATED / REVISED BY:	CHECKED BY:	<u>APPROV</u>	<u>'ED BY:</u>		
AS-1461530100		Liu Hai	Andy Zhang	Chris Z	Zhong		

WIFI 6E FLEX CABLE BALANCE ANTENNA

1.0 SCOPE

This specification describes the antenna application and surrounding. The information in this document is for reference and benchmark purposes only. The user is responsible for validating antenna rf performance based on the user's actual implementation.

Antenna illustrations in this document are generic representations. They are not intended to be an image of any antenna listed in the scope.

2.0 PRODUCT DESCRIPTION

2.1 PRODUCT NAME AND SERIES NUMBER (S)

Product name: WIFI 6E flex cable balance antenna


Series Number: 146153

2.2 DESCRIPTION

Series 146153 is a balanced, dipole-type, high efficiency antenna for 2.4/5/6 GHz applications, including WiFi 6E, Bluetooth, Zigbee and others. This antenna is made from poly flexible material with small size 35*9*0.1mm and has double-sided adhesive tape for easy "peel and stick" mounting. This balanced antenna with ground plane independent design offers various cable length options for ease of integration into various devices.

2.3 PRODUCT STRUCTURE INFORMATION

Please refer to PS-1461530100 for full information.





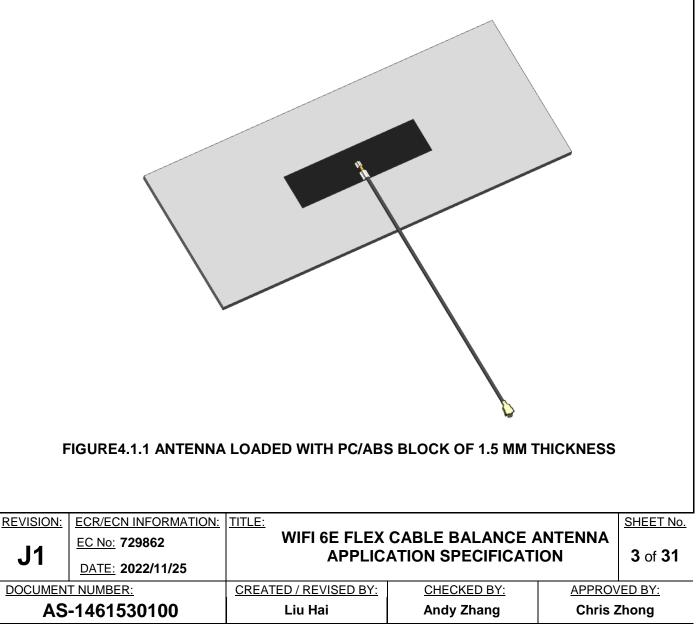
3.0 APPLICABLE DOCUMENTS

DOCUMENT	NUMBER	DESCRIPTION	
Sale Drawing (SD)	SD-1461530050	- Mechanical Dimension of the product	
	SD-1461531050		
Product Specification (PS)	PS-1461530100	Product Specification	
Packing Drawing (PK)	PK-1461530100	Product packaging specifications	


4.0 ANTENNA PERFORMANCE

4.1 RF TEST CONDITIONS

All measurements are done of the antenna mounted on a PC/ABS material block of 1.5mm thickness with VNA Agilent E5071C and Over-The-Air (OTA) chamber. All measurements in this document are done with the part no.1461530100 with a cable length of 100mm.












FIGURE4.1.3 ANTENNA LOADED WITH PC/ABS BLOCK OF 1.5 MM THICKNESS WITH OTA CHAMBER

REVISION: ECR/ECN INFORMATIO							
J1	-	WIFI 6E FLEX CABLE BALANCE ANTENNA APPLICATION SPECIFICATION					
DATE: 2022/11/25				5 of 31			
DOCUMENT NUMBER:	CREATED / REVISED BY:	CHECKED BY:	<u>APPROV</u>	/ED BY:			
AS-1461530100	Liu Hai	Andy Zhang	Chris 2	Zhong			



4.2 ANTENNA PERFORMANCE

All measurements in this document are done with the part no.1461530100 with a cable length of 100mm

DESCRIPTION EQUIPMENT		REQUIREMENT			
Frequency Range	VNA E5071C	2.4-2.5GHz	5.15-5.85GHz	5.925- 7.125GHz	
Return Loss	VNA E5071C	<- 10dB			
Peak Gain (Max)	OTA Chamber	3.0dBi	4.0dBi	5.5dBi	
Average Total Efficiency	OTA Chamber	>75%	>75%	>70%	
Polarization	OTA Chamber		Linear		
Input Impedance	VNA E5071C	E5071C 50 ohms			

Note that the above antenna performance is measured with just the antenna mounted on a PC/ABS block to similar a free-space condition. When implement into the system, the frequency resonant might be off-tune due to the loading of surrounding components especially metal plane. This off-tune can be compensated through matching. Although module manufacturers specify a peak gain limit, it is based on free-space conditions. The peak gain will be degraded by 1 to 2dBi in the actual implementation as the radiation pattern will change due to the surround components. As such, during selection of antenna, you can select one with high peak gain to compensate for the loss. Molex can offer assistant to choose the best location and best tuning in-order to meet this peak gain requirement.

REVISION:	ECR/ECN INFORMATION:				SHEET No.			
J1	<u>EC No:</u> 729862	-	WIFI 6E FLEX CABLE BALANCE ANTENNA APPLICATION SPECIFICATION					
JI	<u>DATE:</u> 2022/11/25		APPLICATION SPECIFICATION					
DOCUMENT NUMBER:		CREATED / REVISED BY:	CHECKED BY:	<u>APPROV</u>	<u>/ED BY:</u>			
AS-1461530100		Liu Hai	Andy Zhang	Chris Z	Zhong			



4.3 RETURN LOSS PLOT

All measurements in this document are done with a cable length of 100mm.

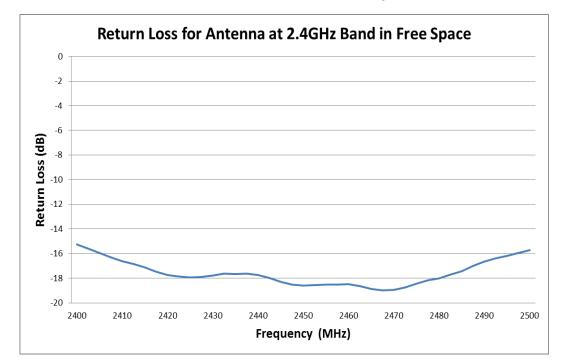


FIGURE 4.3.1 RETURN LOSS OF ANTENNA AT 2.4GHZ BAND IN FREE SPACE

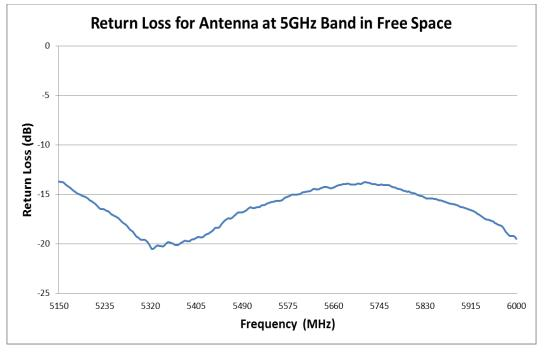
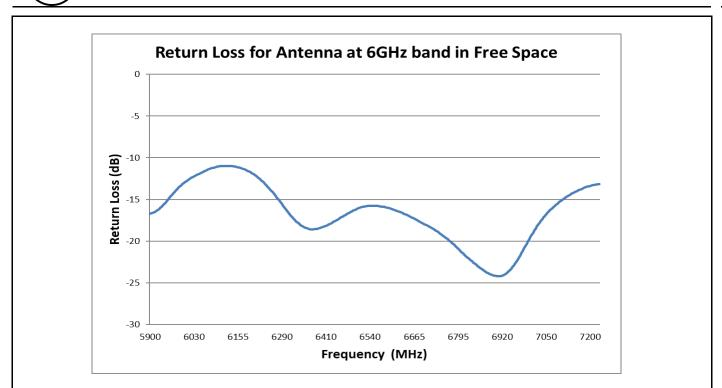


FIGURE 4.3.2 RETURN LOSS OF ANTENNA AT 5GHZ BAND IN FREE SPACE

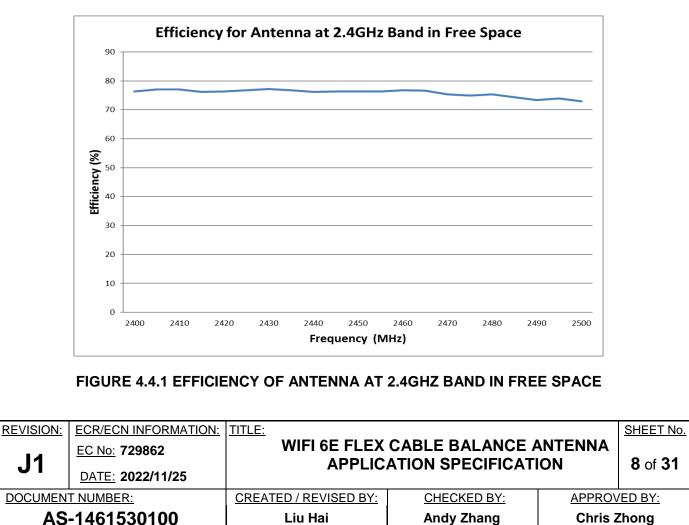
REVISION:	ECR/ECN INFORMATION:				SHEET No.	
J1	EC No: 729862	-	WIFI 6E FLEX CABLE BALANCE ANTENNA APPLICATION SPECIFICATION			
	<u>DATE:</u> 2022/11/25		ATION SPECIFICATI		7 of 31	
DOCUMENT NUMBER:		CREATED / REVISED BY:	CHECKED BY:	APPRO\	/ED BY:	
AS-1461530100		Liu Hai	Andy Zhang	Chris Zhong		





4.4 EFFICIENCY PLOT

All measurements in this document are done with a cable length of 100mm.



mole

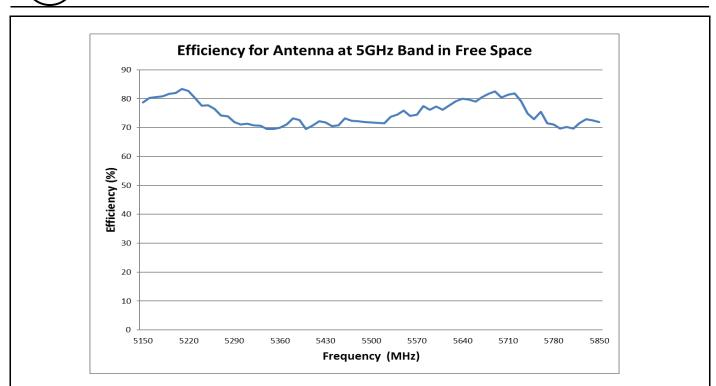
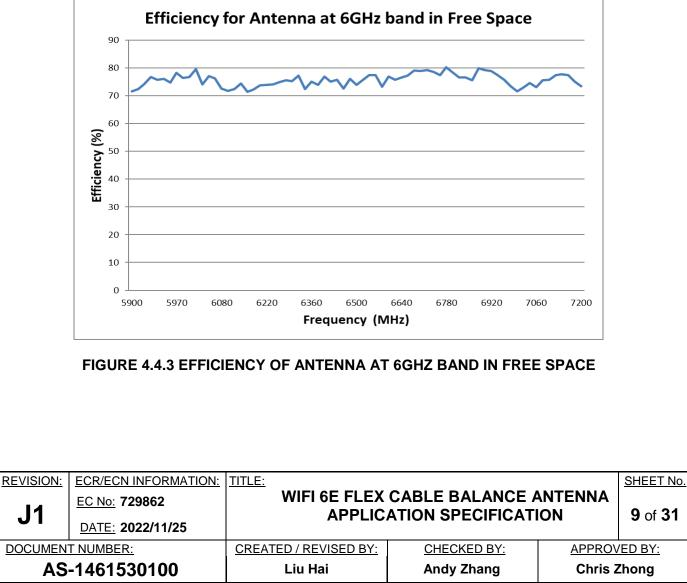


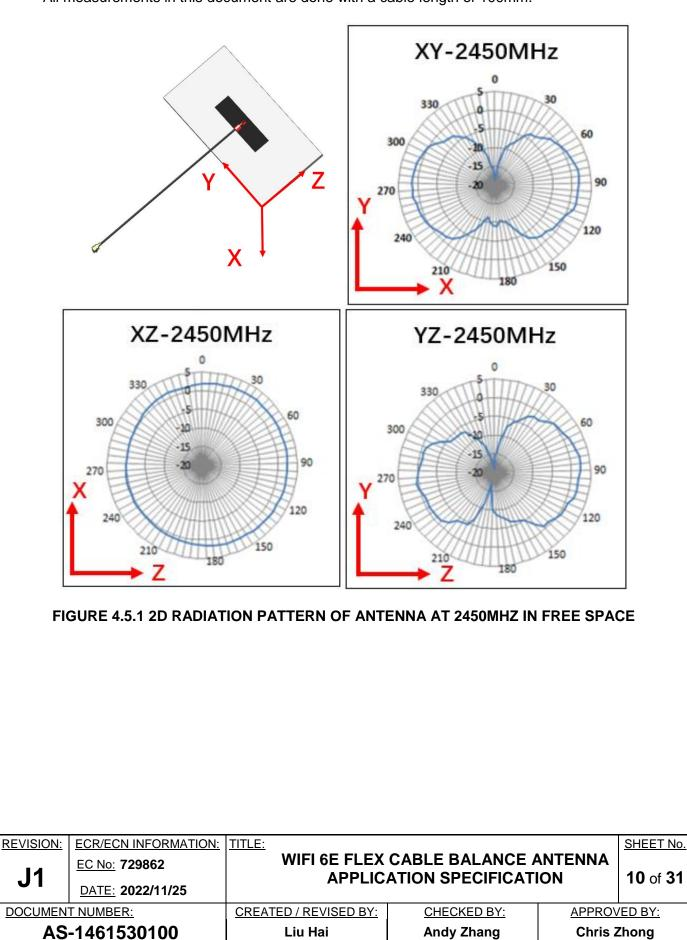
FIGURE 4.4.2 EFFICIENCY OF ANTENNA AT 5GHZ BAND IN FREE SPACE



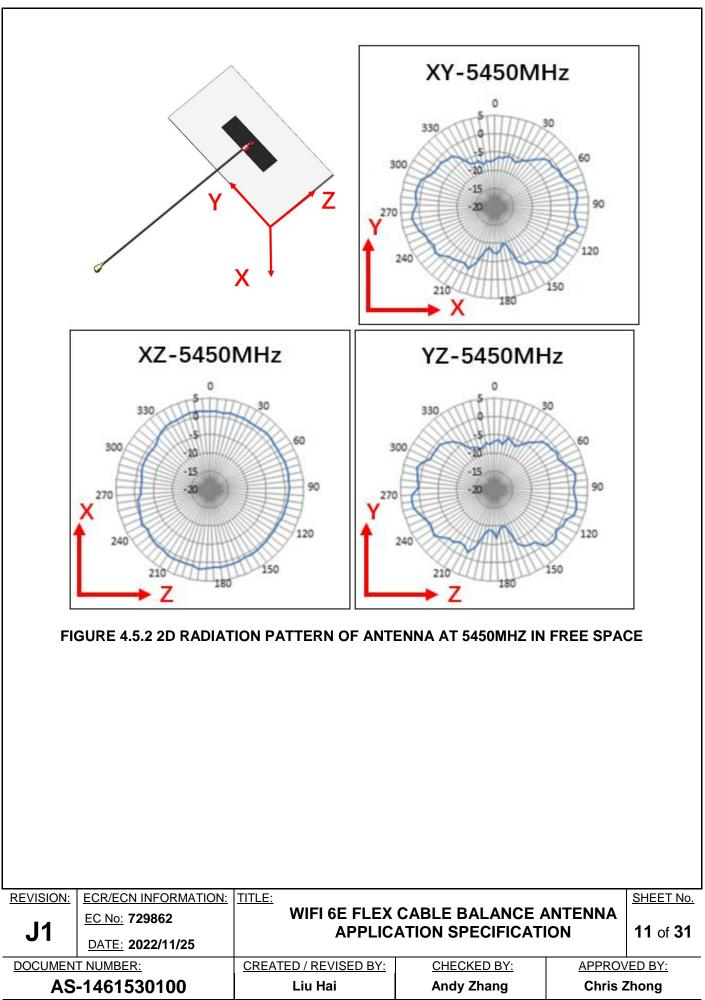


4.5 RADIATION PATTERN

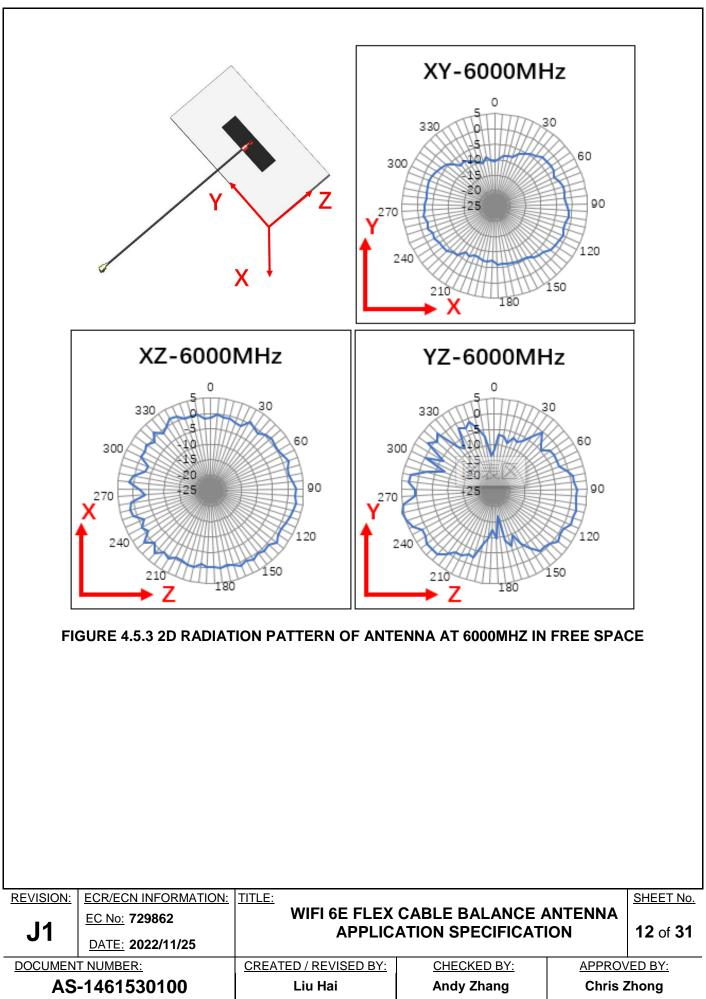
All measurements in this document are done with a cable length of 100mm.



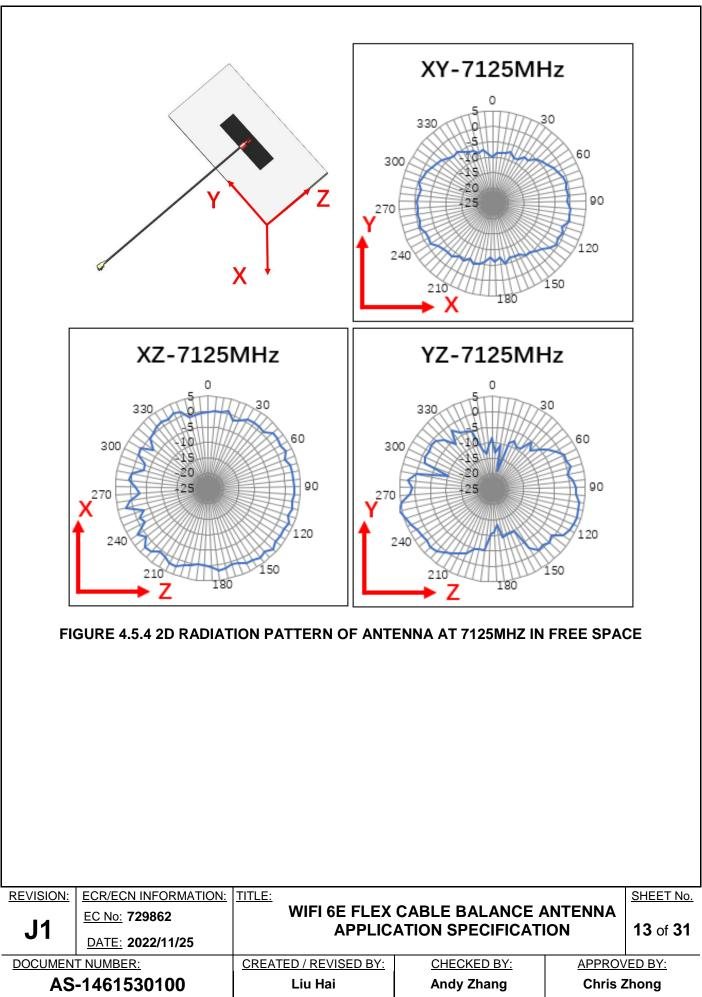




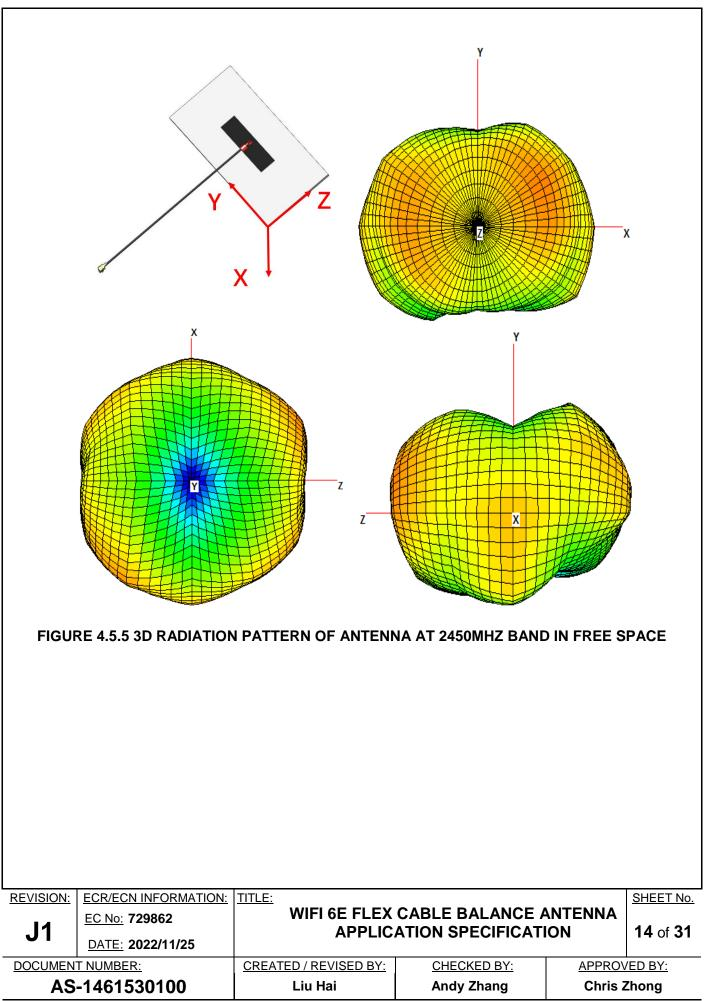




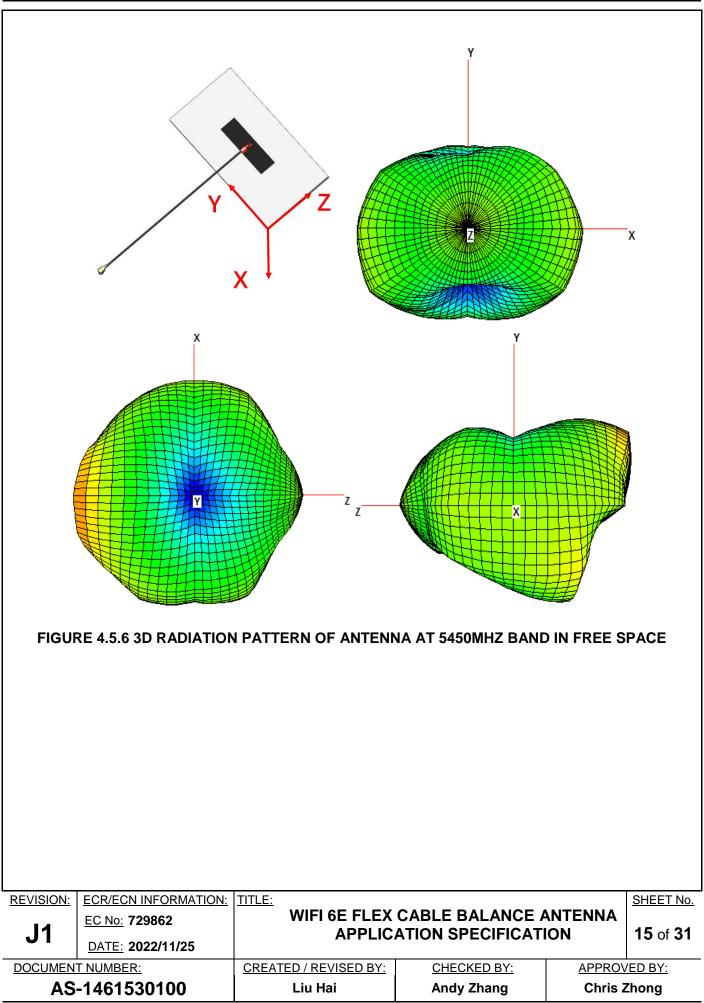




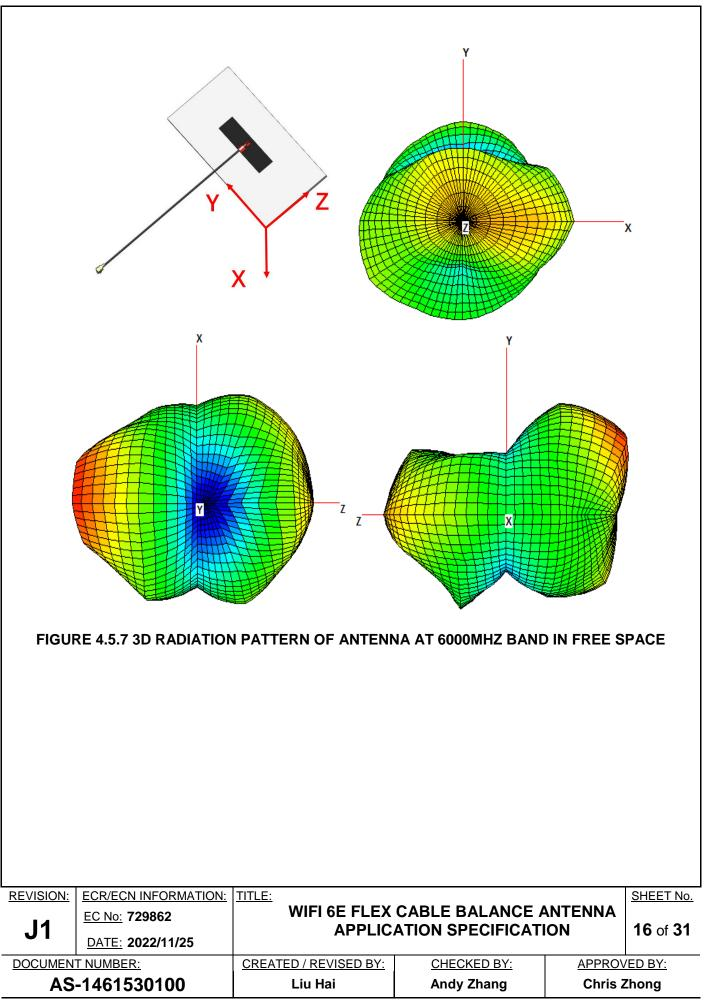




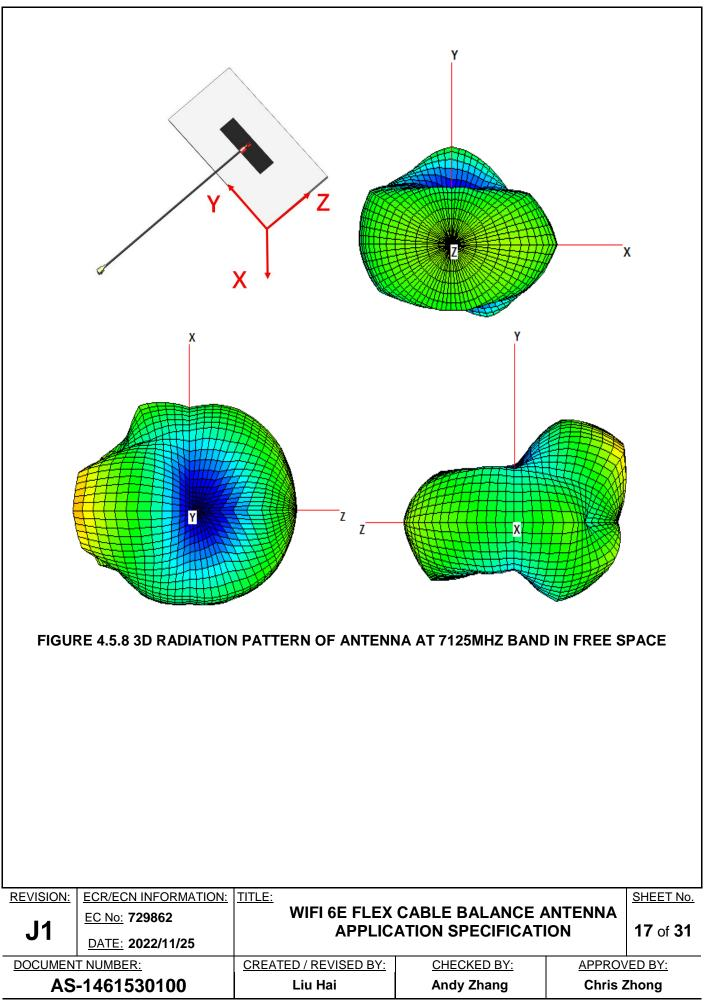















5.0 ASSEMBLY GUIDELINE

The flex antenna comes with an adhesive 3m9077 for assemble onto the plastic wall of the system. The surface should be smooth with Ra<1.6um and need to clean the surface before sticking this product. The antenna cannot be placed on a metallic surface.

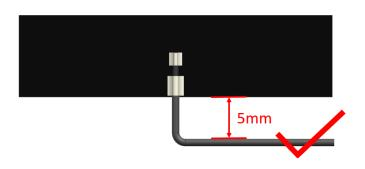
5.1 HOW TO TEAR FLEX RELEASE PAPER





5.2 CABLE BENDING

During the assembly of the antenna in a device, the cable needs to be positioned away from the antenna flex to achieve best performance. The cable must be away from the Flex edge at least 5mm as shown in figure 5.2.1. If the cable bends into the antenna flex, the antenna performance will be degraded.






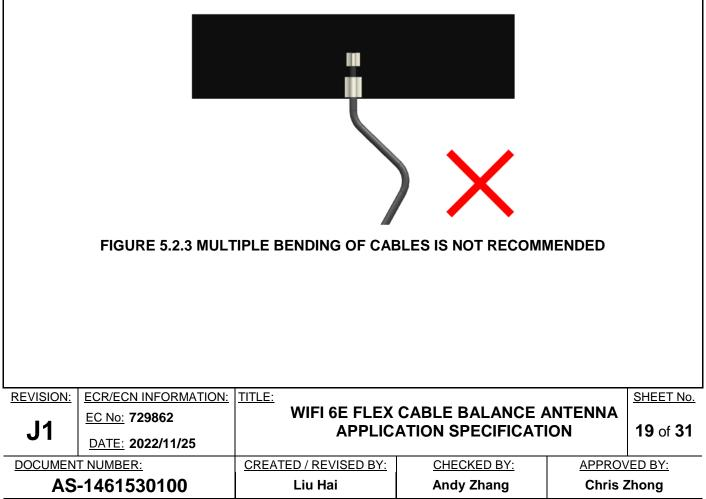


FIGURE 5.2.2 UNRECOMMENDED CABLE BENDING RANGE

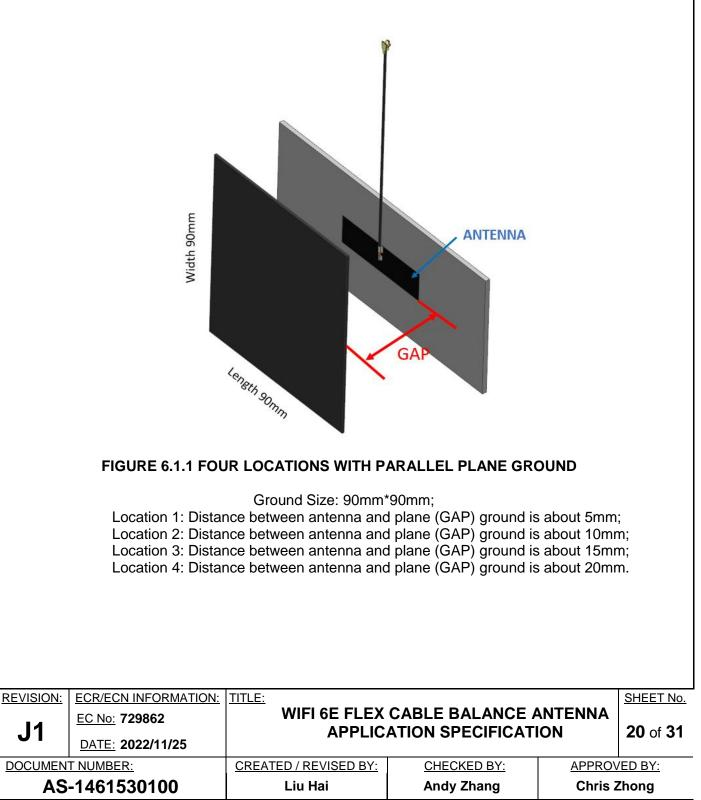




6.0 RF PERFORMANCE AS A FUNCTION OF IMPLEMENTATION

6.1 ANTENNA RF PERFORMANCE AS A FUNCTION OF DIFFERENT LOCATIONS WITH PARALLEL PLANE GROUND

Four locations with parallel plane ground have been evaluated and these locations are shown in figure 6.1.1. The plane ground size is 90mm*90mm and we move the plane ground to four locations for each test. The antenna performance is better with larger distance between antenna and parallel plane ground. The minimum distance between antenna and plane ground is recommended to be 15mm to achieve acceptable RF performance.





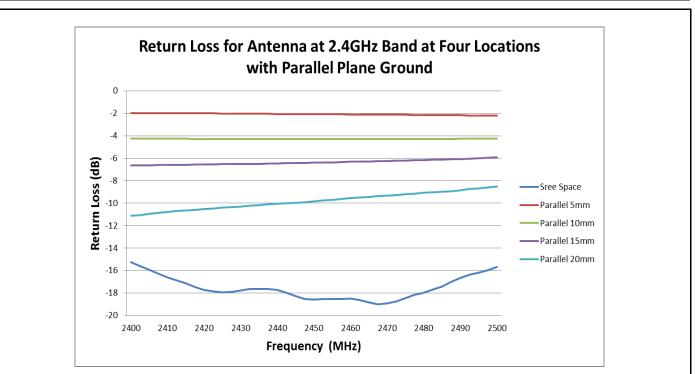


FIGURE 6.1.2 RETURN LOSS OF ANTENNA AT 2.4GHZ BAND AT FOUR LOCATIONS WITH PARALLEL PLANE GROUND

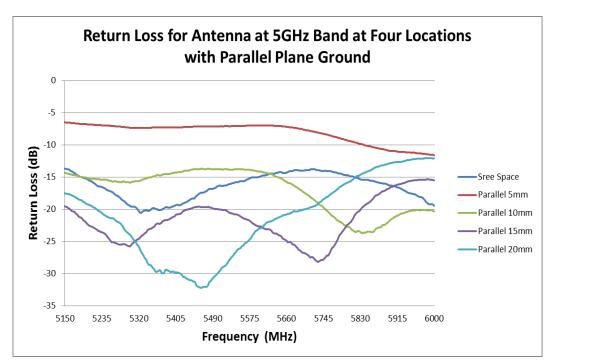


FIGURE 6.1.3 RERURN LOSS OF ANTENNA AT 5GHZ BAND AT FOUR LOCATIONS WITH PARALLEL PLANE GROUND

REVISION:	ECR/ECN INFORMATION:				SHEET No.
J1	<u>EC No:</u> 729862	WIFI 6E FLEX	WIFI 6E FLEX CABLE BALANCE ANTENNA APPLICATION SPECIFICATION		
JI	DATE: 2022/11/25		ATION SPECIFICATI		21 of 31
DOCUMENT NUMBER:		CREATED / REVISED BY:	CREATED / REVISED BY: CHECKED BY: APPROVE		/ED BY:
AS-1461530100		Liu Hai Andy Zhang Chris		Chris Z	Zhong



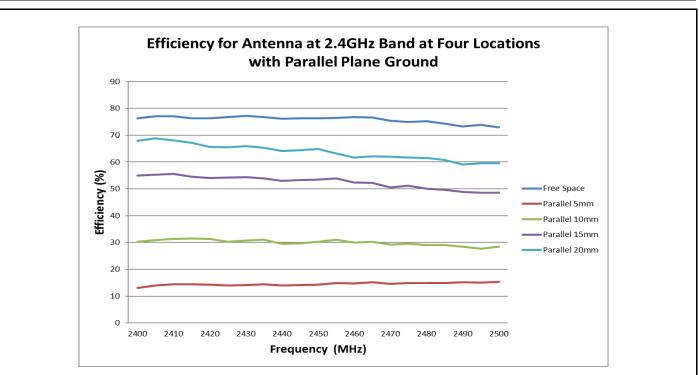


FIGURE 6.1.4 EFFICIENCY OF ANTENNA AT 2.4GHZ BAND AT FOUR LOCATIONS WITH PARALLEL PLANE GROUND

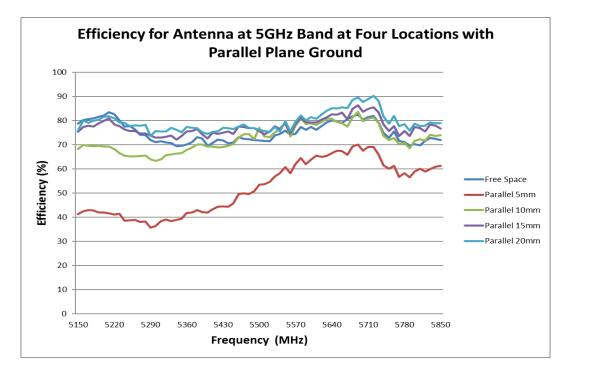


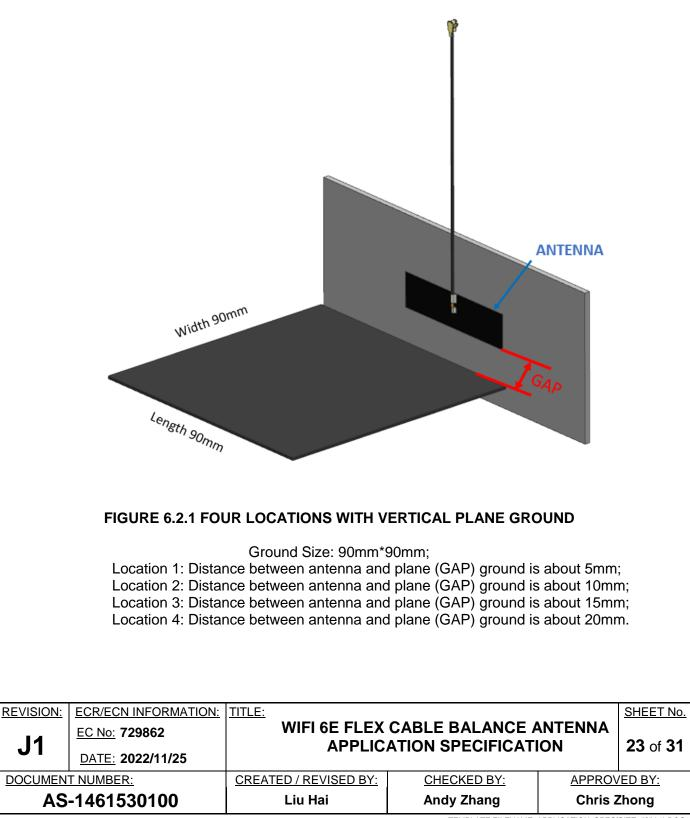
FIGURE 6.1.5 EFFICIENCY OF ANTENNA AT 5GHZ BAND AT FOUR LOCATIONS WITH PARALLEL PLANE GROUND

REVISION:	ECR/ECN INFORMATION:				SHEET No.	
J1	<u>EC No:</u> 729862	-				
	<u>DATE:</u> 2022/11/25		APPLICATION SPECIFICATION			
DOCUMENT NUMBER:		CREATED / REVISED BY:	CHECKED BY:	APPROVED BY:		
AS-1461530100		Liu Hai	Andy Zhang	Chris Zhong		



6.2 ANTENNA RF PERFORMANCE AS A FUNCTION OF DIFFERENT LOCATIONS WITH VERTICAL PLANE GROUND

Four locations with vertical plane ground have been evaluated and these locations are shown in figure 6.2.1. The plane ground size is 90mm*90mm and we move the plane ground to four locations for each test. The antenna performance is better with larger distance between antenna and vertical plane ground. The minimum distance between antenna and plane ground is recommended to be 5mm to achieve acceptable RF performance.





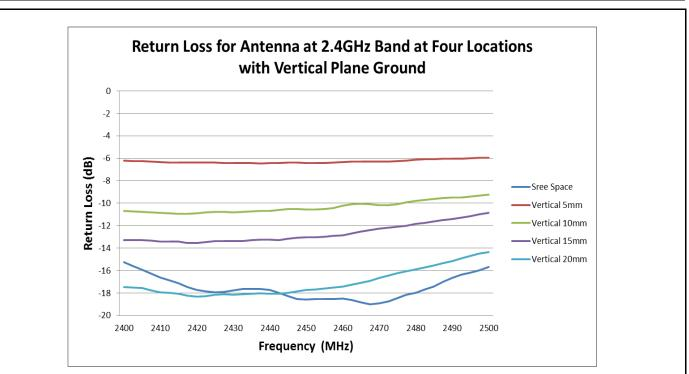


FIGURE 6.2.2 RETURN LOSS OF ANTENNA AT 2.4GHZ BAND AT FOUR LOCATIONS WITH VERTICAL PLANE GROUND

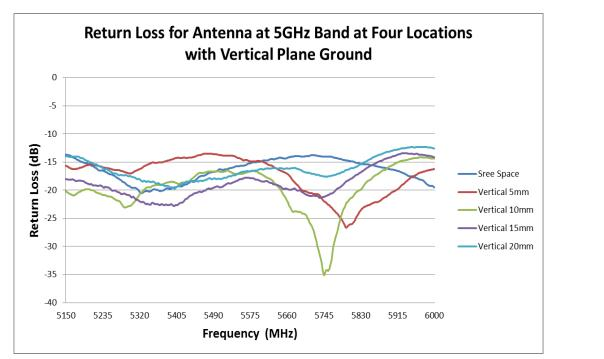


FIGURE 6.2.3 RETURN LOSS OF ANTENNA AT 5GHZ BAND AT FOUR LOCATIONS WITH VERTICAL PLANE GROUND

REVISION:	ECR/ECN INFORMATION:	TITLE:			SHEET No.	
14	<u>EC No:</u> 729862		WIFI 6E FLEX CABLE BALANCE ANTENNA		24 of 31	
J1	<u>DATE:</u> 2022/11/25	APPLIC	APPLICATION SPECIFICATION			
DOCUMENT NUMBER:		CREATED / REVISED BY:	CREATED / REVISED BY: CHECKED BY: APPROV		/ED BY:	
AS-1461530100		Liu Hai	Andy Zhang	Chris Zhong		

molex®

APPLICATION SPECIFICATION

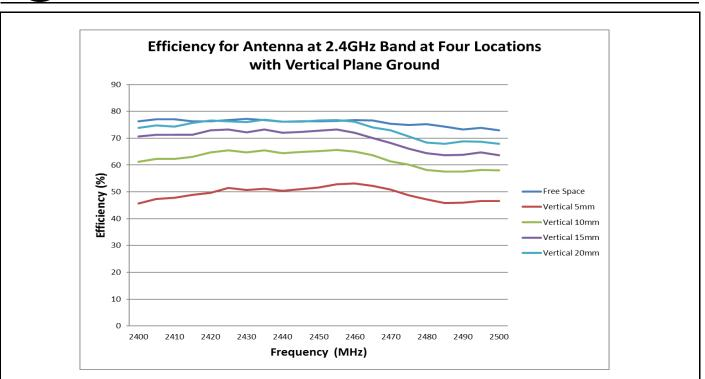
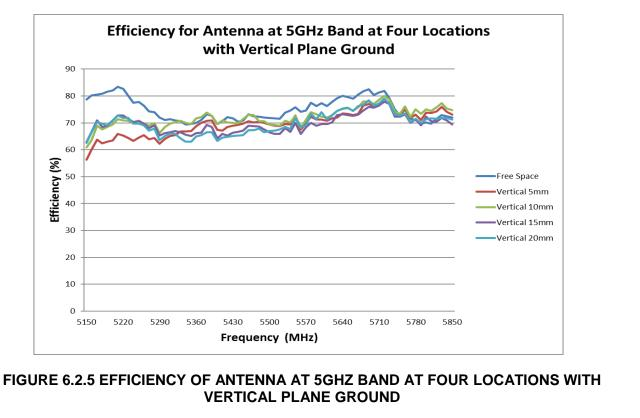


FIGURE 6.2.4 EFFICIENCY OF ANTENNA AT 2.4GHZ BAND AT FOUR LOCATIONS WITH VERTICAL PLANE GROUND

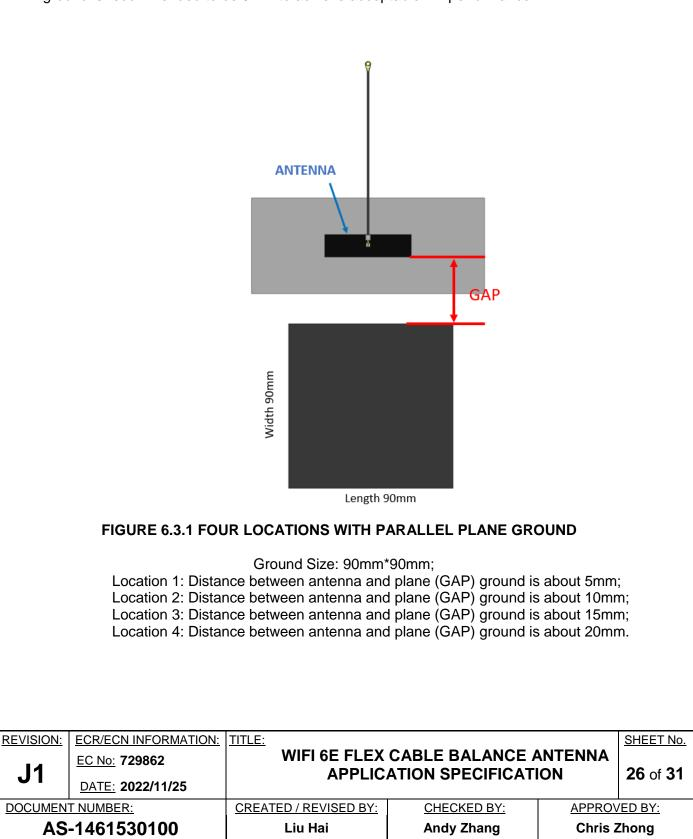


REVISION:	ECR/ECN INFORMATION:		_		SHEET No.
J1	EC No: 729862	-	WIFI 6E FLEX CABLE BALANCE ANTENNA		
	<u>DATE:</u> 2022/11/25	APPLIC	APPLICATION SPECIFICATION		
DOCUMENT NUMBER:		CREATED / REVISED BY:	CHECKED BY:	APPROVED BY:	
AS-1461530100		Liu Hai	Andy Zhang	Chris Z	Zhong



6.3 ANTENNA RF PERFORMANCE AS A FUNCTION OF DIFFERENT DISTANCES WITH PARALLEL PLANE GROUND

Four locations with the parallel plane ground have been evaluated and these locations are shown in figure 6.3.1. The plane ground size is 90mm*90mm and we move the plane ground to four locations for each test. The antenna performance is better with larger distance between the antenna and the parallel plane ground. The minimum distance between the antenna and the plane ground is recommended to be 5mm to achieve acceptable RF performance.





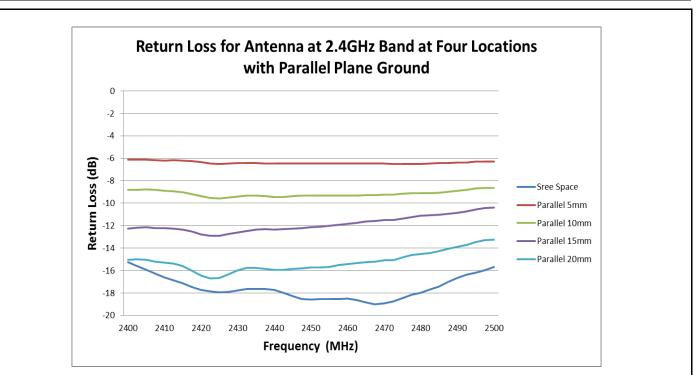


FIGURE 6.3.2 RETURN LOSS OF ANTENNA AT 2.4GHZ BAND AT FOUR LOCATIONS WITH PARALLEL PLANE GROUND

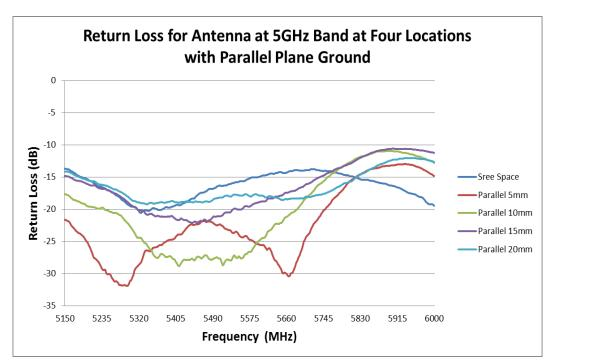


FIGURE 6.3.3 RETURN LOSS OF ANTENNA AT 5GHZ BAND AT FOUR LOCATIONS WITH PARALLEL PLANE GROUND

REVISION:	ECR/ECN INFORMATION:	TITLE:			SHEET No.		
J1	EC No: 729862	-	WIFI 6E FLEX CABLE BALANCE ANTENNA APPLICATION SPECIFICATION				
JI	<u>DATE:</u> 2022/11/25		APPLICATION SPECIFICATION				
DOCUMENT NUMBER:		CREATED / REVISED BY: CHECKED BY: APPRO		/ED BY:			
AS-1461530100		Liu Hai	Andy Zhang	Chris 2	Zhong		



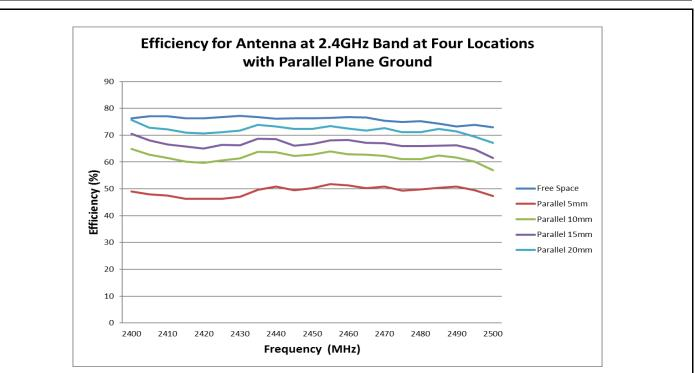


FIGURE 6.3.4 EFFICIENCY OF ANTENNA AT 2.4GHZ BAND AT FOUR LOCATIONS WITH PARALLEL PLANE GROUND

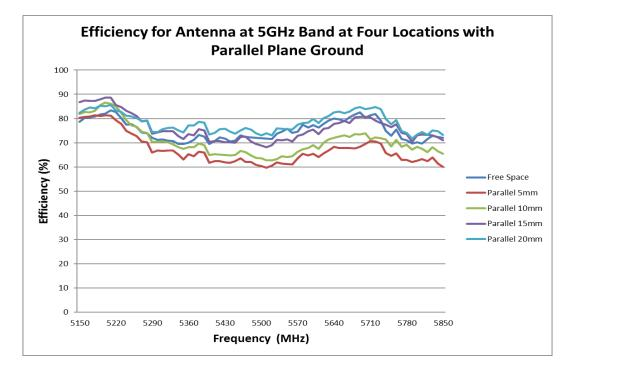


FIGURE 6.3.5 EFFICIENCY OF ANTENNA AT 5GHZ BAND AT FOUR LOCATIONS WITH PARALLEL PLANE GROUND

REVISION:	ECR/ECN INFORMATION:	TITLE:			SHEET No.
14	<u>EC No:</u> 729862	-	WIFI 6E FLEX CABLE BALANCE ANTENNA APPLICATION SPECIFICATION		
J1	<u>DATE:</u> 2022/11/25		ATION SPECIFICATI	ON	28 of 31
DOCUMENT NUMBER:		CREATED / REVISED BY:	CHECKED BY:	APPROVED BY:	
AS-1461530100		Liu Hai	Andy Zhang	Chris Zhong	



7.0 THE ANTENNA PERFORMANCE VARIATION WITH CABLE LENGTH

7.0.1 CABLE LOSS

ITEM	DESCRIPTION	TEST CONDITION	REQUIREMENT		
7.0.1.1	Frequency Range	2 GHz~7.125GHz	2GHz~3GHz	5GHz~6GHz	6-7.125GHz
7.0.1.2	Attenuation	1m cable measured by VNA5071C	≪3.5dB/m	≪5.5dB/m	≪6.5dB/m

7.0.2 CABLE LENGTH AFFECT THE ANTENNA PERFORMANCE

Balance antenna resonance is insensitive by cable length, but the cable loss will affect the total efficiency. Refer to 7.0.1

7.0.3 FOR EXAMPLE

Base on the 100mm cable performance, we can mostly compute the 300mm cable's.

	100mm cable			300mm cable	
Frequency (MHz)	Efficiency (dB)	Efficiency (%)	cable loss	Efficiency (dB)	Efficiency (%)
	Х		X-LOSS=Y	Y	
2400	-1.09	77.77	0.2m*3.5dB/m	-1.79	66.19
2420	-1.05	78.43		-1.75	66.76
2440	-1.15	76.82		-1.85	65.38
2460	-1.17	76.41		-1.87	65.03
2480	-1.19	76.00		-1.89	64.68
2500	-1.23	75.37		-1.93	64.15
5150	-1.10	77.71	0.2*5.5dB/m	-2.20	60.32
5200	-1.13	77.08		-2.23	59.83
5250	-1.13	77.11		-2.23	59.85
5300	-1.20	75.88		-2.30	58.90
5350	-1.33	73.54		-2.43	57.08
5400	-1.23	75.30		-2.33	58.45
5450	-1.16	76.50		-2.26	59.38
5500	-0.92	80.93		-2.02	62.82
5550	-0.92	80.95		-2.02	62.84
5600	-0.95	80.42		-2.05	62.42
5650	-0.97	79.94		-2.07	62.05
5700	-1.00	79.37		-2.10	61.61
5750	-1.06	78.38		-2.16	60.84
5800	-1.20	75.94		-2.30	58.95
5850	-1.11	77.51		-2.21	60.17
5900	-1.27	74.69		-2.37	57.98
5925	-1.30	74.20		-2.40	57.60
5950	-1.19	76.11		-2.29	59.08

REVISION:	ECR/ECN INFORMATION:				SHEET No.
J1	<u>EC No:</u> 729862	WIFI 6E FLEX CABLE BALANCE ANTENNA APPLICATION SPECIFICATION			29 of 31
	<u>DATE:</u> 2022/11/25				
DOCUMENT NUMBER:		CREATED / REVISED BY:	CHECKED BY:	<u>APPRO\</u>	/ED BY:
AS-1461530100		Liu Hai	Andy Zhang Chris Zho		Zhong
			TEMPI ATE EII ENAME	APPLICATION SPECI	SIZE AI(V 1) DOC



	100mm cable			300mm cable	
Frequency (MHz)	Efficiency (dB)	Efficiency (%)	cable loss	Efficiency (dB)	Efficiency (%)
	Х		X-LOSS=Y	Y	
6000	-1.00	79.43	0.2*6.5dB/m	-2.30	58.88
6100	-1.44	71.71		-2.74	53.16
6200	-1.32	73.73		-2.62	54.66
6300	-1.23	75.26		-2.53	55.79
6400	-1.14	76.91		-2.44	57.01
6500	-1.32	73.72		-2.62	54.65
6600	-1.12	77.19		-2.42	57.22
6700	-1.03	78.87		-2.33	58.46
6800	-1.05	78.50		-2.35	58.20
6900	-1.01	79.23		-2.31	58.73
7000	-1.45	71.60		-2.75	53.07
7100	-1.20	75.84		-2.50	56.22
7125	-1.11	77.44		-2.41	57.41

The data is just for your reference, all accurate performance should be according to the test results in the OTA chamber

8.0 OTHER MOLEX ANTENNA PRODUCT

Please refer to the Antenna products in Molex home page to view all the Molex Antenna products. <u>https://www.molex.com</u> Molex, LLC 2222 Wellington Court Lisle, IL 60532

USA

REVISION:	ECR/ECN INFORMATION:	TITLE:			SHEET No.		
J1	<u>EC No:</u> 729862	WIFI 6E FLEX CABLE BALANCE ANTE APPLICATION SPECIFICATION			30 of 31		
JI	DATE: 2022/11/25		AFFLICATION SPECIFICATION				
DOCUMENT NUMBER:		CREATED / REVISED BY:	CHECKED BY:	APPROV	/ED BY:		
AS-1461530100		Liu Hai	Liu Hai Andy Zhang Chris		Zhong		



9.0 CHANGE HISTORY

CHANGE HISTORY				
REV	DATA	DESCRIPTION		
н	2020/06/18	Update 2D Figure and add 6-7.125GHz band		
H1	2020/08/26	Change 2D 2450MHz 5450MHz pattern		
J	2021/08/12	Change 2D of 6000MHz 7125MHz pattern		
J1	2022/11/14	Added section : Other Molex Antenna Product		

REVISION:	ECR/ECN INFORMATION:	TITLE:			SHEET No.			
J1	<u>EC No:</u> 729862	WIFI 6E FLEX CABLE BALANCE ANTENNA APPLICATION SPECIFICATION			31 of 31			
51	<u>DATE:</u> 2022/11/25		AT LICATION ST LOT ICATION					
DOCUMENT NUMBER:		CREATED / REVISED BY:	CHECKED BY:	<u>APPROV</u>	/ED BY:			
AS-1461530100		Liu Hai	Andy Zhang Chris Zho		Zhong			
	TEMPLATE EILENAME, APPLICATION SPECIFIZE AVAILAD							