



Appendix IV **EUT Internal Photographs**

Photo 8 Internal of EUT



Photo 9 Appearance of PCB








Photo 10 Appearance of PCB





Photo 11 Appearance of PCB



2.4G Antenna



Report No.: TB-FCC160833
Page: 9 of 11

Photo 12 Appearance of PCB

