

Issued Date : Nov. 16, 2022

Appendix D. Photographs of EUT and Setup

<Photographs of EUT>

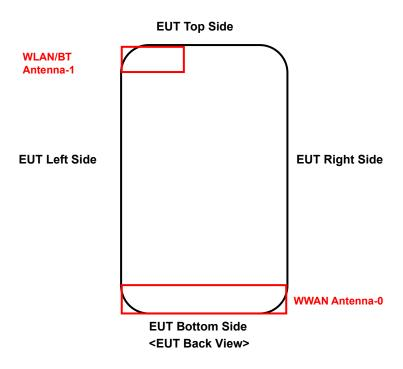


Report Format Version 5.0.0

Report No.: PSU-NQN2211080313SA01



<Antenna Location>



The separation distance for antenna to edge:

Antenna	Overall diagonal(mm)	Display diagonal(mm)	To Left Side (mm)	To Right Side (mm)	To Top Side (mm)	To Bottom Side (mm)
WWAN	168	165	0	0	145	0
WLAN/BT			45	0	0	147

Antenna	Supported bands		
WWAN Antenna	GSM850/1900, WCDMA II/IV/V, LTE 2/4/5/7/12/13/17/66		
WLAN/BT Antenna	WLAN2.4G, Bluetooth		


Report Format Version 5.0.0 Issued Date : Nov. 16, 2022


Report No.: PSU-NQN2211080313SA01



Certificate #6613.01


<Photographs of SAR Setup>





Report Format Version 5.0.0 Report No. : PSU-NQN2211080313SA01 Issued Date : Nov. 16, 2022

Certificate #6613.01



Left Side of EUT with 1.0 cm Gap



Right Side of EUT with 1.0 cm Gap



Top Side of EUT with 1.0 cm Gap



Bottom Side of EUT with 1.0 cm Gap

Issued Date : Nov. 16, 2022



Report Format Version 5.0.0

Report No.: PSU-NQN2211080313SA01