

Report No.: ZR/2020/9003711

Appendix D

Photographs

- 1. SAR measurement System
- 2. Photographs of Tissue Simulate Liquid
- 3. Photographs of EUT test position
- 4. EUT Constructional Details





Report No.: ZR/2020/9003711

1. SAR measurement System







SGS-CSTC Standards Technical Services Co., Ltd. **Shenzhen Branch**

Report No.: ZR/2020/9003711

2. Photographs of Tissue Simulate Liquid

Photo 1: Tissue Simulant Liquid for Head 750 Photo 2: Tissue Simulant Liquid for Head 835 15cm Photo 3: Tissue Simulant Liquid for Head 1750 Photo 4: Tissue Simulant Liquid for Head 1900 Photo 5: Tissue Simulant Liquid for Head 2450 Photo 6: Tissue Simulant Liquid for Head 2600



SGS-CSTC Standards Technical Services Co., Ltd. Shenzhen Branch

Report No.: ZR/2020/9003711

Photo 8: Left tilted 15 degree

3. Photographs of EUT test position




Photo 9: Right touch cheek



Photo 10: Right tilted 15 degree




Photo 11: Front side 10mm




Photo 12: Back side 10mm








SGS-CSTC Standards Technical Services Co., Ltd. Shenzhen Branch

Report No.: ZR/2020/9003711





SGS-CSTC Standards Technical Services Co., Ltd. Shenzhen Branch

Report No.: ZR/2020/9003711

4. EUT Constructional Details

