TEST SETUP PHOTOGRAPHS 1.

1.1. Photo of Radiated Emissions Measurement (X Position)




Fig.1




Fig.2

1.2. Photo of Line Conducted Emissions Measurement




Fig.3