


# **Photographs of the Test Configuration**

**Conducted Emission Test (POE mode)** 






Report No.: FR1N2202 Page: : 1 of 8



## **Conducted Emission Test (Adapter mode)**





Report No.: FR1N2202 Page: : 2 of 8



Radiated Emission Below 1GHz Test (Adapter mode)






Report No.: FR1N2202 Page: : 3 of 8



## Radiated Emission Below 1GHz Test (Adapter mode)



Report No.: FR1N2202 Page: : 4 of 8



Radiated Emission Below 1GHz Test (POE mode)






Report No.: FR1N2202 Page: : 5 of 8




## Radiated Emission Below 1GHz Test (POE mode)




Report No.: FR1N2202 Page: : 6 of 8



Radiated Emission Above 1GHz Test (POE mode)






Report No.: FR1N2202 Page: : 7 of 8



## Radiated Emission Above 1GHz Test (POE mode)





Report No.: FR1N2202 Page: : 8 of 8