

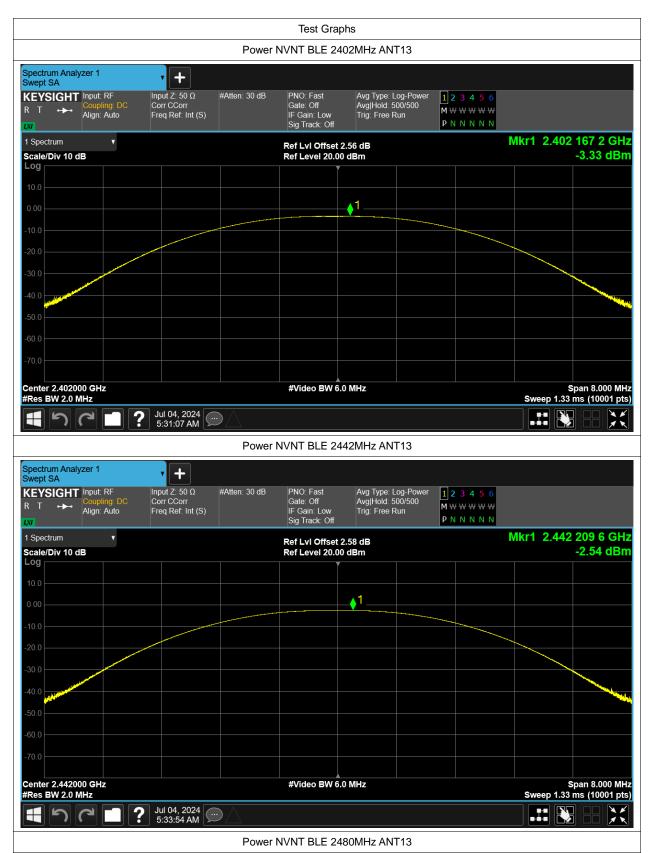


#### **Test Data**

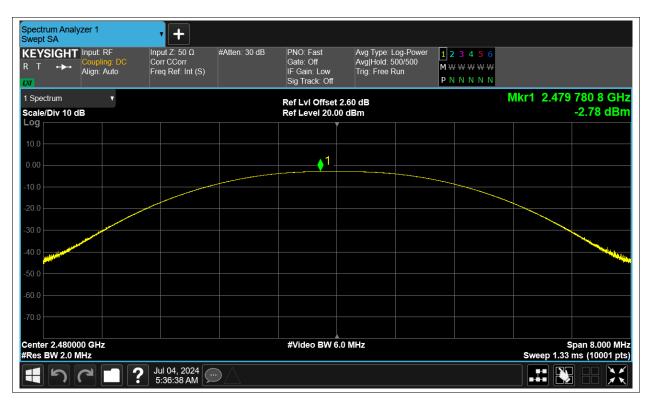
# **Maximum Conducted Output Power**

Condition	Mode	Frequency (MHz)	Antenna	Conducted Power (dBm)	Limit (dBm)	Verdict
NVNT	BLE	2402	ANT13	-3.33	30	Pass
NVNT	BLE	2442	ANT13	-2.542	30	Pass
NVNT	BLE	2480	ANT13	-2.783	30	Pass













#### -6dB Bandwidth

Condition	Mode	Frequency (MHz)	Antenna	-6 dB Bandwidth (MHz)	limit	Verdic
NVNT	BLE	2402	ANT13	0.686	0.5	Pass
NVNT	BLE	2442	ANT13	0.688	0.5	Pass
NVNT	BLE	2480	ANT13	0.687	0.5	Pass













# **Occupied Channel Bandwidth**

Condition	Mode	Frequency (MHz)	Antenna	99% OBW (MHz)
NVNT	BLE	2402	ANT13	1.043
NVNT	BLE	2442	ANT13	1.043
NVNT	BLE	2480	ANT13	1.043













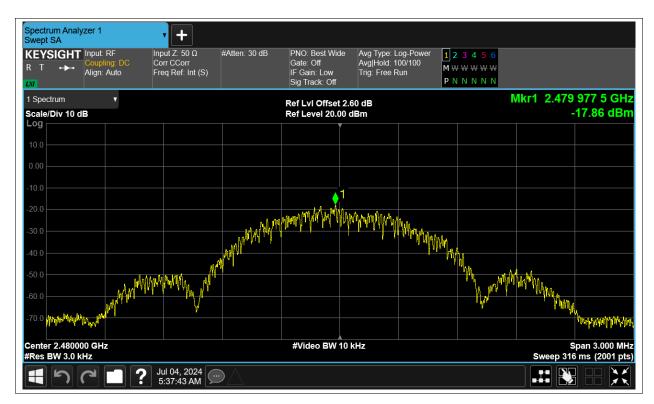
# **Maximum Power Spectral Density Level**

Condition	Mode	Frequency (MHz)	Antenna	Max PSD (dBm)	Limit (dBm)	Verdict
NVNT	BLE	2402	ANT13	-18.316	8	Pass
NVNT	BLE	2442	ANT13	-17.572	8	Pass
NVNT	BLE	2480	ANT13	-17.865	8	Pass









Tel: +86-755-23118282, Fax: +86-755-23116366

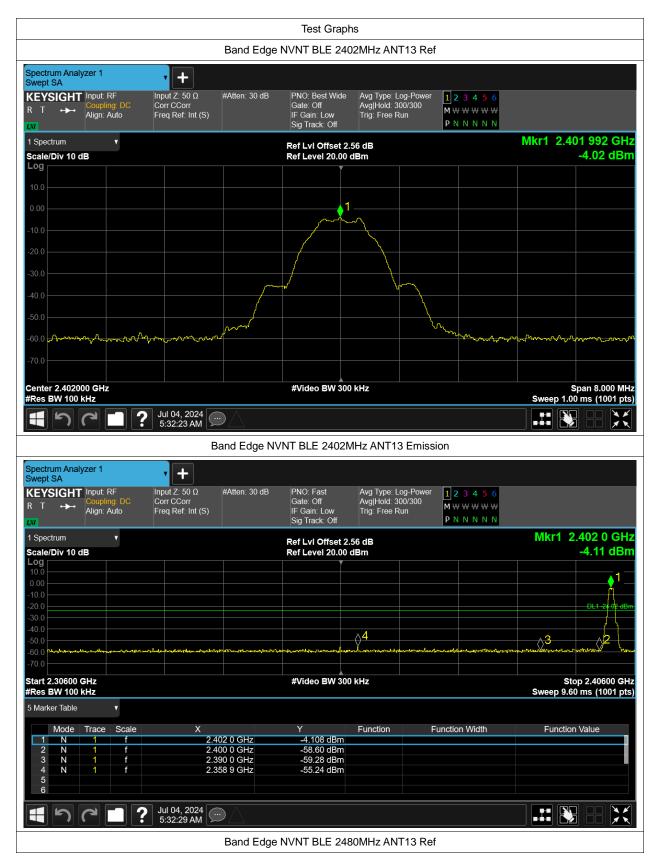




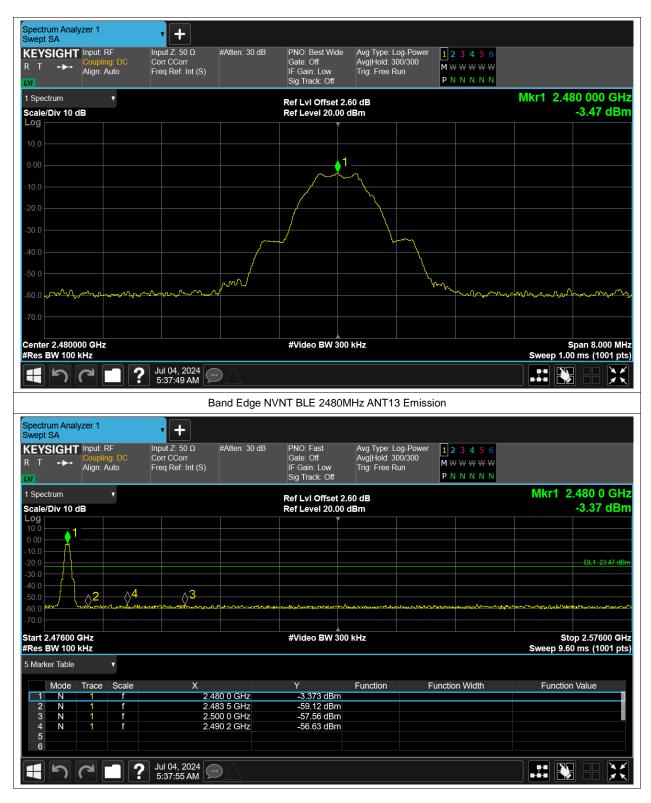
#### **Band Edge**

Condition	Mode	Frequency (MHz)	Antenna	Max Value (dBc)	Limit (dBc)	Verdict
NVNT	BLE	2402	ANT13	-51.22	-20	Pass
NVNT	BLE	2480	ANT13	-53.16	-20	Pass













# **Conducted RF Spurious Emission**

Condition	Mode	Frequency (MHz)	Antenna	Max Value (dBc)	Limit (dBc)	Verdict
NVNT	BLE	2402	ANT13	-46.03	-20	Pass
NVNT	BLE	2442	ANT13	-46.59	-20	Pass
NVNT	BLE	2480	ANT13	-46.22	-20	Pass











